2017-19 Legislatively Adopted Budget

Oregon Parks and Recreation Department



BUDGET NARRATIVE

OREGON PARKS AND RECREATION DEPARTMENT TABLE OF CONTENTS 2017-19 LEGISLATIVELY ADOPTED BUDGET

- 1. Introductory Information
 - a. Table of Contents
 - b. Certification
- 2. Legislative Action
 - a. 2014-2016 Budget Report and Measure Summaries
- 3. Agency Summary
- 4. Revenues
- 5. Program Units and Policy Packages
 - a. Direct Services
 - b. Park Development
 - c. Community Support and Grants
 - d. Central Services
 - e. Director's Office
- 6. Facilities Maintenance
- 7. Special Reports
 - a. Agency Response to Audits
 - b. Affirmative Action
 - c. Performance Measures

4 D	Governor's	X Legislatively Adopted
Agency Request	Governor s	<u>A Degistatively Adopted</u>

CERTIFICATION

I hereby certify that the accompanying summary and detailed statements are true and correct to the best of my knowledge and belief and that the arithmetic accuracy of all numerical information has been verified.

Oregon Parks and Recreation	Department	725 Summer St NE, Suite C Salem OR 97301							
AGENCY NAME		AGENCY ADDRESS							
al Mah	1	Chair, Oregon Parks and Recreation C	Commission						
SIGNATURE CAL MUKUMOTO	1	TITLE							
Notice: Requests of those age	encies headed by a board or comm The requests of other agencies mu	nission must be approved by those bodies of off ast be approved and signed by the agency director	icial action and signed by the board or or administrator.						
Notice: Requests of those age	encies headed by a board or comm The requests of other agencies mu Governor's	nission must be approved by those bodies of off ast be approved and signed by the agency directory directory. X Legislatively Adopted	icial action and signed by the board or or administrator. Budget Page <u>ii</u>						
Notice: Requests of those age or commission chairperson.	The requests of other agencies mu	ist be approved and signed by the agency director	er or administrator.						
Notice: Requests of those age or commission chairperson.	The requests of other agencies mu	ist be approved and signed by the agency director	er or administrator.						

HB 5028 A BUDGET REPORT and MEASURE SUMMARY

Carrier: Sen. Girod

Joint Committee On Ways and Means

Action Date: 06/09/17

Action: Do pass the A-Eng bill.

Senate Vote

Yeas: 12 - DeBoer, Devlin, Frederick, Girod, Hansell, Johnson, Manning Jr, Monroe, Roblan, Steiner Hayward, Thomsen, Winters

House Vote

Yeas: 11 - Gomberg, Holvey, Huffman, McLane, Nathanson, Rayfield, Smith G, Smith Warner, Stark, Whisnant, Williamson

Prepared By: Lisa Pearson, Department of Administrative Services

Reviewed By: Matt Stayner, Legislative Fiscal Office

Parks and Recreation Department 2017-19

Budget Summary*	2015-17 Legislatively Approved Budget ⁽¹⁾		2017-19 Current Service Level		: Service 2017-19 Committee Recommendation		Committee Chi 2015-17 Leg. /	-
							\$ Change	% Change
Lottery Funds Limited	\$ 81,577,319	\$	96,672,361	\$	100,325,632	\$	18,748,313	23.0%
Lottery Funds Debt Service Limited	\$ 1,682,356	\$	3,047,609	\$	3,047,609	\$	1,365,253	81,2%
Other Funds Limited	\$ 111,939,526	\$	91,628,295	\$	96,656,838	\$	(15,282,688)	(13.7%)
Federal Funds Limited	\$ 12,874,261	\$	9,871,343	\$	16,397,848	\$	3,523,587	27.4%
Total	\$ 208,073,462	\$	201,219,608	\$	216,427,927	\$	8,354,465	4.0%
Position Summary								
Authorized Positions	847		845		866		19	
Full-time Equivalent (FTE) positions	576.26		575.20		595.17		18.91	

⁽¹⁾ Includes adjustments through December 2016

Summary of Revenue Changes

The Oregon Parks and Recreation Department (OPRD) budget has not relied on General Fund since the beginning of the 1999-2001 biennium. OPRD depends on Lottery Funds and Other Funds. Constitutional amendments in 1998 and 2010, dedicated 7.5 percent of net Lottery proceeds to the agency. Other Funds revenues come mainly from park user and other fees, transfers of recreational vehicle registration and all-terrain vehicle fuels tax revenues. The department also receives federal grants. Revenues and expenditures were updated to reflect the May 2017 state Lottery Funds revenue forecast. The budget provides ending balance reserves for salary and benefit increases, operating cash and other specific dedications totaling \$49.0 million.

Summary of Natural Resources Subcommittee Action

The mission of OPRD is to provide and protect outstanding natural, scenic, cultural, historic and recreational sites for the enjoyment and education of present and future generations. The park system includes more than 108,499 acres of land. The department receives direction from a seven-member Governor appointed Commission. The department is constitutionally guaranteed 7.5 percent of net Lottery proceeds, 12 percent of which are dedicated to funding local government park grants. The Subcommittee approved a budget of \$216,427,927 total funds and 866 positions (595.17 FTE). This includes \$101,159,797 Measure 76 Lottery Funds and \$2,213,444 non-dedicated Lottery Funds. The total funds budget is a 4.0 percent increase from the 2015-17 Legislatively Approved Budget and a 7.6 percent increase from the 2017-19 current service

^{*} Excludes Capital Construction expenditures

level. Lottery Funds are 24.2 percent higher than the 2015-17 biennium Legislatively Approved Budget and 3.7 percent higher than the 2017-19 current service level.

Director's Office

This program unit is responsible for the overall management of the agency. It is the liaison and provides support for the Oregon Parks and Recreation Commission. The unit provides policy direction for agency programs and activities and coordination with the Governor's Office, Legislature and other government agencies. The Director's Office also reviews agency programs, conducts annual internal audits and coordinates rulemaking in its efforts to improve agency performance. The Director's Office also includes the internal audit function. The Subcommittee approved a total funds budget of \$1,865,037 and four full-time equivalent positions (4.00 FTE).

Central Services Program

This program includes agency financial services, public information services, personnel and information services. The Subcommittee approved a total funds budget of \$33,046,218 and 76.85 FTE. Services include budget and fiscal resources management, staff training, information technology services and centralized business services such as fleet and purchasing management. It also includes the safety programs and the customer information call center. Debt service for the Oregon Exposition Center, which includes the Oregon State Fair, is paid from this program. The Exposition Center debt service amount for the 2017 -19 biennium is \$834,165 Measure 76 Lottery Funds. This program also pays the debt service for three projects using \$2,213,444 non-dedicated Lottery Funds. The projects include:

- Willamette Falls: \$1,392,148 for the local development of an old paper mill site on the bank of Willamette Falls in Oregon City,
- Forest Park: \$285,945 for updates to Forest Park in Portland, and
- Main Street program: \$535,351 to fund local grants.

The Subcommittee recommended Package 801, LFO Analyst Adjustments. This package adds \$1,042,567 Lottery Funds revenue to reflect the May 2016 state Lottery Funds revenue forecast. The package includes two adjustments: one for the 2015-17 biennium forecast and another for the 2017-19 biennium forecast. The 2017-19 biennium beginning balance is increased by \$350,242 to reflect the anticipated 2015-17 biennium ending fund balance resulting from the forecast. The package also adds \$1,042,567 above the 2017-19 current service level Lottery Funds revenue transfer to OPRD; this reflects the increase of revenues forecasted to accrue in the 2017-19 biennium.

Package 812, Vacant Position Elimination was approved. This package eliminates three long-term vacant positions (2.25 FTE) resulting in a reduction of \$285,709 total funds.

Park Development

This program combines the acquisitions and facility investments programs. The resulting program acquires new properties according to an Investment Strategy that provides a framework for prioritizing additions to the parks system. The Engineering Division designs and engineers projects, surveys park land and oversees construction for new parks and for maintenance and improvement of current properties. The subcommittee approved a total funds budget of \$24,483,645 and 13.00 FTE.

The Subcommittee recommended Package 107, Invest to Maintain Parks. This package provides dedicated Lottery Funds expenditure limitation for park maintenance.

Direct Services

This program manages the park system including daily park services, functions and routine maintenance. It manages land, state scenic waterways, ocean shores and natural resources. It includes engineering services for operations, parks safety and risk management and operations support. When possible, the program uses the inmate work crews through the Parks and Prisons program, which began in the 1997-99 biennium. It manages threatened and endangered species, habitats and watershed health issues on park land. This program has responsibility for park planning functions including master, strategic, long-term, land use and recreational planning for land and water-based trail systems and volunteers. The Subcommittee approved a total funds budget of \$113,969,035 and 472.32 FTE.

The Subcommittee recommended Package 101, Standard Operational Needs. This package adds \$1,215,418 total funds expenditure limitation overall. Three individual increases in limitation comprise the package: for costs that exceed the standard rate of inflation, aligning Preventive Maintenance Account revenues and expenditures and for additional use of the Park Stewardship Dedicated Account. Individual adjustments are:

- 1. \$153,861 Lottery Funds and \$161,557 Other Funds limitation for projected costs of utilities at the state parks and for seasonal fleet vehicles. Both of these expenditure items are regularly above the standard allowable inflation factors.
- 2. \$800,000 Other Funds limitation additional authority to expend preventative maintenance funds. The Preventive Maintenance Account receives a percentage of park user fees; when fee revenue increases, so do the amounts transferred to the account. The increased limitation aligns expenditures with anticipated fund revenues.
- 3. \$100,000 Other Funds limitation additional authority to expend funds from the Parks Stewardship Dedicated Account. These funds are from the leasing of park property plus a percentage of revenue from forestry management and ocean shores permits. The increase in limitation will allow for additional work on natural resource protection, forest health management and ocean shores.

Package 103, Update Camping Rates was approved. This package recognizes additional revenue resulting from an increase in most camping rates by \$2.00 per night. The change would primarily affect hookup rates and standard yurt rates. The additional revenue will be used to support

additional park staff and park maintenance work included in Policy Package 105. Additional limitation from the parks Preventive Maintenance Account of \$42,910 Other Funds limitation is included in the package to accommodate for the 3.5 percent of anticipated additional revenues transferred to the account.

The Subcommittee recommended Package 105, Invest in People Who Serve. This package adds \$3,850,712 total funds limitation and 27 positions (23.13 FTE). This package authorizes the funding for the establishment of 27 permanent positions (23.13 FTE) and additional associated services and supplies expenditures to address the increase in park use and the increase in the number of park properties over the past 10 years. The package includes 21 Park Ranger 1 positions (18.38 FTE), four Park Ranger Supervisors (3.25 FTE) and two Natural Resource Specialist 4 positions (1.50 FTE). All are full-time, permanent positions, phased-in during the biennium.

Package 801, LFO Analyst Adjustments was approved. This package provides \$1,397,635 total funds limitation to carry forward unexpended federal grant funds from the 2015-17 biennium to the 2017-19 biennium. The grant is related to the storm damage in Oregon caused in December of 2015. It was authorized by the Emergency Board in December 2016. The package includes Other Funds and Lottery Funds, although the Other Funds are federal grants received at the state level and distributed by the Oregon Office of Emergency Management. The Lottery Funds limitation provides the match for the federal grant. The package also includes limitation for an expanded number of projects approved for federal cost reimbursement.

The Subcommittee recommended Package 812, Vacant Position Elimination. This package eliminates three long-term vacant positions (0.91 FTE) and \$95,461 total funds limitation.

Community Support and Grants

This program administers five grant programs: the All-Terrain Vehicle grants, Land and Water Conservation grants, local government grants, the Recreational Vehicle County Opportunity grants and Recreational Trails grants. The program also includes the Heritage Program, which covers heritage conservation, the State Historic Preservation Office and support for the Heritage Commission. The office administers federal and state programs for historic and archeological resource planning and preservation. The office also assists with the management, development and interpretation of historic and cultural resources in the parks system. The Subcommittee approved a total funds budget of \$43,063,992 and 29.00 FTE.

The Subcommittee recommended Package 070, Revenue Shortfalls. This package reduces Other Funds limitation by \$1,045,273 to balance with estimated 2017-19 biennium All-terrain Vehicle revenues.

Package 102, Honor Grant Award Obligations was approved. This package carries over \$9,130,659 total funds limitation for authorized grants not entirely spent by the end of the 2015-17 biennium. This limitation is for one-time funding and will not be continued in the agency's base budget in subsequent biennia.

The Subcommittee recommended Package 105, Invest in People Who Serve. This package shifts funding for two permanent positions from Other Funds to Lottery Funds. One position assists in the administration of the Main Street program and the other position provides mapping, archaeological permitting, environmental compliance review and agreement development for federal, state and local governments.

Package 801, LFO Analyst Adjustments was approved. This package adds \$4,617 Lottery Funds limitation to reflect the May 2016 state Lottery Funds revenue forecast. The package includes two adjustments: one for the 2015-17 biennium forecast and another for the 2017-19 biennium forecast. The 2017-19 biennium beginning balance is increased by \$122,315 to reflect the anticipated 2015-17 biennium ending fund balance resulting from the forecast. The package also adds \$4,617 above the 2017-19 current service level Lottery Funds revenue transfer to OPRD; this reflects the increase of revenues forecasted to accrue in the 2017-19 biennium.

Summary of Performance Measure Action

See attached Legislatively Adopted 2017-19 Key Performance Measures form.

DETAIL OF JOINT COMMITTEE ON WAYS AND MEANS ACTION

Oregon Parks and Recreation Department Lisa Pearson -- 503-373-7501

Lisa Pearson 503-373-/501				OTHER F	UNDS	FEDERAL	FUNDS	TOTAL		
DESCRIPTION	GENE FUN		LOTTERY FUNDS	LIMITED	NONLIMITED	UMITED	NONLIMITED	ALL FUNDS	POS	FTE
2015-17 Legislatively Approved Budget at Dec 2016 * 2017-19 Current Service Level (CSL)*	\$	- \$ \$	83,259,675 \$ 99,719,970 \$	111,939,526 91,628,295		\$ 12,874,261 \$ \$ 9,871,343		208,073,462 201,219,608	847 845	576.26 575.20
SUBCOMMITTEE ADJUSTMENTS (from CSL)										
SCR 200 - Central Services Package 812: Vacant Position Elimination Personal Services	\$	- \$	(139,368) \$	(146,341)	\$ -	\$ - :	\$ - \$	(285,709)	(3)	(2.25)
SCR 300 - Park Development Package 107: invest to Maintain Parks Services and Supplies	\$	- \$	992,811 \$	- :	\$ -	\$ - :	\$ - \$	992,811		
SCR 400 -Direct Services Package 101: Standard Operational Needs Services and Supplies	\$	- \$	153,861 \$	1,061,557	\$ -	\$!	\$ - \$	1,215,418		
Package 103: Update Camping Rates Services and Supplies	\$	- \$	- \$	42,910	\$ -	\$ - !	\$ - \$	42,910		
Package 105: Invest in People Who Serve Personal Services Services and Supplies	\$ \$	- \$ - \$	1,521,244 \$ 356,707 \$	1,598,213 374,548		\$ - :		3,119,457 731,255	27	23.13
Package 801: LFO Analyst Adjustments Services and Supplies	\$	- \$	349,409 \$	1,048,226	s -	\$ -:	\$ - \$	1,397,635		
Package 812: Vacant Position Elimination Personal Services	\$	- \$	(46,565) \$	(48,896)	\$ -	\$	\$ - \$	(95,461)	(3)	(0.91)
SCR 500 -Community Support and Grants Package 070; Revenue Shortfails Services and Supplies	\$	- \$	- \$	(1,045,273)	\$ -	\$	\$ - \$	(1,045,273)		
Package 102: Honor Grant Award Obligations	_				\$ -	\$ 3,013,727	\$ - \$	3,013,727		
Special Payment (Dist. to Cities)	\$	- \$ - \$	- \$ - \$	- 104,154	•			3,532,767		
Special Payment (Dist. to Counties)	\$ \$	- ş - \$	- ş - \$	2,500,000				2,500,000		
Special Payment (Dist. to Other Governmental Units) Special Payment (Dist. to Non-Governmental Units)	\$	- \$	- \$		•		•	84,165		
Package 105: Invest in People Who Serve Personal Services	\$	- \$	460,555 \$	(460,555)	\$ -	\$ -	\$ - \$	-	0	0.00
Package 801: LFO Analyst Adjustments		- \$	1,646 \$	<u>-</u>	\$ -	\$ -	\$ - \$	1,646		
Special Payment (Dist. to Cities)	\$ \$	- \$ - \$	1,911 \$	-				1,911		
Special Payment (Dist. to Counties) Special Payment (Dist. to Other Governmental Units)	\$	- \$	1,060 \$	-	•			1,060		
TOTAL ADJUSTMENTS	\$	- \$	3,653,271 \$	5,028,543				15,208,319	21	19.97
SUBCOMMITTEE RECOMMENDATION *	\$	- \$	103,373,241 \$	96,656,838	\$ -	\$ 16,397,848	\$ - \$	216,427,927	866	595.17
% Change from 2015-17 Leg Approved Budget % Change from 2017-19 Current Service Level		0.0% 0.0%	24.2% 3.7%	-13.7% 5.5%	0.0% 0.0%	27.4% 66.1%	0.0% 0.0%	4.0% 7.6%	2.2% 2.5%	3.3% 3.5%
*Excludes Capital Construction Expenditures										

Legislatively Approved 2017 - 2019 Key Performance Measures

Published: 6/6/2017 9:41:18 AM

Agency: Parks and Recreation Department

Mission Statement:

To provide and protect outstanding natural, scenic, cultural, historic and recreational sites for the enjoyment and education of present and future generations.

Legislatively Approved KPMs	Metrics	Agency Request	Last Reported Result	Target 2018	Target 2019
PARK VISITATION - Visitors per acre of Oregon Parks and Recreation Department property.	•	Approved	513	500	510
2. HERITAGE PROGRAM BENEFITS - Number of properties, sites, or districts that benefit from an OPRD-managed heritage program.		Approved	2,039	2,087	2,087
Grant Programs - Percent of Oregon communities that benefit from an OPRD-managed grant program.		Approved	45	50	50
4. PROPERTY ACQUISITION - Recreation lands index: Park lands and waters acquired by OPRD as a percentage of total goal. (Linked to Oregon Benchmark #91)		Approved	78%	75%	75%
5. FACILITIES BACKLOG - Percent reduction in facilities backlog since 1999.		Approved	81%	85%	86%
6. CUSTOMER SATISFACTION - Percent of customers rating their satisfaction with the agency's customer service as "good" or "excellent": overall customer service, timeliness, accuracy, helpfulness, expertise and availability of information.	Accuracy	Approved	97%	95%	95%
	Availability of Information		94%	95%	95%
and the control of th	Overall	***	97%	95%	95%
and the second of the second o	Helpfulness		98%	95%	95%
	Timeliness		96%	95%	95%
	Expertise		97%	95%	95%
7. COMMISSION BEST PRACTICES - Percent of total best practices met by the State Parks and Recreation Commission.	y	Approved	100%	100%	100%

LFO Recommendation:

The Legislative Fiscal Office recommends adoption of the Key Performance Measures and targets as presented.

SubCommittee Action:

The Natural Resources Subcommittee approved the adoption of the Key Performance Measures and targets as recommended by LFO

HB 5006 A BUDGET REPORT and MEASURE SUMMARY

Carrier: Sen. Devlin

Joint Committee On Ways and Means

Action Date: 07/03/17

Action: Do pass the A-Eng bill.

Senate Vote

Yeas: 11 - DeBoer, Devlin, Frederick, Girod, Hansell, Johnson, Manning Jr, Monroe, Roblan, Steiner Hayward, Winters

Nays: 1 - Thomsen

House Vote

Yeas: 7 - Gomberg, Holvey, Huffman, Nathanson, Rayfield, Smith Warner, Williamson

Nays: 1 - McLane

Exc: 3 - Smith G, Stark, Whisnant

Prepared By: Laurie Byerly and Gregory Jolivette, Legislative Fiscal Office

Reviewed By: Paul Siebert, Legislative Fiscal Office

Emergency Board 2017-19

Various Agencies 2015-17

Budget Summary*	2015-17 Legislatively Approved Budget		.7-19 Committee	Con	Committee Change	
Emergency Board						
General Fund - General Purpose	-	\$	50,000,000	\$	50,000,000	
General Fund - Special Purpose Appropriations						
State Agencies for state employee compensation	-	\$	100,000,000	\$	100,000,000	
State Agencies for non-state worker compensation	-	\$	10,000,000	\$	10,000,000	
Reduction to SB 505 special purpose appropriation	-	\$	(600,000)	\$	(600,000)	
ADMINISTRATION PROGRAM AREA						
Department of Administrative Services						
General Fund	-	\$	9,091,000	\$	9,091,000	
General Fund Debt Service	-	\$	(4,962,907)	\$	(4,962,907)	
Lottery Funds	-	\$	180,000	\$	180,000	
Lottery Funds Debt Service	-	\$	(2,317,505)	\$	(2,317,505)	
Other Funds	-	\$	23,939,750	\$	23,939,750	
Other Funds Debt Service	-	\$	1,080,828	\$	1,080,828	
Advocacy Commissions Office						
General Fund	-	\$	10,471	\$	10,471	
Employment Relations Board						
General Fund	-	\$	(29,574)	\$	(29,574)	
Other Funds	-	. \$	(16,497)	\$	(16,497)	
Oregon Government Ethics Commission						
Other Funds	-	\$	(28,614)	\$	(28,614)	
Office of the Governor					4	
General Fund	-	\$	(525,236)	\$	(525,236)	
Lottery Funds	-	\$	(138,447)	\$	(138,447)	
Other Funds	-	\$	(110,630)	\$	(110,630)	
Oregon Liquor Control Commission		_				
Other Funds	-	\$	(1,458,427)	\$	(1,458,427)	

Budget Summary*	2015-17 Legislatively 2017-19 Committee Approved Budget Recommendation				mittee Change	
Public Employees Retirement System, Other Funds	-	\$	(2,508,616)	\$	(2,508,616)	
Racing Commission Other Funds	-	\$	(89,929)	\$	(89,929)	
Department of Revenue General Fund General Fund Debt Service Other Funds	-	\$ \$ \$	(5,581,902) (6,870,670) 7,676,661	\$ \$ \$	(5,581,902) (6,870,670) 7,676,661	
Secretary of State General Fund Other Funds	-	\$	(346,704) (1,030,747)	\$ \$	(346,704) (1,030,747)	
Federal Funds State Library General Fund	-	\$	(472,720) 128,123	\$	(472,720) 128,123	
Other Funds Federal Funds	-	\$ \$ \$	(137,871) (1,625)	\$ \$ \$	(137,871) (1,625)	
State Treasurer General Fund Other Funds	-	\$ \$	1,013,497 (1,557,357)	\$ \$	1,013,497 (1,557,357)	
CONSUMER AND BUSINESS SERVICES PROGRAM AREA						
State Board of Accountancy Other Funds	-	\$	(56,046)	\$	(56,046)	
<u>Chiropractic Examiners Board</u> Other Funds	-	\$	(51,085)	\$	(51,085)	

Budget Summary*	2015-17 Legislatively 2017-19 Committee Approved Budget Recommendation				mittee Change
Consumer and Business Services Other Funds Federal Funds	- -	\$ \$	(5,252,286) (475,260)	\$ \$	(5,252,286) (475,260)
Construction Contractors Board Other Funds	-	\$	(461,875)	\$	(461,875)
Board of Dentistry Other Funds	-	\$	(38,848)	\$	(38,848)
<u>Health Related Licensing Boards</u> Other Funds	-	\$	(83,199)	\$	(83,199)
Bureau of Labor and Industries General Fund Other Funds	- -	\$ \$ \$	(127,909) (278,736) (960)	\$ \$ \$	(127,909) (278,736) (960)
Federal Funds <u>Licensed Professional Counselors and Therapists. Board of</u> Other Funds	_	\$	(24,871)	\$	(24,871)
<u>Licensed Social Workers, Board of</u> Other Funds	-	\$	(25,841)	\$	(25,841)
Medical Board Other Funds	-	\$	(345,981)	\$	(345,981)
Board of Nursing Other Funds	-	\$	(450,604)	\$	(450,604)
Board of Pharmacy Other Funds	-	\$	(261,147)	\$	(261,147)

Budget Summary*			2017-19 Committee Recommendation		nmittee Change
Psychologist Examiners Board Other Funds	-	\$	(26,589)	\$	(26,589)
Public Utility Commission	,				
Other Funds	_	\$	(1,156,876)	\$	(1,156,876)
Federal Funds	-	\$	(6,858)	\$	(6,858)
Real Estate Agency					
Other Funds	-	\$	(276,826)	\$	(276,826)
Tax Practitioners Board					
Other Funds	-	\$	(18,835)	\$	(18,835)
ECONOMIC AND COMMUNITY DEVELOPMENT PROGRAM	AREA				
Oregon Business Development Department					
General Fund	4	\$	3,628,465	\$	3,628,465
General Fund Debt Service	-	\$	(1,481,045)	\$	(1,481,045)
Lottery Funds	-	\$	(247,934)	\$	(247,934)
Lottery Funds Debt Service	-	\$	(1,410,613)	\$	(1,410,613)
Other Funds	-	\$	151,174,323	\$	151,174,323
Other Funds Nonlimited	-	\$	30,000,000	\$	30,000,000
Federal Funds	-	\$	(13,232)	\$	(13,232)
Employment Department					
Other Funds	-	\$	(3,490,798)	\$	(3,490,798)
Federal Funds	-	\$	(4,403,080)	\$	(4,403,080)
Housing and Community Services Department					
General Fund	-	\$	21,433,916	\$	21,433,916
General Fund Debt Service	-	\$	2,640,239	\$	2,640,239
Lottery Funds		\$	350,000	\$	350,000
Other Funds	-	\$	25,972,449	\$	25,972,449
Federal Funds	~	\$	(7,227,385)	\$	(7,227,385)

Budget Summary*	2015-17 Legislatively Approved Budget		2017-19 Committee Recommendation		nmittee Change	
Department of Veterans' Affairs						
General Fund	·	\$	(136,724)	\$	(136,724)	
Lottery Funds	_	\$	-	\$	-	
Other Funds	_	\$	(140,617)	\$	(140,617)	
Federal Funds	-	\$	-	\$	-	
EDUCATION PROGRAM AREA						
Department of Education						
General Fund	-	\$	(1,685,086)	\$	(1,685,086)	
General Fund Debt Service	-	\$	(1,587,898)	\$	(1,587,898)	
Other Funds	-	\$	270,433,393	\$	270,433,393	
Federal Funds	-	\$	(957,295)	\$	(957,295)	
State School Fund						
General Fund	-	\$	(30,372,945)	\$	(30,372,945)	
Lottery Funds	-	\$	12,465,745	\$	12,465,745	
Other Funds	-	\$	17,907,200	\$	17,907,200	
Higher Education Coordinating Commission						
General Fund	-	\$	8,532,950	\$	8,532,950	
General Fund Debt Service	-	\$	(13,840,783)	\$	(13,840,783)	
Lottery Funds Debt Service	-	\$	(73,975)	\$	(73,975)	
Other Funds	-	\$	6,614,787	\$	6,614,787	
Federal Funds	-	\$	(430,293)	\$	(430,293)	
Chief Education Office						
General Fund	-	\$	(369,306)	\$	(369,306)	
Teacher Standards and Practices			(a-)		(244.662)	
Other Funds	-	\$	(214,668)	\$	(214,668)	

Budget Summary*	2015-17 Legislatively Approved Budget	2017-19 Committee Recommendation		Committee Change		
	. Approve and Ser					
HUMAN SERVICES PROGRAM AREA						
Commission for the Blind						
General Fund	-	\$ (41,304)	\$	(41,304)		
Other Funds	-	\$ (11,467)	\$	(11,467)		
Federal Funds	-	\$ (157,969)	\$	(157,969)		
Oregon Health Authority						
General Fund	-	\$ (59,956,387)	\$	(59,956,387)		
General Fund Debt Service	-	\$ 4,001	\$	4,001		
Lottery Funds	-	\$ (4,617)	\$	(4,617)		
Other Funds		\$ 71,374,612	\$	71,374,612		
Federal Funds	-	\$ (9,456,614)	\$	(9,456,614)		
Department of Human Services						
General Fund	-	\$ (8,487,786)	\$	(8,487,786)		
General Fund Debt Service	-	\$ 10,521,010	\$	10,521,010		
Other Funds	-	\$ 45,175,634	\$	45,175,634		
Federal Funds	-	\$ 138,153,153	\$	138,153,153		
Long Term Care Ombudsman						
General Fund	_	\$ (272,509)	\$	(272,509)		
Other Funds	-	\$ (2,593)	\$	(2,593)		
Psychiatric Security Review Board						
General Fund	-	\$ (33,233)	\$	(33,233)		
JUDICIAL BRANCH						
Judicial Department						
General Fund	-	\$ (7,171,498)	\$	(7,171,498)		
General Fund Debt Service	-	\$ (2,555,411)	\$	(2,555,411)		
Other Funds	-	\$ 195,971,790	\$	195,971,790		

Budget Summary*	2015-17 Legislatively	2017-19 Committee Recommendation		Committee Change		
book of our invert	Approved Budget		ommenuation			
Commission on Judicial Fitness and Disability General Fund	-	\$	(577)	\$	(577)	
Public Defense Services Commission General Fund	-	\$	1,060,699	\$	1,060,699	
LEGISLATIVE BRANCH						
Legislative Administration Committee		\$	4,109,449	\$	4,109,449	
General Fund	-	\$ \$	(445,481)	\$	(445,481)	
General Fund Debt Service	-	۶ \$	239,358	\$	239,358	
Other Funds	-	\$ \$	(28,305)	\$	(28,305)	
Other Funds Debt Service	-	Ş	(20,303)	Ą	(20,303)	
Legislative Assembly		\$	(1,324,394)	\$	(1,324,394)	
General Fund	-	Ą	(1,324,334)	¥	(1,324,334)	
Legislative Commission on Indian Services						
General Fund	_	\$	(1,750)	\$	(1,750)	
General Fullu		*	(=,, = +,		,	
Legislative Counsel						
General Fund	_	\$	(232,754)	\$	(232,754)	
Other Funds	_	\$	(59,154)	\$	(59,154)	
Other rainas		,	, , ,		, , ,	
Legislative Fiscal Office						
General Fund	-	\$	(183,583)	\$	(183,583)	
Other Funds	-	\$	(124,420)	\$	(124,420)	
Legislative Revenue Office						
General Fund	-	\$	(18,516)	\$	(18,516)	
Legislative Policy and Research Office						
General Fund	-	\$	(45,374)	\$	(45,374)	

Budget Summary*	2015-17 Legislatively Approved Budget	2017-19 Committee Recommendation		Committee Change	
NATURAL RESOURCES PROGRAM AREA					
State Department of Agriculture					
General Fund	-	\$	(1,066,655)	\$	(1,066,655)
Lottery Funds	-	\$	(231,617)	\$	(231,617)
Other Funds	-	\$	(2,054,053)	\$	(2,054,053)
Federal Funds	-	\$	(388,340)	\$	(388,340)
Columbia River Gorge Commission					
General Fund		\$	24,081	\$	24,081
State Department of Energy				ı	(FOO FC4)
Other Funds	-	\$	(538,561)	\$	(538,561)
Federal Funds	-	\$	(72,012)	\$	(72,012)
Department of Environmental Quality			((252.400)
General Fund	-	\$	(352,190)	\$	(352,190)
Lottery Funds	-	\$	(77,348)	\$	(77,348)
Other Funds	-	\$	(3,614,762)	\$	(3,614,762)
Federal Funds	-	\$	(461,243)	\$	(461,243)
State Department of Fish and Wildlife			402.546	.	102.040
General Fund	-	\$	182,646	\$	182,646
Lottery Funds	-	\$	(167,378)	\$ ¢	(167,378) (3,153,172)
Other Funds	-	\$	(3,153,172)	\$ \$	(3,153,172)
Federal Funds	-	\$	(3,058,576)	Ş	(3,058,570)
Department of Forestry			(4.004.400)	4	(4.704.402)
General Fund	-	\$	(1,201,103)	\$	(1,201,103)
General Fund Debt Service	-	\$	(410,919)	\$ ¢	(410,919) (F.FDA)
Lottery Funds Debt Service	-	\$	(5,594)	\$ \$	(5,594) 96,885,643
Other Funds	-	\$	96,885,643	\$ \$	96,885,643 79,996
Other Funds Debt Service	-	\$	79,996 (405,371)	\$ \$	79,996 (495,371)
Federal Funds	-	\$	(495,371)	Ş	(433,3/1)

Budget Summary*	2015-17 Legislatively Approved Budget	 '-19 Committee ommendation	Committee Chang	
Department of Geology and Mineral Industries				
General Fund	-	\$ (104,725)	\$	(104,725)
Other Funds	-	\$ (141,422)	\$	(141,422)
Federal Funds	-	\$ (65,496)	\$	(65,496)
Department of Land Conservation and Development				
General Fund	-	\$ (395,929)	\$	(395,929)
Other Funds	-	\$ (1,373)	\$	(1,373)
Federal Funds	-	\$ (108,803)	\$	(108,803)
Land Use Board of Appeals				
General Fund	-	\$ 266	\$	266
Oregon Marine Board				
Other Funds	-	\$ (335,800)	\$	(335,800)
Federal Funds	-	\$ (1,373)	\$	(1,373)
Department of Parks and Recreation				
Lottery Funds	-	\$ (1,881,005)	\$	(1,881,005)
Lottery Funds Debt Service	-	\$ (895,019)	\$	(895,019)
Other Funds	-	\$ 3,232,341	\$	3,232,341
Federal Funds	-	\$ (7,925)	\$	(7,925)
Department of State Lands				
General Fund	-	\$ 5,000,000	\$	5,000,000
Other Funds	-	\$ 11,149,657	\$	11,149,657
Federal Funds	-	\$ (3,183)	\$	(3,183)
Water Resources Department				
General Fund	-	\$ (748,813)	\$	(748,813)
Lottery Funds Debt Service	-	\$ (2,078,875)	\$	(2,078,875)
Other Funds	-	\$ 21,943,095	\$	21,943,095
Federal Funds	-	\$ -	\$	-

Budget Summary*	2015-17 Legislatively Approved Budget	2017-19 Committee Recommendation		Con	Committee Change	
Watershed Enhancement Board		ı.	(000 100)		(205.454)	
Lottery Funds	un.	\$	(205,451)	\$	(205,451)	
Federal Funds	-	\$	(1,136)	\$	(1,136)	
PUBLIC SAFETY PROGRAM AREA						
Department of Corrections						
General Fund	-	\$	(23,762,896)	\$	(23,762,896)	
General Fund Debt Service	-	\$	1,268,059	\$	1,268,059	
Other Funds	-	\$	272,630	\$	272,630	
Federal Funds	-	\$	(10,323)	\$	(10,323)	
Oregon Criminal Justice Commission						
General Fund	-	\$	(87,794)	\$	(87,794)	
Other Funds	· -	\$	(1,137)	\$	(1,137)	
Federal Funds	-	\$	(3,503)	\$	(3,503)	
District Attorneys and their Deputies						
General Fund	-	\$	(23,359)	\$	(23,359)	
Department of Justice						
General Fund	_	\$	(3,386,309)	\$	(3,386,309)	
General Fund Debt Service	-	\$	3,235,629	\$	3,235,629	
Other Funds	-	\$	15,825,892	\$	15,825,892	
Federal Funds	-	\$	29,064,361	\$	29,064,361	
Oregon Military Department						
General Fund	-	\$	932,333	\$	932,333	
General Fund Debt Service	· · · · · · · · · · · · · · · · · · ·	\$	(802,765)	\$	(802,765)	
Other Funds	-	\$	5,245,172	\$	5,245,172	
Federal Funds	-	\$	(1,156,392)	\$	(1,156,392)	

Budget Summary*	2015-17 Legislatively Approved Budget	2017-19 Committee Recommendation		Com	Committee Change	
Oregon Board of Parole General Fund	-	\$	(340,944)	\$	(340,944)	
Oregon State Police			(0.657.000)		(2.667.202)	
General Fund	-	\$	(2,667,382)	\$	(2,667,382)	
Lottery Funds	-	\$	(240,268)	\$	(240,268)	
Other Funds	-	\$	(26,542)	\$	(26,542)	
Federal Funds	-	\$	(142,526)	\$	(142,526)	
Department of Public Safety Standards and Training						
Other Funds	_	\$	(1,183,157)	\$	(1,183,157)	
Federal Funds	_	\$	464,466	\$	464,466	
reacturitation		*	,			
Oregon Youth Authority						
General Fund	_	\$	(4,902,061)	\$	(4,902,061)	
General Fund Debt Service	-	\$	1,925,787	\$	1,925,787	
Other Funds	-	\$	567,980	\$	567,980	
Federal Funds	-	\$	(218,984)	\$	(218,984)	
TRANSPORTATION PROGRAM AREA						
Department of Aviation						
Other Funds	-	\$	(39,973)	\$	(39,973)	
Federal Funds	-	\$	(1,538)	\$	(1,538)	
Department of Transportation						
General Fund	-	\$	(389,942)	\$	(389,942)	
General Fund Debt Service	-	\$	(1,037,553)	\$	(1,037,553)	
Lottery Funds Debt Service	-	\$	(6,039,258)	\$	(6,039,258)	
Other Funds	-	\$	(1,415,838)	\$	(1,415,838)	
Other Funds Debt Service	-	\$	10	\$	10	
Federal Funds	-	\$	(227,030)	\$	(227,030)	

Budget Summary* 2017-19 Budget Summary	2015-17 Legislatively Approved Budget	2017-19 Committee Recommendation		Committee Change	
General Fund Total	-	\$	58,172,743	\$	58,172,743
General Fund Debt Service	-	, \$	(14,400,707)	\$	(14,400,707
Lottery Funds Total	-	\$	9,801,680	\$	9,801,68
Lottery Funds Debt Service	-	\$	(12,820,839)	\$	(12,820,839
Other Funds Total	-	\$	939,304,527	\$	939,304,527
Other Funds Debt Service	1	\$	1,132,529	\$	1,132,52
Other Funds Nonlimited	-	\$	30,000,000	\$	30,000,000
Federal Funds Total	-	\$	137,654,935	\$	137,654,935

	2015-17 Legislatively Approved Budget		-17 Committee ommendation	Com	mittee Change
2015-17 Supplemental Appropriations					
Commission on Judicial Fitness and Disability General Fund	-	\$	35,000	\$	35,000
<u>Department of Transportation</u> Other Funds Federal Funds	- -	\$ \$	45,500,000 8,100,000	\$ \$	45,500,000 8,100,000

^{*} Excludes Capital Construction

2017-19 Position Summary	2015-17 Legislatively Approved Budget	2017-19 Committee Recommendation	Committee Change
ADMINISTRATION PROGRAM AREA			
Department of Administrative Services		_	
Authorized Positions Full-time Equivalent (FTE) positions	-	6 6.00	6 6.00
Public Employees Retirement System	•		
Authorized Positions Full-time Equivalent (FTE) positions	-	1 0.92	1 0.92
Department of Revenue			
Authorized Positions Full-time Equivalent (FTE) positions	-	33 9.00	9.00
State Treasurer			2
Authorized Positions Full-time Equivalent (FTE) positions	- -	2 2.34	2 2.34
CONSUMER AND BUSINESS SERVICES PROGRAM AREA			
Consumer and Business Services			
Authorized Positions Full-time Equivalent (FTE) positions	-	11 9.68	11 9.68
Bureau of Labor and Industries			
Authorized Positions Full-time Equivalent (FTE) positions	-	3 2.50	3 2.50
ECONOMIC AND COMMUNITY DEVELOPMENT PROGRAM	VI AREA		
Housing and Community Services Department			
Authorized Positions Full-time Equivalent (FTE) positions	-	3 0.75	3 0.75

2017-19 Position Summary	2015-17 Legislatively Approved Budget	2017-19 Committee Recommendation	Committee Change
HUMAN SERVICES PROGRAM AREA			
Oregon Health Authority			
Authorized Positions	-	63	63
Full-time Equivalent (FTE) positions	-	51.46	51.46
Department of Human Services			
Authorized Positions	μ.	113	113
Full-time Equivalent (FTE) positions	-	74.33	74.33
JUDICIAL BRANCH			
Judicial Department			
Authorized Positions	-	4	4
Full-time Equivalent (FTE) positions	w	2.00	2.00
NATURAL RESOURCES PROGRAM AREA			
Oregon Department of Agriculture			
Authorized Positions	-	(1)	(1)
Full-time Equivalent (FTE) positions	-	(1.00)	(1.00)
Department of Fish and Wildlife			
Authorized Positions	-	6	6
Full-time Equivalent (FTE) positions	-	5.33	5.33
Department of Forestry			
Authorized Positions	-	4	4
Full-time Equivalent (FTE) positions	-	3.50	3.50
Department of State Lands			
Authorized Positions	-	1	1
Full-time Equivalent (FTE) positions	-	1.00	1.00

2017-19 Position Summary	2015-17 Legislatively Approved Budget	2017-19 Committee Recommendation	Committee Change
Water Resources Department Authorized Positions Full-time Equivalent (FTE) positions	- -	1 1.00	1 1.00
PUBLIC SAFETY PROGRAM AREA			
<u>Department of Justice</u> Authorized Positions Full-time Equivalent (FTE) positions	-	68 54.99	68 54.99
Oregon Military Department Authorized Positions Full-time Equivalent (FTE) positions	-	2 2.00	2 2.00
Oregon State Police Authorized Positions Full-time Equivalent (FTE) positions	- -	27 25.32	27 25.32

Summary of Revenue Changes

The General Fund appropriations made in the bill are within resources available as projected in the May 2017 economic and revenue forecast by the Department of Administrative Services, Office of Economic Analysis, supplemented by transfers from various agency accounts to the General Fund for general governmental purposes as authorized in HB 3470, plus other actions to reduce state agency expenditures.

<u>Summary of Capital Construction Subcommittee Action</u>

HB 5006 appropriates General Fund to the Emergency Board for general purpose and targeted special purpose appropriations, and makes other adjustments to individual agency budgets and position authority as described below.

Emergency Board

The Emergency Board allocates General Fund and provides Lottery Funds, Other Funds, and Federal Funds expenditure limitation to state agencies for unanticipated needs in approved agency budgets when the Legislature is not in session. The Subcommittee appropriated \$50 million General Fund to the Emergency Board for general purposes.

HB 5006 makes two special purpose appropriations to the Emergency Board, totaling \$110 million General Fund; the bill also adjusts a special purpose appropriation already approved in a different bill:

- \$100 million General Fund for state employee compensation changes.
- \$10 million General Fund for allocation to state agencies for compensation changes driven by collective bargaining for workers who are not state employees.
- Reduces the special purpose appropriation made by SB 505 for costs associated with the requirement to record grand jury proceedings,
 by \$600,000 General Fund. The budget for the Judicial Department is increased by this amount.

If these special purpose appropriations are not allocated by the Emergency Board before December 1, 2018, any remaining funds become available to the Emergency Board for general purposes.

Adjustments to Approved 2017-19 Agency Budgets

STATEWIDE ADJUSTMENTS

Statewide adjustments reflect budget changes in multiple agencies based on reductions in Department of Administrative Services assessments and charges for services, Attorney General rates, certain services and supplies, and additional vacancy savings expected as a result of a hiring slowdown. Statewide adjustments also reflect net reductions to debt service realized through interest rate savings on bond sales and refunding of outstanding general obligation and lottery revenue bonds. Total savings are \$135.8 million General Fund, \$16.7 million Lottery Funds, \$105.5 million Other Funds, and \$35.6 million Federal Funds.

Specific adjustments include \$126 million total funds savings from implementing a hiring slowdown implemented across all three branches of government; \$25 million in General Fund and Lottery Funds savings from eliminating most inflation on services and supplies implemented across all three branches of government; \$9.3 million total funds from a 10% reduction to travel in Executive Branch agencies to implement the Governor's previously announced cost containment effort; \$68 million total funds reduction from lower Department of Administrative Services assessments and service rates; and \$13 million total funds from lower Attorney General rates.

Section 145 of the budget bill reflects the changes, as described above, for each agency. These adjustments are not addressed in the individual agency narratives, although they are included in the table at the beginning of the budget report.

ADMINISTRATION

Department of Administrative Services

The Subcommittee approved various one-time General Fund appropriations to the Department of Administrative Services (DAS) for the following purposes:

- \$1,895,000 for disbursement to the Rogue River Valley Irrigation District for the Bradshaw Drop Irrigation Canal project to pipe over three miles of irrigation canal to conserve water and provide pressurized water to district patrons.
- \$1,836,000 for disbursement to the City of John Day to extend a fiber optic line along US 395 from US 20 to John Day.
- \$1,000,000 for disbursement to the JPR Foundation, Inc. for the Holly Theater restoration project in Medford.
- \$1,000,000 for disbursement to the Deschutes Rim Clinic Foundation for the Rim Health Clinic in Maupin to supplement capacity at the current facility.
- \$750,000 for disbursement to the Medford Youth Baseball Society for improvements at Harry and David Baseball Park.
- \$500,000 for disbursement to the City of Mosier for a joint use facility, encompassing a city hall, main fire station, and multi-use community space to be built on land donated by Union Pacific Railroad.
- \$500,000 for disbursement to the Oregon Wine Board for marketing and increasing the market access of Oregon produced wine.
- \$420,000 for disbursement to the City of John Day for operations of a public safety answering point through the 2017-19 biennium.
- \$400,000 for disbursement to the Greater Portland YWCA for the Family Preservation Project.
- \$250,000 for disbursement to the Southern Oregon Veterans Benefit organization for construction of a replica of the Vietnam Memorial Traveling Wall.
- \$200,000 for disbursement to the Mid-Columbia Health Foundation for a hospital modernization and expansion project involving a regional rural community hospital in The Dalles that was built in 1859.
- \$50,000 for disbursement to the World of Speed organization as transition funding for the High School Automotive Career Technical Education program as the organization seeks other support for the program.
- \$50,000 for disbursement to the Family YMCA of Marion and Polk Counties for the YMCA Youth and Government program.
- \$50,000 for disbursement to the Bag and Baggage Productions, a professional theater located in Hillsboro, for its Cultural Innovation Project involving the purchase and installation of a 360 degree digitally immersive projection system.
- \$40,000 for disbursement to the Cities of Turner, Aumsville, and Salem, for use as flood mitigation planning match.

A total of \$28,177,202 Other Funds expenditure limitation was added by the Subcommittee for the one-time cost of issuance and special payments associated with the disbursement of proceeds from Lottery Bond sales; projects are detailed below and approved in SB 5530. Cost of issuance for these projects totals \$707,200. There is no debt service allocated in the 2017-19 biennium, as the bonds will not be sold until the

spring of 2019. Total debt service on all the projects described below is estimated at a total of \$4,743,599 Lottery Funds for the 2017-19 biennium and \$47,153,969 over the life of the bonds.

- \$12,235,018 Other Funds for disbursement to the YMCA of Marion and Polk counties for construction of a new YMCA facility in Salem.
- \$6,125,396 Other Funds for disbursement to the Eugene Civic Alliance to redevelop the site of the former Civic Stadium into a community sports and recreation complex.
- \$2,050,587 Other Funds for disbursement to the Gresham Redevelopment Commission for the construction of an innovation and workforce training center in the Rockwood neighborhood in Gresham.
- \$2,050,587 Other Funds for disbursement to the Family Nurturing Center (Rogue Valley Children's Relief Nursery) to purchase and rehabilitate affordable housing adjacent to the Center's campus.
- \$1,042,655 Other Funds for disbursement to the Cascade AIDS Project for the acquisition and renovation of a primary care and mental health center for the lesbian, gay, bisexual, transgender, queer, and other minority gender identities and sexual orientation community.
- \$1,041,303 Other Funds for disbursement to the City of Independence for the Independence Landing Revitalization Project.
- \$1,041,303 Other Funds for disbursement to Klamath County for construction of the Klamath Youth Inspiration Program residential treatment center in Klamath Falls.
- \$1,041,303 Other Funds for disbursement to the City of Woodburn to develop a community center in Woodburn.
- \$784,922 Other Funds for disbursement to The Dalles Civic Auditorium Preservation Commission to continue reconstruction of The Dalles Civic Auditorium theater.
- \$764,128 Other Funds for disbursement to the City of Spray to construct a public safety and emergency services center, which includes fire protection and emergency medical services.

The Subcommittee approved two one-time increases to existing subsidy programs funded through the DAS budget: \$150,000 General Fund was added to the special payments made to the Oregon Historical Society, increasing its total state support in 2017-19 to \$900,000 General Fund. The Subcommittee also approved increasing the 2017-19 special payments to county fairs by \$180,000 Lottery Funds, which provides county fairs with a total of \$3,828,000 Lottery Funds in 2017-19.

To complete projects approved in SB 5506, the capital construction bill, the Subcommittee approved the establishment of five limited duration Project Manager 2 positions (5.00 FTE) and one limited duration Project Manager 3 position (1.00 FTE) within the DAS Planning and Construction Management program. This is position establishment authority only, as all position costs will be charged against project funding.

The Subcommittee approved \$1,080,818 in additional Other Funds Debt Service to support repayment of Article XI-Q General Obligation bond proceeds approved in SB 5505 for renovations at the Portland State Office Building, and an Other Funds expenditure limitation increase of \$214,000 for the cost of issuance of the bonds.

Public Employees Retirement System

An Other Funds expenditure limitation increase of \$209,443 was approved by the Subcommittee, which supports one permanent full-time Principal Executive Manager G (0.92 FTE) to serve as the agency's Chief Financial Officer, with the understanding that the agency competitively recruit for, and hire, a Certified Public Accountant for this position.

Department of Revenue

The Subcommittee approved funding for the final project phase to replace most of the agency's core information technology systems (Core Systems Replacement project). The final phase includes: Timber tax; electrical cooperative tax; rail car tax; gas and oil production tax; County Assessment Funding Assistance; Green Light; Non-profit homes; court fines and assessments; and revenue accounting. The scheduled implementation date is November 13, 2017.

The Subcommittee approved \$8,383,109 of Other Funds expenditure limitation and the establishment of 32 limited duration positions (8.00 FTE), which is to be mostly financed with Article XI-Q bonds approved in SB 5505 (\$4,781,944). Project revenues also include an estimated \$3,501,165 in bond proceeds that were authorized and issued during the 2015-17 biennium, but remained unexpended, and \$100,000 of state marijuana tax revenue. The Department of Administrative Services is directed to unschedule \$276,599 of Other Funds expenditure limitation associated with the Core Systems Replacement project, which may be rescheduled upon the approval of the Legislative Fiscal Office.

The Subcommittee appropriated \$1,000,000 General Fund for vendor contract maintenance costs to support the ongoing maintenance of the vendor product after installation and \$60,000 General Fund for non-bondable expenditures related to the project; these are one-time costs that should be phased out for 2019-21.

To support repayment of Article XI-Q General Obligation bond proceeds approved in SB 5505 for the project, the Subcommittee appropriated \$796,311 in additional General Fund Debt Service and added \$73,056 Other Funds expenditure limitation for the cost of issuance of the bonds.

The Subcommittee increased the General Fund appropriation by \$276,906 and Other Funds expenditure limitation by \$24,079 for one permanent full-time Principal Executive Manager F position (1.00 FTE) to restore funding for the agency's Finance Manager position, a long-term vacancy that was eliminated in SB 5535, with the understanding that the agency competitively recruit for, and fill, this position.

To balance available revenues with Other Funds expenditure limitation, the Subcommittee decreased Other Funds expenditure limitation by \$187,277 for services and supplies in the Property Tax Division.

The Subcommittee increased Other Funds expenditure limitation by \$244,058 for services and supplies in the Marijuana Program. Of the increase, \$200,000 is for a remodel of the cash transaction space in the Salem headquarters building. This will bring the total estimated project

costs to \$1.33 million, of which \$1 million will be funded during the 2017-19 biennium. This is a one-time expense. The remaining \$44,058 is for services and supplies approved by the Emergency Board in May of 2016.

Oregon Advocacy Commissions Office

To restore a reduction in services and supplies included in the budget bill for the Oregon Advocacy Commissions Office (SB 5501), the Subcommittee approved \$17,000 General Fund.

State Library

The Subcommittee approved a \$197,488 General Fund appropriation to restore a reduction to the Ready to Read Grant program included in the budget bill for the State Library (HB 5018). The Ready to Read Grant program provides grants to public libraries for early literacy services and summer reading programs.

State Treasurer

For the Oregon Retirement Savings Board, the Subcommittee increased General Fund by \$1,056,224 and established three permanent full-time positons (2.84 FTE) for additional implementation work. The positons are: one permanent full-time Operations and Policy Analyst 4 to serve as a Public Engagement Manager (1.00 FTE); one permanent full-time Operations and Policy Analyst 3 to serve as a Compliance Manager (0.92 FTE); and one permanent full-time Executive Support Special 1 (0.92 FTE). The Subcommittee abolished one permanent part-time Program Analyst 1 position, a long-term vacant position (-0.50 FTE). A General Fund appropriation is required to fund the Board's operating expenses until the Retirement Savings Plan Administrative Fund has sufficient revenue to support the Board. General Fund expenditures are to be repaid with future administrative fees.

CONSUMER AND BUSINESS SERVICES

Department of Consumer and Business Services

The Subcommittee approved an increase in Other Funds expenditure limitation of \$154,056 for the Department of Consumer and Business Services (DCBS), Division of Financial Regulation and authorized the establishment of a limited duration Operation and Policy Analyst 3 position (0.88 FTE). This position will support work required by the passage of HB 2391, which requires DCBS to establish a reinsurance program for individual and group health insurance policies. The position will assist existing staff at the agency with the additional rulemaking process required to establish the reinsurance program and with the application to the US Department of Health and Human Services for a 1332 waiver to implement the Oregon Reinsurance Program.

The Subcommittee approved an increase in Other Funds expenditure limitation of \$1,748,149 for the DCBS Building Codes Division and the establishment of 10 positions (8.80 FTE). Three of the positions, two Operations and Policy Analyst 3 and a Professional Engineer 2, are for building code development. These positions will provide policy and technical research, analysis, and subject matter expertise related to developing statewide standards, and provide support on special projects related to statewide consistency and uniformity within the building

code. Two Administrative Specialist 2 positions will support analysts, engineers, and subject matter experts in the process of statewide code development, and facilitate and coordinate on special projects, permit services, and project tracking. Two Plans Examiner 2 positions will provide technical expertise and support to special projects, by reviewing plans and specifications for those projects and providing additional support to operational programs in the Pendleton and Coos Bay field offices. One Structural and Mechanical Inspector, a Plumbing Inspector, and one Electrical Inspector will provide field support for site-built construction in the Pendleton and Coos Bay field offices.

Bureau of Labor and Industries

General Fund in the amount of \$413,787 is added to the budget of the Bureau of Labor and Industries for anticipated investigatory and enforcement provisions related to the passage of SB 828. The funding supports a permanent Civil Rights Field Representative (0.75 FTE), and a Permanent Compliance Specialist (0.75 FTE). In addition, funding to support a limited duration Training and Development Specialist 2 position (1.00 FTE) is also included; this position will develop notice materials for posting in the work place, and provide employer training opportunities on the new requirements.

ECONOMIC AND COMMUNITY DEVELOPMENT

Oregon Business Development Department

The Subcommittee established a one-time \$1,650,000 General Fund appropriation for the Arts Commission to distribute grants to the following cultural institutions in the following amounts:

- APANO Cultural Center \$300,000
- Benton County Historical Society & Museum Corvallis Museum \$500,000
- Cottage Theatre Expansion \$125,000
- High Desert Museum By Hand Through Memory Exhibit \$125,000
- Liberty Theatre Foundation Theatre Restoration in La Grande \$200,000
- Oregon Coast Council for the Arts Newport Performing Arts Center \$300,000
- Portland Institute of Contemporary Art Capital Campaign NE Hancock \$100,000

The Subcommittee established a one-time \$2,000,000 General Fund appropriation for a grant to the Crescent Sanitary District to support a sewer system/wastewater treatment facility project. To supplement support for the Regional Accelerator Innovation Network (RAIN), the Subcommittee increased the one-time Lottery Funds expenditure limitation by \$500,000. With the expenditure increase in this bill, total support in the budget for RAIN will total \$1,000,000. The Subcommittee also established a one-time Other Funds expenditure limitation of \$3,000,000 to support operating and research expenses of the Oregon Manufacturing Innovation Center (OMIC). The source of these funds are moneys transferred from the Connect Oregon Fund in the Department of Transportation. With the expenditure increase in this bill, support in the Oregon Business Development Department budget for OMIC operations will total \$6.6 million of combined Lottery Funds and Other Funds expenditures.

The Subcommittee increased Other Funds expenditures for distribution of bond proceeds authorized in SB 5505 and SB 5530, and HB 2278 (2015 Session). These expenditures include expenditures for the following projects for the following amounts:

- Seismic Rehabilitation Grants \$120 million total, including \$100 million for school facilities and \$20 million for emergency services facilities.
- Port of Coos Bay Channel Deepening Project \$15,000,000
- Oregon Manufacturing Innovation Center Roads \$3,390,000
- City of Sweet Home Wastewater Treatment Plant Upgrade \$2,000,000
- Crescent Sanitary District Sewer System \$3,000,000
- Portland Art Museum 0 Connection Campaign \$1,000,000
- Eugene Ballet Company Midtown Arts Center \$700,000
- Friends of the Oregon Caves & Chateau Balcony Restoration Project \$750,000
- Regional Solutions \$1

Regarding Regional Solutions, SB 5530 authorizes \$4 million of lottery bond proceeds for the Regional Infrastructure Fund for Regional Solutions projects. After the Department presents a funding request with identified Regional Solutions projects, the Legislature or Emergency Board will increase the Other Funds expenditure limitation to allow funding of the approved projects. The expenditure limitation applies solely to lottery bond proceeds received in the 2017-19 biennium. Proceeds from previously issued bonds that have been transferred to the Regional Infrastructure Fund, and any earnings in the Fund, are not subject to the \$1 expenditure limitation.

The Subcommittee also increased Nonlimited Other Funds expenditures by \$30 million for distribution of lottery bond proceeds authorized for the Special Public Works Fund. The \$30 million include \$20 million for adding capital to the base Fund, and \$10 million restricted to levee projects.

Other Funds expenditures are increased by a total of \$2,746,249 to pay costs of issuing the general obligation and lottery revenue bonds authorized for the above projects. Proceeds of bonds are used to finance these costs.

Finally, the General Fund appropriation for debt service is increased by \$2,836,985 to pay 2017-19 biennium debt service costs for approved Seismic Rehabilitation Grant bonds. This supports debt service costs for \$25 million of seismic school bonds, and \$10 million of seismic emergency services facility bonds, issued in spring 2018. The remaining seismic bonds, and all lottery bonds authorized for projects in this budget, will be issued in spring 2019, and related debt service will not be paid until the 2019-21 biennium.

Housing and Community Services Department

The Housing and Community Services Department budget is adjusted by the Subcommittee as follows:

Local Innovation and Fast Track (LIFT) housing program - Other Funds expenditure limitation is increased by \$1,090,000 attributable to the cost of issuance for \$80 million in Article XI-Q Bonds for affordable housing development; the housing developed with the bonds will be targeted to low income individuals and families. It is assumed that this investment will result in an additional 1,200 - 1,500 units of new housing, depending on economic factors and the extent to which the program is modified (specifically, to include single family home ownership). Expenditure limitation for a period of six years for the project amount (\$80 million) is in SB 5506. Administration of the \$80 million in additional bond proceeds drives the need for additional expenditure limitation and General Fund support in the 2017-19 biennium, as follows: Two limited duration Loan Specialist positions (0.75 FTE) and two permanent Compliance Specialist positions (1.00 FTE) are authorized to add appropriate underwriting and project monitoring for affordable housing units developed through the LIFT housing program, as authorized by the 2017 Legislative Assembly. The compliance specialist positions are funded through fees charged to the projects, while the loan specialists are supported by General Fund. Finally, General Fund of \$3.4 million is appropriated for debt service, assuming half of the total authorized amount (\$40 million) is issued in the spring of 2018.

Preservation of Affordable Housing - Other Funds expenditure limitation in the amount of \$25,395,235 is included to enable the Housing and Community Services Department (HCSD) to expend lottery bond proceeds for preservation of affordable housing. Of this amount, \$25 million is attributable to project costs, and \$395,235 is related to cost of issuance. Eligible projects for which these funds can be expended will be defined by HCSD and include activities such as: multi-family rental properties where at least 25% of the units are subsidized by a project-based rental assistance contract through the USDA Rural Development or the US Department of Housing and Urban Development; existing manufactured housing communities and affordable housing units to be acquired by a mission-based non-profit organization, resident cooperative, tenants' association, housing authority, or local government; existing multifamily projects with affordability restrictions in need of rehabilitation and contract renewal; and public housing projects undergoing a preservation transaction which involves a comprehensive recapitalization and which will secure ongoing rental subsidies.

Oregon Foreclosure Avoidance Program - General Fund of \$1.3 million is included for the program. This 2017-19 funding is intended to be the final installment for the program, with the expectation that HCSD will cease administration and payment reimbursement by June 30, 2019, or the time at which funds are fully expended, whichever comes first.

Emergency Housing Account and State Homeless Assistance Program - An additional \$13,200,000 General Fund is added to the Emergency Housing Account (EHA) program, and an additional \$6,800,000 General Fund is included for the State Homeless Assistance Program (SHAP). These are one-time enhancements that bring the total 2017-19 budget for EHA to \$27,893,832 (a 93% increase over the 2015-17 legislatively approved budget) and SHAP to \$12,226,228 (a 129% increase over the 2015-17 legislatively approved budget).

Oregon Commission for Voluntary Action and Service - Federal Funds expenditure limitation is reduced by \$7.1 million and one position (1.00 FTE) to reflect funding associated with transfer of administration of the Commission from HCSD to the Office of the Governor. The statutory changes to accomplish the transfer of the program are included in HB 3470.

Measure 96 Lottery Funds Allocation - Lottery Funds expenditure limitation, attributable to the 2016 passage of Measure 96, in the amount of \$350,000 is added for emergency housing assistance to veterans, as provided through the Emergency Housing Account program. The funds are allocated to the Department in SB 140. A budget note in HB 5012 (the HCSD budget bill) directs HCSD and the Department of Veterans' Affairs to report back to the Joint Committee on Ways and Means in February 2018 with advice on strategic investments of available funds that will result in long-term housing stability for veterans.

Oregon Department of Veterans' Affairs

The Subcommittee approved increasing Other Funds expenditure limitation by \$310,000 for costs of issuance on Article XI-Q general obligation bonds authorized in SB 5505 for a parking lot at the Lebanon Veterans' Home, an educational and daycare facility at The Dalles Veterans' Home, and a new veterans' home in Roseburg. Costs of issuance will be paid with bond proceeds. Bonds are scheduled to be sold in spring 2019, with debt service of \$2.2 million General Fund in the 2019-21 biennium.

Due to the shortage of nurses and medical technicians in the City of Roseburg and Douglas County that would be required to staff the approved Veterans' Home, the Subcommittee adopted the following budget note:

Budget Note:

The Oregon Department of Veterans' Affairs, in collaboration with the Oregon Health Authority and the Oregon State Board of Nursing, is directed to convene a rural medical training facilities workgroup that will investigate issues related to alleviating a shortage of skilled and experienced nurses and medical technicians in the City of Roseburg and in Douglas County. Representatives from the City of Roseburg, Douglas County, local hospital or medical facilities, including the Roseburg VA Medical Center, and local medical practitioners with experience in training nursing and medical technician students should be included in the workgroup membership. The workgroup should consider issues related to establishing a medical training facility in partnership with local academic programs and methods of reintegrating veterans who are transitioning out of military service into society through higher education and career training. The Department shall report the results of the workgroup and recommendations to the Legislature by September 15, 2018.

EDUCATION

State School Fund

The Subcommittee approved a decrease of \$30,372,945 General Fund and an increase of \$12,465,745 Lottery Funds for the State School Fund, which reflects the balancing of available Lottery Funds across the entire state budget. In addition, Other Funds expenditure limitation was

increased by \$17,907,200 to account for the total amount of Marijuana revenues dedicated to the State School Fund. Overall, the net change to the State School Fund is zero from the \$8.2 billion included in SB 5517, the State School Fund budget bill.

Department of Education

The Subcommittee approved \$480,517 General Fund for debt service on Article XI-Q bonds sold for deferred maintenance projects at the Oregon School for the Deaf. The bond proceeds will be used to address long standing deferred maintenance issues including replacement or repair of roofs (\$2.5 million) and various improvements (\$1.8 million) to address accessibility issues at the facility necessary to comply with the Americans with Disabilities Act (ADA). For the sale of Article XI-P bonds for the Oregon School Capital Improvement Matching program, \$100 million Other Funds expenditure limitation is included. The XI-P bonds will be sold later in the biennium, so no debt service is required. For both the sale of XI-Q bonds for the Oregon School for the Deaf and the Article XI-P bonds for school district facilities, an increase of \$1,052,442 in Other Funds expenditure limitation is included for the issuance costs of the bonds.

An Other Funds expenditure limitation of \$170.0 million is included for payments to school districts under Ballot Measure 98. A \$170 million General Fund appropriation was made in SB 5516, the budget bill for the Oregon Department of Education, but payments out of the new High School Graduation and College and Career Readiness Fund must be budgeted as an Other Funds expenditure under the language of Ballot Measure 98 and for accounting practices.

Higher Education Coordinating Commission

The Subcommittee approved an increase of \$6,831,534 in Other Funds expenditure limitation for the Higher Education Coordinating Commission (HECC) for the issuance costs of general obligation bonds sold for public universities and community colleges. These include both Article XI-G and XI-Q bonds for the seven public universities and Article XI-G bonds for community colleges.

A General Fund appropriation of \$1.2 million was approved for a one-time grant to Eastern Oregon University for the construction of a new dedicated technology infrastructure equipment facility. This facility will be the campus hub for communications and network infrastructure. Also approved was \$490,000 General Fund for a one-time grant to Oregon State University for the renovation of the Graduate and Research Center at the Cascades Campus in Bend. This will create office space for teaching and research at the campus as it offers new programs and courses.

An additional \$5.3 million General Fund was approved for the Oregon Promise program which provides financial assistance to recent high school graduates with tuition waivers or subsidies at a community college. The increase, along with \$34.7 million General Fund included in the HECC budget bill (SB 5524), brings 2017-19 funding for this program to \$40 million General Fund. At this funding level, the Commission will need to implement policies limiting participation, including restricting program eligibility based on Earned Family Contribution. The intent is to "grandfather" in the first year's students who started in the program during the 2016-17 academic year under the former requirements and implement any changes for those students who start during or after the fall quarter of the 2017-18 academic year. SB 1032 will include authority for HECC to limit the number of Oregon Promise participants by setting a maximum Earned Family Contribution for program eligibility.

The Subcommittee also approved a budget note related to community colleges:

Budget Note:

The Higher Education Coordinating Commission shall convene a workgroup to develop recommendations for enabling community colleges to offer an associate's degree that is completed in coordination with credits earned in registered apprenticeship or training programs that are at least four years long. The commission shall report their findings and recommendations to the appropriate legislative interim committee.

For College Possible, the Subcommittee approved a one-time \$350,000 General Fund appropriation to HECC for a one-time grant to the organization. This program provides mentoring, coaching, and other assistance to low income students to encourage them to go to college and help them apply for college and financial aid.

One-time funding for two Agricultural Experiment Station positions are added in this bill. One is located at the Hermiston Agricultural Research and Extension Center for potato research and one is at the North Willamette Research and Extension Center. The costs are \$260,000 and \$120,000 General Fund, respectively. Funding for the Renewable Energy Center at the Oregon Institute of Technology was approved in the amount of \$500,000 General Fund.

The Subcommittee approved one-time funding for two projects through Oregon State University resulting, in part, from the work of the Oregon Shellfish Task Force. The first is \$570,000 General Fund for the Molluscan Broodstock program at the Hatfield Marine Science Center in conjunction with the Whiskey Creek Shellfish Hatchery. The second project is \$280,000 General Fund for monitoring the effects of ocean acidification and conducting ocean acidification research at the Whiskey Creek Shellfish Hatchery.

HUMAN SERVICES

Oregon Health Authority

HB 5006 includes \$10,000,000 General Fund for costs related to treating Hepatitis C - Stage 2 for members of the Oregon Health Plan (OHP). Coverage is already included for Stages 3 and 4. It is estimated that roughly 3,200 OHP members have Hepatitis C at Stage 2, and if all these members pursue treatment, the 2017-19 estimated cost is about \$21.6 million General Fund. The agency will include data on current treatment patterns and costs in its first 2017-19 rebalance, and may need to request additional funding during the 2018 legislative session. A portion of this funding is expected to be one-time, as the existing OHP population is treated and only new cases will need treatment in the following biennium.

The Subcommittee approved \$200,000 General Fund for providing fresh Oregon-grown fruits, vegetables, and cut herbs from farmers' markets and roadside stands to eligible low-income seniors under the Senior Farm Direct Nutrition Program. Another \$1,000,000 General Fund was

added for the same purpose for eligible individuals through the Women, Infants and Children Program. Both program enhancements are one-time.

Additional one-time Tobacco Master Settlement Agreement (TMSA) resources of \$63,250,000 are available because of a series of legal settlements. Other Funds expenditure limitation is increased for OHP by \$63,250,000, and General Fund is reduced by a like amount. Other TMSA resources in the OHP budget include funding that had previously been used for tobacco prevention and cessation programs. The Subcommittee approved the following budget note:

Budget Note:

The Oregon Health Authority, in collaboration with the Tobacco Reduction Advisory Committee, shall make recommendations to the Public Health Advisory Board on reductions to the Tobacco Prevention and Education Program, based on the loss of Tobacco Master Settlement Agreement (TMSA) funding, that reflects best practices for tobacco control, to minimize programmatic disruption. The Oregon Health Authority shall report to the Legislature the impact of the loss of TMSA funding to tobacco prevention in Oregon, across state and local programs, health communications, tobacco cessation, and data and evaluation.

In order to balance to the final revenue forecast, an additional \$375,000 of recreational marijuana proceeds are expected to be distributed to the Oregon Health Authority (OHA) for alcohol and drug prevention and treatment programs. Other Funds expenditure limitation is increased by \$375,000 and General Fund is reduced by that same amount.

HB 5006 reduces General Fund by \$401,413 for the Oregon State Hospital, and reduces one FTE. SB 65 consolidates all persons found guilty except for insanity of a felony and committed to the Oregon State Hospital, under the jurisdiction of the Psychiatric Security Review Board. As a result, the State Hospital Review Panel (SHRP) will no longer be needed after June 30, 2018. The Subcommittee approved \$3,226,060 General Fund for rural provider incentive programs. This is funding that was mistakenly taken out of the current service level at Governor's Budget.

HB 5006 increases General Fund by \$10,000 to make the necessary changes to the Medicaid Management Information System (MMIS) to ensure that children who are placed in substitute care are enrolled in a coordinated care organization (CCO). This would apply to children in the legal custody of the Department of Human Services, and eligible for medical assistance. The new MMIS coding would allow a child who changes placement to remain in the original CCO until the transition of the child's care to another CCO has been completed.

The bill includes \$196,111 Other Funds expenditure limitation and one position (0.75 FTE) to implement HB 3440, which will open up the Prescription Drug Monitoring Program to out-of-state practitioners. This will create additional workload as the program will need to implement and manage a process of auditing out-of-state users' credentials and use of the system.

To support the ongoing DHS effort to develop and implement an integrated eligibility system, now called the ONE Integrated Eligibility and Medicaid Eligibility (ONE IE & ME), the Subcommittee approved \$322,233 General Fund, \$13,595,873 Other Funds expenditure limitation,

\$1,306,605 Federal Funds expenditure limitation, and 62 positions (51.71 FTE); 41 of the positions are limited duration. The 21 permanent positions are associated with a core need for legacy system integration, as well as system maintenance and operations.

Department of Human Services

The Subcommittee approved \$1,300,000 General Fund, on a one-time basis, to increase funding for the Oregon Hunger Response Fund, which is a 26.2% increase from the 2015-17 funding level. This additional support will help the Oregon Food Bank, through its 20 regional food banks, acquire and distribute a higher volume of food to over 950 local agencies.

Another adjustment in the Self Sufficiency program is a change to a budget reduction included in SB 5526, the primary budget bill for the Department of Human Services (DHS). Instead of a \$3.4 million General Fund reduction in the Temporary Assistance for Needy Families (TANF) program, which affected households with a Non-Needy Caretaker Relative, the Subcommittee decreased funding in the Employment Related Day Care program by \$3.4 million General Fund, which reduces the caseload by about 200 cases.

Regarding TANF, the DHS budget approved in SB 5526, assumes \$22.2 million in General Fund cost avoidance related to program restrictions that have been in place since the 2009-11 biennium; this requires statutory date changes that are included in HB 3470. In addition, \$60.0 million General Fund in TANF program caseload savings was used to help balance the agency-wide budget. These savings were due to the projected 2017-19 caseload decreasing by more than 3,000 families between the fall 2016 and spring 2017 caseload forecasts. The Subcommittee noted that, ideally, TANF savings would be retained within the TANF program to help improve services to families and client outcomes. To help institute this practice, the Subcommittee approved the budget note set out below.

Budget Note:

During the 2017-19 biennium, after each biannual caseload forecast, the Department of Human Services is directed to calculate any General Fund or Federal Funds savings resulting from a decrease in the TANF caseload below the level assumed in the 2017-19 legislatively adopted budget. As part of its first rebalance report to or request of the Legislature following that calculation, the agency will present a proposal for directing any savings to either increase the TANF grant amount or invest in the JOBS program.

For the Intellectual and Developmental Disabilities (IDD) program, the Subcommittee discussed the need to ensure individuals with IDD receive information about all service setting options. Accordingly, DHS is directed to present to all adults with IDD the option to receive in-home services as described in ORS 427.101(3)b. The Subcommittee also approved the following budget note related to IDD group homes:

Budget Note:

The Department of Human Services will convene a workgroup to review rules and statutes regarding substantiated abuse findings, fines, and enforcement for Intellectual and Developmental Disability (IDD) group homes. The workgroup shall include representation from IDD providers, clients served in the IDD system, employees working in IDD group homes, and other stakeholders. The workgroup shall report

their findings and recommended statutory changes to the appropriate legislative interim policy committees no later than February 1, 2018. The workgroup shall discuss and report on:

- Recommendations for rule or statutory changes to abuse definitions and substantiated abuse findings.
- A review of current enforcement statutes and recommended changes that result in consistent applications of fines across the IDD group home system.
- Recommendations for mandatory minimum fines for substantiated abuse.

The Subcommittee approved funding for the continued development and implementation of an integrated eligibility system, now called the ONE Integrated Eligibility and Medicaid Eligibility (ONE IE & ME) project. This effort will integrate eligibility determinations for DHS programs; Non-MAGI Medicaid, Supplemental Nutrition Assistance Program (SNAP), Temporary Assistance for Needy Families (TANF), and Employment Related Day Care (ERDC); into the OregonONEligibility (ONE) system used by OHA.

While a 2017-19 funding request was always expected, the 2017-19 cost estimate for the project has increased over the budget development timeframe; the current project estimate and approved amount for 2017-19 is \$203,272,716 total funds. (The former estimate for 2017-19 spending was \$132.0 million total funds). This budget includes: state staff costs of \$42.3 million; \$128.2 million for contracted information technology services; \$21.0 million for software costs and hosting charges; \$2.2 million for training; and \$9.5 million for debt service. Cost allocation, contingencies, legacy system integration work, and payments to OHA for its project work are accounted for in these estimates. The state staffing component consists of 113 positions (74.33 FTE) and primarily supports business analytics and training activities; 88 positions (50.83 FTE) are limited duration.

The bulk of the project budget, at \$146.3 million or 72% of 2017-19 costs, is supported by Federal Funds; this is due to enhanced federal funding for the project. Some of that higher match expires on December 31, 2018, but the Medicaid portion at a 90% federal/10% state share does not have a set end date. The current project timeline and updated budget estimates account for these match rates. General Fund supports \$11.5 million of project costs and debt service; the bulk of the state share will be covered by \$45.0 million in proceeds from Article XI-Q bonds.

In SB 5505, the Joint Ways and Means Subcommittee on Capital Construction approved \$34,045,000 Article XI-Q bonds to finance \$33,523,000 of project costs and \$522,000 for costs of issuing the bonds. The Subcommittee also approved additional funding of \$11,477,000 for this project through the repurposing of bond proceeds originally issued for the Oregon Military Department (OMD).

The Joint Legislative Committee on Information Management and Technology (JLCIMT) reviewed the project on May 25, 2017, and recommended incremental, conditional approval of the project and set out detailed next steps in its recommendation, which was adopted. In addition to completion of 26 specific actions, the recommendation requires a minimum of two progress reports to JLCIMT; one in September 2017 and another in February 2018. The agency will also work closely with and regularly report project status to the Office of the State Chief Information Officer (OSCIO) and the Legislative Fiscal Office (LFO) throughout the project's lifecycle. It is likely additional formal reporting may

be required by JCLIMT or interim budget committees, depending on agency progress and any need to address project or budget issues flagged by LFO or OSCIO. The Subcommittee approved the project with the understanding that the funding will be unscheduled until LFO and the Chief Financial Office of the Department of Administrative Services approve rescheduling; agency compliance with the JLCIMT recommendations will be key to making funding available.

Since this project will result in eligibility determinations for multiple programs in both OHA and DHS being done through one system, to perform these determinations most efficiently, eligibility functions (responsibility for the work and staffing) from both agencies will be centralized at DHS. The following budget note was approved by the Subcommittee:

Budget Note:

The Department of Human Services and the Oregon Health Authority are currently planning to centralize eligibility processing at DHS in the fall of 2017. DHS has begun an assessment of current processes and will need 9-12 months to complete a comprehensive assessment and business plan that meets Medicaid requirements. DHS will report to the Interim Joint Committee on Ways and Means by June 30, 2018, and will include in its report a plan to increase jobs in rural Oregon including the option of outsourcing, in order to provide the highest quality, most efficient and cost effective Medicaid enrollment services to Oregonians.

JUDICIAL BRANCH

Judicial Department

The Subcommittee increased General Fund for the Judicial Department by \$600,000, and established four full-time positions (2.00 FTE) for additional workloads associated with an increased number of preliminary hearings anticipated as a result of SB 505. SB 505 requires grand jury proceeding to be recorded. A special purpose appropriation in SB 505 to the Emergency Board for additional costs associated with the measure was reduced by the same amount.

The Subcommittee also established a \$1,200,000 General Fund appropriation to provide a grant to Clackamas County for planning costs associated with a project to replace the county's courthouse. The county must spend at least an equal amount of matching funds for planning costs. The provision of this support does not establish a commitment or expectation for any additional state support for the capital project.

The Subcommittee added Other Funds expenditures to the budget associated with the authorization, in SB 5505, of Article XI-Q bonds for grants and capital construction projects. This limitation will allow the Judicial Department to provide grants to counties for courthouse capital construction projects through the Oregon Courthouse Capital Construction and Improvement Fund (OCCCIF), and pay costs associated with issuing the bonds for both the OCCCIF grants, and for capital construction projects approved in SB 5506. A \$195.2 million Other Funds limitation is established for the OCCCIF, for transfer of \$97.6 million of Article XI-Q proceeds, and an equal amount of county matching funds, for the following two county courthouse replacement projects:

- Multnomah County Courthouse \$185.2 million (including \$92.6 million of bond proceeds) for the Multnomah County Courthouse replacement project. The funds will permit the county to complete construction of the courthouse project. With these moneys, the state will have provided a total of \$125 million of bond proceeds for the project over a three-biennium period.
- Lane County Courthouse \$10 million (including \$5 million of bond proceeds) for the Lane County Courthouse replacement project. These funds will provide support for planning and development of the project. With these moneys, the state will have provided a total of \$6.4 million of bond proceeds for the project over a two-biennium period. The provision of this support does not establish a commitment or expectation for any additional state support for the capital project.

Other Funds expenditures were increased by \$1,235,000 for costs of issuing Article XI-Q bonds for the OCCCIF-supported projects, and for two capital construction projects approved in SB 5506. Proceeds of bonds are used to finance these costs.

Finally, the Subcommittee established a distinct Other Funds expenditure limitation for the State Court Technology Fund (SCTF), and transferred \$17,942,354 from the Operations expenditure limitation to the newly established SCTF expenditure limitation. The SCTF receives revenues from court filing fees, charges for technology services, and the Criminal Fine Account, and its use is restricted to providing support state court electronic systems.

Public Defense Services Commission

The Subcommittee approved a \$1,800,000 increase in General Fund for the Professional Services Account. This appropriation brings total General Fund support for the program to the current service level. The Professional Services Account finances the costs of all trial-level and certain appellate-level public defense services.

LEGISLATIVE BRANCH

Legislative Administration Committee

General Fund of \$5,145,277 for Legislative Administration was approved by the Subcommittee for security enhancements to the Oregon State Capitol. The increased funds include: \$20,000 for a mass communication system, \$528,000 for third party monitoring services, and \$4,597,277 for security cameras and networks, independent distribution facility (network closet) upgrade, safety film installation, garage gate replacement, and other security needs.

The Subcommittee also approved \$906,053 General Fund for debt service on Article XI-Q bonds sold for the Capitol Accessibility, Maintenance, and Safety project. Bonds are scheduled to be sold in spring 2018. In addition, Other Funds expenditure limitation was increased by \$239,358 for costs of issuance on the bonds, which will be paid with bond proceeds.

NATURAL RESOURCES

Department of Agriculture

In the Agricultural Development and Marketing program, the Subcommittee reduced General Fund by \$250,000 due to elimination of a marketing position. This action eliminates one of three permanent full-time positions added to the program during the 2011-13 biennium to increase economic activity in the agriculture sector.

Columbia River Gorge Commission

The Subcommittee added \$24,081 General Fund to the Columbia River Gorge Commission budget to match the amount provided by the State of Washington as required by interstate compact; \$14,686 of the increase is provided for the Joint Expenses Program and the remaining \$9,395 is for Commissioner Expenses.

Department of Environmental Quality

The Subcommittee approved a \$500,000 one-time General Fund appropriation to complete an inventory of non-road diesel engines with the expectation that DEQ would use a third-party contractor to conduct a state-wide and multi-sector inventory of non-road diesel engines currently in use by private and public fleets for the purposes of informing and refining air quality models. This inventory is expected to be completed no later than May 1, 2019. To ensure the survey results are representative of the statewide inventory, data collection shall be conducted using a mix of sampling techniques, including, but not limited to whole fleet inventories (census style counts), representative sampling of fleets by fleet-size, and industry surveying. Results and assumptions should be verified using existing relevant and complementary data, such as fuel use and business asset data collected by county tax assessors. The Department is to consult with interested stakeholders during various phases of the inventory work including, but not limited to, prior to releasing the inventory request-for-proposal and upon the development of preliminary results. The Department shall make the results of this inventory available to interested stakeholders but only in aggregate form.

Department of Fish and Wildlife

The Subcommittee approved three General Fund increases for the Department of Fish and Wildlife (ODFW) totaling \$1,325,000 for several program changes. First, \$425,000 General Fund was added to fund a permanent Natural Resources Specialist 5 position to serve as the Department's Sage Grouse Mitigation Program Coordinator. Approximately \$175,000 of the \$425,000 is for professional services contracts to assist in implementation of the sage grouse mitigation program. Next, \$250,000 General Fund was added to restore and make permanent two positions (1.67 FTE) to work on the Integrated Water Resources Strategy involving water flows necessary to maintain fish habitat and in-stream water rights consultations. In addition, it is expected that the positions would also examine the need for a sediment study of the lower Rogue River. Finally, \$650,000 General Fund was added to restore three of the five permanent full-time positions eliminated from the Western Oregon Stream Program as part of the General Fund reductions taken in HB 5018, the ODFW budget bill. The three positions that were restored work in Clackamas, Roseburg, and Tillamook. Along with the funding for position costs, \$40,839 was added for services and supplies.

The Subcommittee also established a one-time Other Funds expenditure limitation of \$215,000 for the cost of issuance of Article XI-Q General Obligation bonds approved in SB 5505 for repairs and capital improvements at ODFW facilities.

Department of Forestry

The Subcommittee approved a \$57,568 increase in the General Fund appropriation made to the Oregon Department of Forestry (ODF) for the payment of debt service on General Obligation bonds issued for the replacement of a shared facility at Toledo. The Subcommittee also approved an increase in Other Funds expenditure limitation of \$1,114,991 to accommodate the payment of \$79,991 for debt service and \$50,000 in bond issuance costs related to bonds issued for the Toledo facility; the remaining \$985,000 is for the cost of issuance of Certificates of Participation related to the Elliott State Forest.

In addition, the Subcommittee approved the establishment of an Other Funds expenditure limitation for ODF, in the amount of \$100 million, for the payment, from the net proceeds from the sale of Certificates of Participation, of monies to finance the release of all or a portion of the Elliott forest from restrictions resulting from ownership of that forest by the Common School Fund, or to compensate the Common School Fund for the preservation of non-economic benefits of the forest through the imposition, transfer, or sale of restrictions such as easements, use requirements or restrictions, or other methods that preserve non-economic benefits of the forest for the public such as recreation, aesthetics, wildlife or habitat preservation, or other environmental and quality of life considerations.

For the initial work required for the development of a federal Habitat Conservation Plan (HCP), the Subcommittee approved a \$300,000 increase in Other Funds expenditure limitation pursuant to an agreement with the Department of State Lands for the development of the plan. ODF will use this funding to establish four limited duration positions (3.50 FTE) including a project leader, a HCP coordinator, a threatened and endangered species coordinator, and a data manager/analyst to work with federal agencies to develop a Request for Proposal to complete all the technical work needed for completing the HCP. The Department is also expected to apply for a federal grant to help with the cost of developing the Environmental Impact Statement required for completion of the HCP. It is anticipated that the agency will seek additional expenditure limitation once the remaining project costs are better known.

Land Use Board of Appeals

For the Land Use Board of Appeals, the Subcommittee added \$11,650 General Fund to reclassify a position from Executive Support Specialist I to Executive Support Specialist II.

Department of Parks and Recreation

The Subcommittee approved an increase in the Other Funds expenditure limitation for the Oregon Department of Parks and Recreation of \$5,111,682 for the expenditure of lottery bond proceeds for the Oregon Main Street Revitalization program. The funding will be used to provide competitive grants to organizations participating in the Oregon Main Street Network. The program focuses on projects that acquire, rehabilitate, and construct buildings on properties in designated downtown areas and facilitate community revitalization leading to additional private

investment, job creation or retention, expansion or establishment of viable businesses, or creating a stronger tax base. The expenditure limitation increase includes \$111,682 for bond issuance costs.

Department of State Lands

For work related to the Elliott State Forest, the Subcommittee established an Other Funds expenditure limitation of \$3,985,377 and the establishment of a Project Manager 3 position (1.0 FTE). Specifically, \$1,608,930 of the total is for paying costs associated with a custodial forest management contract for the Elliott State Forest. Under the contract, the manager will be responsible for four primary tasks: maintaining road systems for safe public access and fire protection activities; ensuring compliance with all applicable laws; conducting reforestation activities to comply with Oregon's Forest Practices Act; and providing general forest management and oversight. The manager will be the first point of contact for any questions; responsible for identifying problems specific to the property and coordinating with local officials and DSL as necessary; and manage access to the property and coordinate proper disposal of trash and removal of abandoned property.

Other components include \$608,000 for estimated cost of fire patrol assessments to be paid to the Oregon Department of Forestry (ODF) for wildfire protection, \$268,447 for a Project Manager 3 position (1.00 FTE) that will provide general coordination for the Elliott Forest as well as providing project management for the Portland Harbor Superfund Site and Goble cleanup site. Also included is \$1,500,000 for development of a federal Habitat Conservation Plan (HCP) and an Environmental Impact Statement (EIS). The HCP development will be via an agreement with ODF; that agency will lead the collaborative work with other state, federal, and private entities. The initial ODF work is anticipated to cost \$300,000, the remaining \$1,200,000 is to be administratively unscheduled until a better estimate of the total cost to develop the HCP and EIS can be established. ODF anticipates that it will apply for federal grant funding for at least a portion of the cost to develop the EIS.

The Subcommittee approved \$5,000,000 General Fund for the Department of State Lands to deposit into the Portland Harbor Cleanup Fund established in SB 5530; after deposit (payment), the money is available to be spent as Other Funds. In SB 5530, \$3,000,000 in lottery bond proceeds is also allocated for deposit into the Cleanup Fund. To spend the \$8,000,000 total subsequently available, a new \$8,000,000 Other Funds expenditure limitation is established. To pay costs associated with the issuance of the lottery bonds, the Subcommittee approved an increase in Other Funds expenditure limitation of \$57,587.

Monies in the Cleanup Fund are for the coordination and participation in any contracts or agreements relating to or arising out of the Portland Harbor Superfund Site that may include investigation of baseline conditions, investigation of key sediment sites, potential infrastructure needs related to contaminated sediments, development and administration of a comprehensive data management system for the site, satisfaction of obligations under any settlement or administrative order, work required by the United States Environmental Protection Agency in connection with the site, and other activities directly related to minimizing the state's liability for costs related to the Portland Harbor Superfund Site.

Water Resources Department

The Subcommittee approved a General Fund appropriation of \$333,677 for the Water Resources Department (WRD) to fund two Assistant Watermaster positions and an Office Specialist position in Umatilla County, in the Pendleton and Milton-Freewater offices. The former Umatilla

County positions were authorized in the agency's primary budget bill (SB 5542) using Other Funds expenditure limitation of \$433,677. This action assumed Umatilla County would be covering the cost of the positions via contract with WRD. However, available county resources are projected to be able to provide only \$100,000 of this amount, so General Fund will cover the remaining cost. To complete the fundshift, the Subcommittee also approved a \$333,677 reduction in Other Funds expenditure limitation.

To support pilot programs in several locations throughout the state, the Subcommittee approved an increase of \$203,870 General Fund and the establishment of a limited duration, Natural Resource Specialist 4 position (1.00 FTE). The Department was allocated \$750,000 in lottery bond proceeds during the 2015-17 biennium to make grants and provide technical assistance to local governments to establish place-based water resource planning pilot programs. Of that grant funding, \$600,000 is carried forward into the 2017-19 biennium; \$56,000 of that amount remains unobligated. The position authorized by the Subcommittee is a continuation of the limited duration position that was established in the prior biennium to assist in the administration of the program and the distribution of the grant funding.

The Subcommittee approved an increase of \$1,547,235 Other Funds expenditure limitation for making grants, loans, or providing technical assistance for feasibility studies, and for the payment of bond issuance costs from lottery bond sale proceeds deposited into the Water Conservation, Reuse, and Storage Investment Fund. Of the amount allocated to the Fund, \$47,235 is for the payment of bond issuance costs.

For water supply projects, the Subcommittee approved a total increase of \$21,075,301 Other Funds expenditure limitation for making grants, loans, and paying the cost of bond issuance from lottery bond proceeds deposited into the Water Supply Development Fund established under section 3, chapter 784, Oregon Laws 2013. At \$15,000,000, the bulk of the additional limitation provided for the expenditure of net bond proceeds allocated to the fund is for Water Supply Development grants and loans to evaluate, plan, and develop in-stream and out-of-stream water development projects that repair or replace infrastructure to increase the efficiency of water use; provide new or expanded water storage; improve or alter operations of existing water storage facilities in connection with newly developed water; create new, expanded, improved, or altered water distribution, conveyance, or delivery systems in connection with newly developed water; allocate federally stored water; promote water reuse or conservation; provide streamflow protection or restoration; provide for water management or measurement in connection with newly developed water; and, determine seasonally varying flows in connection with newly developed water. To pay for bond issuance costs, \$375,301 Other Funds expenditure limitation is needed.

The remaining expenditure limitation approved by the Subcommittee is for three specific projects that, while comporting to the other requirements of grants made from the Water Supply Development Fund, are not subject to any application process, public benefit scoring, or ranking. The projects and amounts are:

- City of Carlton, Panther Creek Reservoir sediment reduction and water storage capacity increase project \$2,500,000
- City of Carlton, Finished water supply line loss reduction project \$2,000,000
- Santiam Water Control District, Mill Creek Corporate Center irrigation conversion and efficiency project \$1,200,000

PUBLIC SAFETY

Department of Corrections

To purchase two new transport buses to replace vehicles at the end of their service life, the Subcommittee approved a one-time appropriation of \$708,788 General Fund in the Department of Corrections' Operations Division.

The Subcommittee approved an increase in Other Funds expenditure limitation of \$721,466 for cost of issuance of \$39,215,000 in Article XI-Q bonds authorized in SB 5506 for the Department of Corrections' deferred maintenance program and for technology infrastructure upgrades. Bonds will be issued in May 2018 and in March 2019.

The agency's General Fund appropriation for debt service was increased by \$1,926,252 for new debt service estimated to be paid in 2017-19. Debt service for bonds issued in 2017-19 is estimated to be \$7,616,448 General Fund in 2019-21.

Oregon Department of Justice

The Subcommittee approved \$16,573,792 Other Funds expenditure limitation for project costs, which is to be financed with \$16,267,633 of Article XI-Q bonds approved in SB 5505 and \$306,159 in bond proceeds that were authorized and issued during the 2015-17 biennium but remained unexpended. The Subcommittee also approved \$32,136,210 Federal Funds expenditure limitation and the establishment of 32 permanent full-time positions (23.81 FTE). This includes personal services of \$5.8 million and services and supplies of \$43.0 million. The amount for services and supplies includes \$35.8 million total funds of contractor payments for: project management, including organization change management services; implementation; independent quality assurance; and independent verification and validation.

Unless otherwise approved by the Legislature or the Emergency Board, the positions budgeted for the project are established as permanent full-time under the following conditions: (a) the positions will be abolished on or before the completion of the project; (b) the positions are to remain in the CSEAS program (i.e., CSEAS summary cross reference) and may not be transferred to any other program or used for any purpose other than the development of the CSEAS project; and (c) the positions may not be included in any permanent finance plan action.

Other Funds expenditure limitation of \$317,367 is included for the cost of issuance of the bonds. The Subcommittee appropriated \$3,391,920 in additional General Fund Debt Service to support repayment of Article XI-Q General Obligation bond proceeds approved in SB 5505.

The Subcommittee approved \$6,916,041 Other Funds expenditure limitation and 35 permanent full-time positions (30.80 FTE) for the Civil Enforcement Division - Child Advocacy Section to represent Child Welfare caseworkers in court and provide full access to legal representation, legal counsel, legal advice, litigation support, and training. The revenue to support this package was approved in SB 5526, the primary budget bill for the Department of Human Services (DHS). DHS will be billed by DOJ no more than \$6.9 million for the increase in juvenile dependency workload using DOJ's traditional fee-for-service billing model. DOJ will also provide DHS with a monthly billing summary of the legal work performed. DOJ has committed to tracking quality assurance measures, including outcome measures.

Statewide implementation will be through a three-phase approach across all 36 counties: Phase-I will be completed by January 1, 2018 for: Benton; Coos; Gilliam; Grant; Hood River; Josephine; Lane; Lincoln; Linn; Morrow; Polk; Sherman; Tillamook; Wasco; and Wheeler Counties. Phase-II will be completed by July 1, 2018 for: Columbia; Crook; Deschutes; Douglas; Harney; Jackson; Jefferson; Klamath, Lake; Malheur; Umatilla; and Yamhill counties. Phase-III will be completed by January 1, 2019 for: Baker; Clackamas; Clatsop; Curry; Marion; Multnomah; Union; Washington; and Wallowa counties. The final implementation schedule, however, may change depending upon the needs of a specific county. Both DOJ and DHS will work collaboratively with county District Attorneys to ensure juvenile dependency cases are handled in a consistent and coordinated manner with as much continuity as possible throughout the legal proceedings.

This investment in legal services was, in part, the result of work completed by the Task Force on Legal Representation in Childhood Dependency, which was established by SB 222 (2015). While, due to limited General Fund resources, the Legislature was unable to fund most Task Force recommendations, the affected state agencies and legal partners are committed to continuing to work on system improvements. In recognition of this commitment, the Subcommittee approved the following budget note:

Budget Note:

The Department of Human Services, Department of Justice, Oregon Judicial Department, and Public Defense Services Commission shall work collaboratively, at both the state and local levels, to solicit input on, develop, and implement strategies to improve the effectiveness and efficiency of Oregon's juvenile dependency systems and to determine the appropriate level of legal services. Potential strategies should include standardizing forms, streamlining processes, conforming practices, and adopting administrative or court rules. The agencies are expected to identify and begin implementing strategies no later than July 1, 2018. Options for providing more effective and cost-efficient legal and other services should also be reviewed and analyzed. The agencies will submit a joint report on the progress of these efforts to the Interim Joint Committee on Ways and Means or the Emergency Board by October 2018. In addition, each agency shall include an update, in its budget presentation to the Joint Committee on Ways and Means during the 2019 session, on its specific roles, activities, strategies, and costs to improve the effectiveness and efficiency of Oregon's juvenile dependency system.

In addition, the Legislature, under separate legislation (HB 3470), extended the sunset on the provision authorizing DHS to appear as a party in a juvenile court proceeding without appearance of an Attorney General from June 30, 2018 to June 30, 2020 to accommodate the planned implementation schedule.

The Department of Administrative Services is directed to unschedule \$4.0 million of the General Fund in the DHS budget and \$4.0 million of the Other Funds expenditure limitation in the DOJ budget pending demonstration to the Legislative Fiscal Office that the work performed, billing, reporting, and communication between the agencies is consistent with the budget cap, implementation schedule, and service level expectations for the caseworker legal representation program.

For SB 243, the Subcommittee approved implementation costs of \$123,932 Other Funds and established one permanent part-time Assistant Attorney General position (0.38 FTE) in DOJ's Civil Enforcement Division. The Division provides services to train caseworkers and certifiers on the new legal standard of abuse, advises Department of Human Services (DHS) in the preparation and adoption of administrative rules, as well as child protective services investigations, confidentiality laws, and release of records. The Division also provides advice and legal representation to DHS in all administrative appeals of those investigations and related certification actions for certified foster homes. The revenue source to fund this expense is legal service charges billed to DHS. The roll-up costs are estimated to be \$89,084 Other Funds and one position (0.25 FTE) for the 2019-21 biennium.

The Subcommittee approved \$500,000 General Fund to support Community Assessment Centers, as a one-time increase, in order to provide child abuse medical assessments. The funding will be administered through the Oregon Department of Justice, Crime Victims Services Division, as pass through funds distributed to the statewide Community Assessment Centers network association, which will ensure equitable distribution.

To support the Oregon Crime Victims Law Center, the Subcommittee also appropriated \$175,000 General Fund as a one-time increase. This will bring total funding for the Law Center from the Department of Justice to \$554,559, including \$504,599 General Fund and \$50,000 Other Funds; the latter is from the renewal of a state grant funded from punitive damage awards.

Oregon Military Department

The Subcommittee approved an increase in Other Funds expenditure limitation of \$448,244 for cost of issuance of \$23,730,000 in Article XI-Q bonds authorized in SB 5506 for three Regional Armory Emergency Enhancement projects in Salem, Newport, and Coos Bay; an Armory Service Life Extension project at the Grants Pass armory; and to re-issue bonds for the Regional Training Institute and Youth Challenge capital construction projects in 2017-19. Bonds are planned to be issued in October 2017, and in March 2019.

The agency's General Fund appropriation for debt service was decreased by \$378,344 for debt service estimated to be paid in 2017-19 due to anticipated debt service savings. Debt service in 2019-21 for bonds issued in 2017-19 is estimated to be \$4,305,134 General Funds.

The Subcommittee approved a one-time appropriation of \$1,000,000 General Fund for construction of or repairs to the Oregon Military Museum at Camp Withycombe in Clackamas, Oregon.

To operationalize the provisions of HB 2687, the Subcommittee increased Other Funds expenditure limitation in the Oregon Military Department, Office of Emergency Management by \$5,000,000 to capitalize the Resiliency Grant Fund, and increased Other Funds expenditure limitation by \$70,000 to pay for the cost of bond issuance. Other Funds limitation is funded by the sale of Article XI-Q bonds authorized in SB 5506. The Subcommittee added \$181,178 General Fund and increased Federal Funds expenditure limitation by \$181,178 and approved two permanent positions (2.00 FTE) to administer the program and the grant-making process.

Department of Public Safety Standards and Training

The Department of Public Safety Standards and Training's Federal Funds expenditure limitation was increased by \$469,566 to allow the expenditure of grant funds from the federal Assistance to Firefighters grant program on a new mobile fire training unit, to replace equipment at the end of its service life.

Oregon State Police

The Subcommittee increased Other Funds expenditure limitation in the Patrol Division by \$2,521,711 to support the addition of six troopers and one sergeant (7.00 FTE) in the Capitol Mall Security Unit.

The Subcommittee approved \$6,230,000 General Fund and established twenty sworn positions (18.32 FTE) to increase highway patrol coverage statewide, and to provide additional drug enforcement detectives in central and southern Oregon counties.

Oregon Youth Authority

To continue the installation of video monitoring systems to supplement the Oregon Youth Authority's sexual abuse prevention, detection, and response efforts for adherence to the US Prison Rape Elimination Act of 2003 (PREA), the Subcommittee approved a one-time appropriation of \$771,000 General Fund.

The Subcommittee approved an increase in Other Funds expenditure limitation of \$676,086 for cost of issuance of \$39,995,000 in Article XI-Q bonds authorized in SB 5506 to remodel five living unit cottages at the MacLaren Youth Correctional Facility, to remodel two dormitory spaces at the Rogue Valley Youth Correctional Facility, and to undertake deferred maintenance projects in 2017-19. Bonds are planned to be issued in May 2018 and in March 2019.

The agency's General Fund appropriation for debt service was increased by \$1,695,236 for new debt service estimated to be paid in 2017-19. Debt service for bonds issued in 2017-19 is estimated to be \$6,104,546 General Fund in 2019-21.

TRANSPORTATION

Department of Transportation

Other Funds expenditure limitation for the Oregon Department of Transportation (ODOT) for the 2017-19 biennium is decreased by \$406,813 as an adjustment to Central Services to account for the transfer of positions from ODOT to the Office of the State Chief Information Officer.

The Subcommittee approved an increase in Other Funds expenditure limitation in ODOT's Transportation Program Development section of \$30 million in lottery bond proceeds for ConnectOregon VII. In addition, the Other Funds expenditure limitation is increased by \$433,693 for cost of issuance expenses. There is no debt service in the 2017-19 biennium as the bonds will not be sold until the spring of 2019.

The Subcommittee approved an increase in Other Funds expenditure limitation in ODOT's Public Transit Program of \$5 million in lottery bond proceeds for the Lane Transit District's expansion of the EmX Bus Rapid Transit network. In addition, the limitation is increased by \$119,541 for cost of issuance expenses. There is no debt service in the 2017-19 biennium as the bonds will not be sold until the spring of 2019.

The Subcommittee approved an increase in Other Funds expenditure limitation in ODOT's Local Government Program of \$2 million in lottery bond proceeds for City of Portland SW Capitol Highway safety improvements. In addition, the Other Funds expenditure limitation is increased by \$50,587 for cost of issuance expenses. There is no debt service in the 2017-19 biennium as the bonds will not be sold until the spring of 2019.

Adjustments to 2015-17 Budgets

Commission on Judicial Fitness and Disability

The Subcommittee increased the 2015-17 biennium General Fund appropriation for extraordinary expenses by \$35,000 to fund costs incurred for the investigation and prosecution of cases of judicial misconduct.

Oregon Department of Transportation

Other Funds expenditure limitation for the Oregon Department of Transportation for the 2015-17 biennium was increased by \$45.5 million for Highway Division programs for costs associated with winter storms, implementation of an ADA-related settlement agreement, and for increased project payout.

Federal Funds expenditure limitation for the Oregon Department of Transportation for the 2015-17 biennium was increased by \$8.1 million to complete commitments carried over from the 2013-15 biennium.

HB 3350 B BUDGET REPORT and MEASURE SUMMARY

Carrier: Sen. Frederick

Joint Committee On Ways and Means

Action Date: 06/28/17

Action: Do pass the B-Eng bill.

Senate Vote

Yeas: 10 - Devlin, Frederick, Girod, Johnson, Manning Jr, Monroe, Roblan, Steiner Hayward, Thomsen, Winters

Nays: 2 - DeBoer, Hansell

House Vote

Yeas: 11 - Gomberg, Holvey, Huffman, McLane, Nathanson, Rayfield, Smith G, Smith Warner, Stark, Whisnant, Williamson

Prepared By: Lisa Pearson, Department of Administrative Services

Reviewed By: Matt Stayner, Legislative Fiscal Office

Parks and Recreation Department 2017-19

Budget Summary	2015-17 Legislatively Approved Budget Cu		 17-19 Service Level	Cor	017-19 mmittee nmendation	Committee Change from 2015-17 Leg. Approved			
						\$	Change	% Change	
General Fund	Ś	-	\$ *	\$	218,894	\$	218,894	100.0%	
Total	\$	-	\$ _	\$	218,894	\$	218,894	100.0%	
Position Summary									
Authorized Positions		0	0		1		1		
Full-time Equivalent (FTE) positions		0.00	0.00		0.88		0.88		

Summary of Revenue Changes

House Bill 3350 appropriates \$218,894 General Fund to the Oregon Parks and Recreation Department (OPRD) for staffing costs that result from the bill.

Summary of Education Subcommittee Action

House Bill 3350 establishes the Office of Outdoor Recreation within OPRD. It appropriates \$218,894 General Fund for the 2017-19 biennium and establishes one Principal Executive Manager E position (0.88 FTE). The position will function as the Associate Director of Outdoor Recreation to supervise the office and to consult with outdoor recreation representatives. The bill charges the Office of Outdoor Recreation with a variety of responsibilities including:

- Coordinating outdoor recreation policy.
- Assisting in developing or updating the outdoor recreation management strategies of the department.
- Coordinating with the Oregon Tourism Commission and Travel Information Council.
- Serving as a clearinghouse and information center for outdoor recreation stakeholders.
- Developing data, independently or through contracts with appropriate public or private agencies, on the social, economic, and resource impacts of outdoor recreation in this state.
- Promoting the health and social benefits of outdoor recreation in coordination with other related state programs and initiatives.

DETAIL OF JOINT COMMITTEE ON WAYS AND MEANS ACTION

Oregon Parks and Recreation Department

Lisa Pearson -- 503-373-7501

					0	THER FUNDS		FEC	ERAL FUNDS		TOTAL		
DESCRIPTION	GENERAL FUND		LOTTERY FUNDS			TED NONLIMITED		LIMITED	NONLIMITED		ALL FUNDS	POS	FTE
SUBCOMMITTEE ADJUSTMENTS (from CSL)													
SCR 100 - Director's Office													
Personal Services	\$	191,225	\$	- \$		- \$	- 5	;	- \$	- \$	191,225	1	0.88
Services and Supplies	\$	27,669	\$	- \$		- \$	- 5	,	- \$	- \$	27,669		
TOTAL ADJUSTMENTS	\$	218,894	\$	- \$		- \$	- 5		- \$	- \$	218,894	1	88.0
SUBCOMMITTEE RECOMMENDATION	\$	218,894	\$	- \$		- \$	- 5	;	- \$	- \$	218,894	1	0.88

Legislative Fiscal Office

900 Court St. NE, Rm. H-178 Salem, OR 97301 503-986-1828



Ken Rocco Legislative Fiscal Officer

Summary of Emergency Board Action

December 2016

The Legislative Emergency Board met on December 14, 2016 and considered an agenda of 34 items. The Emergency Board approved five allocations from the Emergency Fund, including one from a reservation established at the Board's September 2016 meeting. Five allocations from special purpose appropriations made to the Emergency Board were approved. The Board also approved a request made by the Legislative Fiscal Office to consolidate all unallocated special purpose appropriations into the Emergency Fund. Typically, special purpose appropriations not used by a specified date become available for any purpose allowed by the Emergency Board. The unused amounts are consolidated for ease of access during the next legislative session. After the Emergency Board actions in December, the unallocated Emergency Fund balance (including the \$7.7 million in transferred unused special purpose appropriations) is \$28.3 million.

The agenda included 11 items that requested additional 2015-17 biennium authority to spend Lottery Funds, Other Funds, and Federal Funds. The Emergency Board approved expenditure limitation increases of approximately \$381 million Other Funds (\$339 million for the Oregon Health Authority rebalance), \$8.1 million Federal Funds, and \$0.3 million Lottery Funds. The Emergency Board also authorized the establishment of six permanent positions (11.18 FTE).

The agenda included ten agency reports which the Emergency Board acknowledged receiving. The Emergency Board also heard 4 requests for the submission of federal grant applications, all of which were approved.

The following is a summary of significant Emergency Board actions taken at the December 2016 meeting:

EDUCATION

- Allocated \$2,058,554 from a reservation established within the Emergency Fund for the Department of Education to be distributed to school districts and Education Service Districts for the costs related to testing for elevated levels of lead in water fixtures which are used for drinking, food preparation, and other uses leading to human consumption.
- Allocated \$1,414,193 from the Emergency Fund to the Higher Education Coordinating Commission for a grant to Portland Community College for completion of the final five quarters of the program for former nursing students of the ITT Technical Institute in Portland.
- Approved, retroactively, the submission of a federal grant application by the Department of Education to the U.S. Department of Education for an Enhanced Assistance Grant to develop an

- alternative science assessment for students with severe cognitive disabilities; the agency was notified that it did not receive the grant after submitting the request to the Emergency Board.
- Increased the Other Funds expenditure limitation for the Teacher Standards and Practice Commission by \$358,049 for increased fingerprinting, legal, and credit card related costs.

HUMAN SERVICES

 Allocated \$10,624,903 from a special purpose appropriation made to the Emergency Board to the Department of Human Services for caseload costs or other budget challenges, increased the agency's Other Funds expenditure limitation by \$6,706,289, increased the Federal Funds expenditure limitation by \$226,939, and authorized the establishment of one permanent

- position (0.25 FTE) to rebalance the Department's 2015-17 budget.
- Allocated \$29,375,097 from a special purpose appropriation made to the Emergency Board to the Oregon Health Authority for caseload costs or other budget challenges, increased the agency's Other Funds expenditure limitation by \$338,848,484, approved other transfers between appropriations and expenditure limitations, with the understanding that the Department of Administrative Services will unschedule \$751,500,655 Federal Funds limitation, and authorized the establishment of five permanent positions (10.93 FTE) to rebalance the agency's 2015-17 budget.
- Allocated \$659,392 from the Emergency Fund to the Department of Administrative Services for distribution to the University of Oregon, Lane Community College, and the Lane County Health Department for expenses incurred as a result of the meningitis vaccination program in Lane County.
- Acknowledged receipt of a report from the Oregon Health Authority on the new behavioral health investments.
- Acknowledged receipt of a report from the Department of Human Services on program sustainability options and actions.

PUBLIC SAFETY and JUDICIAL BRANCH

- Allocated \$596,000 from the Emergency Fund to the Department of Public Safety Standards and Training to pay for emergency repairs to fire life safety systems, and deferred consideration of a request to fund additional training classes until the 2017 legislative session.
- Increased the Other Funds expenditure limitation for the Department of Justice by \$1,804,679 and the Federal Funds expenditure limitation by \$5,647,521 for the Child Support Enforcement Automated System (CSEAS) project to cover expenditures through June 2017.
- Approved, retroactively, the submission of a federal grant application by the Department of Justice to the U.S. Department of Justice and increased the Federal Funds expenditure limitation by \$1,342,520 for expenses related to the Umpqua Community College shooting incident.
- Approved, retroactively, the submission of a federal grant application by the Department of

- Public Safety Standards and Training to the U.S. Department of Homeland Security in the amount of \$500,000 for the purchase of a mobile fire training unit.
- Acknowledged receipt of a report from the Department of Corrections on female and male prison population trends and system bed capacity.
- Allocated \$2,000,000 from a special purpose appropriation made to the Emergency Board to the Department of Corrections to reduce isolation and improve the care of seriously mentally ill adults in custody in the Behavioral Health Unit at the Oregon State Penitentiary.
- Denied a request by the Department of Corrections for an allocation of \$3,800,000 from the Emergency Fund to reactivate the Oregon State Penitentiary Minimum Security Facility by June 2017 in order to provide a second women's prison to accommodate the current prison population and the anticipated population growth reflected in the October 2016 prison population forecast.
- Allocated \$4,055,962 from the Emergency Fund to the Public Defense Services Commission for trial-level public defense costs.
- Acknowledged receipt of a report from the Public Defense Services Commission on compensation plan changes.
- Acknowledged receipt of a report from the Judicial Department on potential courthouse capital construction project funding requests.

NATURAL RESOURCES

- Acknowledged receipt of a report from the Department of Forestry on the 2016 fire season, allocated \$1,768,628 from a special purpose appropriation made to the Emergency Board for fire severity, increased the Other Funds expenditure limitation by \$10,178,762 for the processing of payments for fire season costs, and recommended that General Fund appropriations of \$6,791,209 for large fire costs, \$333,568 for interest expenses, and \$532,278 for district deductible costs be included in an early 2017 session budget rebalance bill.
- Increased the Federal Funds expenditure limitation for the Parks and Recreation Department by \$500,000 for a grant to the Southern Oregon Land Conservancy.

- Increased the Other Funds expenditure limitation for the Parks and Recreation Department by \$865,953 and the Lottery Funds expenditure limitation by \$288,651 for the expenditure of funds to pay for the repair of damages due to December 2015 storm events.
- Increased the Other Funds expenditure limitation for the Department of State Lands by \$3,709,000 for ongoing legal and professional services costs related to the Portland Harbor Superfund Site.
- Approved, retroactively, the submission of a federal grant application by the Department of Geology and Mineral Industries to the U.S. Geologic Survey in the amount of \$162,818 for the collection of LIDAR data in the Upper John Day area.
- Increased the Other Funds expenditure limitation for the Oregon Watershed Enhancement Board by \$65,000 for a grant to Tillamook County.

ECONOMIC and COMMUNITY DEVELOPMENT

 Increased the Federal Funds expenditure limitation for the Oregon Business Development Department by \$421,875 for the State Trade Expansion program.

TRANSPORTATION

Approved the transfer of \$180,000,000 in excess
 Other Funds expenditure limitations from the
 Department of Transportation's Bridge and Local
 Government programs to the Preservation,
 Safety/Operations, and Modernization programs
 to meet the agency's projected expenditure
 limitation needs for the Statewide Transportation
 Improvement Program.

.CONSUMER and BUSINESS SERVICES

 Acknowledged receipt of a report from the Department of Consumer and Business Services on workers' compensation premium assessment rates.

ADMINISTRATION

- Allocated \$324,782 from a special purpose appropriation made to the Emergency Board to the Secretary of State for payments to counties for the costs associated with maintaining voter registration records.
- Approved the transfer of \$5,750,000 Other Funds expenditure limitation from the Department of Administrative Services' Enterprise Technology Services to the Office of the State Chief Information Officer, increased the Other Funds expenditure limitation for the Office of the State Chief Information Officer by \$6,975,000, and increased the Other Funds expenditure limitation by \$11,501,225 for Enterprise Technology Services for expenditures related to the consolidation of IT security functions, costs of implementing a new telephone system, and accommodating growth in data storage and licensing costs at the state data center.
- Acknowledged receipt of a report from the Department of Administrative Services on compensation plan changes.
- Acknowledged receipt of a report from the Department of Administrative Services on the status of the information technology procurement management program.
- Acknowledged receipt of a report from the Department of Revenue on the Property Valuation System.

LEGISLATIVE BRANCH

 Approved the transfer of \$7,693,230 from unallocated balances of special purpose appropriations made to the Emergency Board to the Emergency Fund legal citation resulting in an Emergency Fund ending balance of \$28,258,206.

	Agency	Full Committe
	Requests	Action
eneral Purpose Emergency Fund		
Appropriation (after 2016 Session adjustments)	32,000,000	32,000,00
Allocations to date	(2,650,923)	(2,650,92
Unallocated Balance	29,349,077	29,349,0
Reservations (within General Purpose)	5,000,000	5,000,0
Reservations allocated to date	0	
Unallocated Reservations	5,000,000	5,000,0
# December 2016 Requests - General Purpose		
5 Public Defense Services Department - Trial Level Public Defense Costs	(4,055,962)	(4,055,9
7 Department of Education - Lead Testing in School Water Systems (from Reservation)	(5,000,000)	(2,058,5
9 Higher Education Coordinating Commission - Nursing Student Program at Portland Community College	(1,589,193)	(1,414,1
10 Department of Human Services - 2015-17 Budget Rebalance	(13,072,892)	, , , , , , , , , , , , , , , , , , ,
12 Oregon Health Authority - 2015-17 Budget Rebalance	(38,597,132)	
13 Oregon Health Authority - University of Oregon Meningitis Outbreak (Department of Administrative Services)	, 0	(659,3
15 Department of Public Safety Standards and Training - Life Safety Systems Emergency Repairs	0	(596,0
21 Department of Corrections - Re-activating Oregon State Penitentiary Minimum Facility for Women Immates	(3,824,977)	
27 Department of Forestry - 2016 Fire Season Costs and Insurance (see SPA)	(12,083,999)	
37 Legislative Fiscal Office - Transfer of Unused Special Purpose Appropriation to Emergency Fund	7,693,230	7,693,2
Total Requests - General Purpose	(70,530,925)	(1,090,8
General Purpose Unallocated/Unreserved Balance after 12/2016	(41,181,848)	28,258,2
pecial Purpose Appropriations - Agency Specific (after 2016 Session actions)	63,255,445	63,255,4
Allocations/Transfers to Date	(11,468,805)	(11,468,8
Unallocated Balance	51,786,640	51,786,6
# December 2016 Requests - Special Purpose Appropriations - Agency Specific		
1 Secretary of State - Voter Registration Record Costs	(324,782)	(324,7
10 Department of Human Services - 2015-17 Budget Rebalance	0	(10,624,9
12 Oregon Health Authority - 2015-17 Budget Rebalance	0	(29,375,0
20 Department of Corrections - Behavioral Health Unit	(2,000,000)	(2,000,0
27 Department of Forestry - 2016 Fire Season Costs and Insurance (see General Purpose)	(1,768,628)	(1,768,6
37 Legislative Fiscal Office - Transfer of Unused Special Purpose Appropriation to Emergency Fund	(7,693,230)	(7,693,2
Total Requests - Special Purpose - Agency Specific	(11,786,640)	(51,786,6
Special Purpose - Agency Specific - Unallocated Balance after 12/2016	40,000,000	of a constraint

Legislative Fiscal Office

Legislative Fiscal Office

900 Court St. NE, Rm. H-178 Salem, OR 97301 503-986-1828



Ken Rocco Legislative Fiscal Officer

Summary of Emergency Board Action

September 2016

The Legislative Emergency Board met on September 23, 2016 and considered an agenda of 40 items. The Emergency Board approved one allocation from the general purpose Emergency Fund and established a new reservation within the general purpose Emergency Fund in the amount of \$5 million. No allocations from special purpose appropriations made to the Emergency Board were requested. Additional details on these actions are described below. After the Emergency Board actions, the unallocated and unreserved balance in the general purpose Emergency Fund is \$24.3 million. An additional \$51.8 million remains in various special purpose appropriations, including \$40 million for caseload costs or other unbudgeted expenses of the Oregon Health Authority and the Department of Human Services. Unused special purpose appropriations become available for any lawful use by the Emergency Board on December 1, 2016.

The agenda included 16 items that requested additional 2015-17 biennium authority to spend Other Funds and Federal Funds. The Emergency Board approved expenditure limitation increases of approximately \$10.6 million Other Funds and \$4.2 million Federal Funds. The Emergency Board also authorized the establishment of 23 positions (10.59 FTE) and the extension of five currently existing positions (2.10 FTE).

The agenda also included nine agency reports which the Emergency Board acknowledged receiving. The Emergency Board heard 14 requests for the submission of federal grant applications (10 of which were on a consent agenda).

The following is a summary of significant Emergency Board actions taken at the September 2016 meeting:

EDUCATION

- Established a reservation of \$5 million within the general purpose Emergency Fund for the Department of Education to be distributed to school districts and Education Service Districts for the costs related to testing for elevated levels of lead in water fixtures which are used for drinking, food preparation, and other uses leading to human consumption. The distribution is anticipated to be made at the December 2016 meeting of the Emergency Board after data on the number of tests submitted is collected.
- Approved, retroactively, the submission of a federal grant application by the Higher Education Coordinating Commission to the U.S. Department of Labor in the amount of \$1,010,000 to improve Information Technology services to dislocated workers.

 Approved, retroactively, the submission of a federal grant application by the Higher Education Coordinating Commission to the U.S. Department of Labor in the amount of \$3,200,000 to grow and diversify opportunities for apprenticeship programs.

.HUMAN SERVICES

- Approved, retroactively, the submission of a federal grant application by the Department of Human Services to the U.S. Department of Education in the amount of up to \$5,000,000 over five years to help prepare students with disabilities for postsecondary education and competitive integrated employment.
- Approved, retroactively, the submission of a federal grant application by the Oregon Health Authority to the Centers for Disease Control and Prevention in the amount of up to \$3,000,000

- over three years to supplement the existing currently funded Prescription Drug Overdose Prevention for States Grant.
- Approved the submission of a federal grant application by the Oregon Health Authority to the U. S. Department of Agriculture in the amount of \$7,500,000 to update the Oregon Women, Infants, and Children program information technology platform.

PUBLIC SAFETY and JUDICIAL BRANCH

- Acknowledged receipt of a report by the Department of Corrections on female and male population trends and system bed capacity.
- Increased the Federal Funds expenditure limitation for the Department of Justice by \$824,282 for the Child Support Enforcement Automated System (CSEAS) project to cover expenditures through December 2016.
- Increased the Other Funds expenditure limitation for the Department of Justice by \$7,189,961 for various agency costs and approved the transfer of \$1,500,000 Other Funds expenditure limitation from the Crime Victims' Services Division to the Civil Enforcement Division, and authorized the establishment of four limited duration positions (1.50 FTE) for the General Counsel Division.
- Approved, retroactively, the submission of a federal grant application by the Department of Justice to the U.S. Department of Justice in the amount of \$1,000,000 for improving outcomes for child and youth victims of sex and labor trafficking.
- Increased the Federal Funds expenditure limitation for the Department of Public Safety Standards and Training by \$390,592 for expenditure of a grant award from the federal Assistance to Firefighters Grant Program.
- Allocated \$100,000 from the Emergency Fund to the Military Department to capitalize the Fuel Storage Facility Compatibility Fund.
- Acknowledged receipt of a report by the Judicial Department on compensation plan changes.
- Approved, retroactively, the submission of a federal grant application by the Judicial Department to the U.S. Department of Health and Human Services in the amount of \$500,000 per year for a five-year term to support activities to help meet the requirements of the Indian Child Welfare Act.

NATURAL RESOURCES

- Acknowledged receipt of report by the Department of Forestry on the 2016 fire season.
- Approved, retroactively, the submission of a federal grant application by the Department of Geology and Mineral Industries to the Federal Emergency Management Agency in the amount of \$972,670 for LIDAR acquisition, geologic hazard mapping, risk assessments, and outreach activities.
- Approved the submission of a federal grant application by the Department of Geology and Mineral Industries to the U.S. Geological Survey in the amount of \$300,000 for the 2017 State Geological Survey project.
- Increased the Federal Funds expenditure limitation for the Department of Geology and Mineral Industries by \$1,400,000 for increased LIDAR program work through federal grants and contracts for services and authorized the establishment of one limited duration position (0.38 FTE) to assist with FEMA Cooperating Technical Partners grants.
- Increased the Federal Funds expenditure limitation for the Department of State Lands by \$329,000 to implement a grant award received from the National Oceanic and Atmospheric Administration for the remodeling of the Estuarine and Coastal Sciences Laboratory.
- Increased the Other Funds expenditure limitation for the Department of State Lands by \$118,000 to implement the initial portion of an integrated assessment grant from the University of Michigan for a land use and zoning analysis for lands within the Coos Bay Estuary Management Plan.
- Approved, retroactively, the submission of a federal grant application by the Parks and Recreation Department to the U.S. Bureau of Land Management in the amount of \$20,000 for costs associated with a position to digitize archeological site forms and a position associated with the management of cultural resources.
- Acknowledged receipt of a report by the Parks and Recreation Department on workgroup recommendations for allowing all-terrain vehicle operation on state highways.

ECONOMIC and COMMUNITY DEVELOPMENT

 Increased the Other Funds expenditure limitation for the Housing and Community Services
 Department by \$1,286,569 and authorized the

- establishment of 17 limited duration positions (8.25 FTE) for administration of Hardest Hit Funding awarded by the U.S. Department of the Treasury.
- Approved, retroactively, the submission of a federal grant application by the Department of Veterans' Affairs to the U.S. Department of Veterans' Affairs in the amount of up to \$500,000 for transportation of veterans in highly rural areas to medical appointments; and increased the Federal Funds expenditure limitation by \$500,000 to accommodate award of the grant, with the understanding the Department of Administrative Services will unschedule the limitation increase until the agency is notified that its application for the grant has been successful.
- Approved the submission of a federal grant application by the Department of Veterans' Affairs to the U.S. Department of Veterans' Affairs in the amount of up to \$150,000 for hiring and retention of nursing staff at State Veteran's Homes; increased the Federal Funds expenditure limitation by \$150,000; and increased the Other Funds expenditure limitation by \$150,000 to accommodate award of the grant and required state match, with the understanding the Department of Administrative Services will unschedule the limitation increases until the agency is notified that its application for the grant has been successful.

TRANSPORTATION

- Approved the submission of a federal grant application by the Department of Transportation to the Federal Railroad Administration in the amount of up to \$1,200,000 to install a Positive Train Control system on state-owned passenger trains.
- Approved, retroactively, the submission of a federal grant application by the Department of Transportation to the Federal Highway Administration in the amount of up to \$55,560 to develop nature-based design solutions to address coastal erosion problems.
- Acknowledged receipt of a report by the Department of Transportation on the federal REAL ID Act.

 Increased the Other Funds expenditure limitation for the Department of Aviation by \$52,680, and increased the Federal Funds expenditure limitation for the Department of Aviation by \$474,120 for costs to implement phase 1 of an update to the Oregon Aviation Plan.

CONSUMER and BUSINESS SERVICES

- Acknowledged receipt of a follow-up report by the Department of Consumer and Business Services on the 2016 and 2017 marketing and outreach plans for the Oregon Health Insurance Marketplace.
- Approved, retroactively, the submission of a federal grant application by the Department of Consumer and Business Services to the U.S.
 Department of Health and Human Services for the planning and implementation of insurance market reforms, and increased the Federal Funds expenditure limitation by \$97,749 for the implementation of the federal grant.
- Increased the Other Funds expenditure limitation for the Board of Psychologist Examiners by \$85,000 for costs associated with administrative hearings and Attorney General fees.

ADMINISTRATION

- Increased the Other Funds expenditure limitation for the Department of Revenue by \$368,735 and authorized the increase of full-time equivalents by 2.10 FTE for the Senior Citizens' and Disable Citizens' Property Tax deferral program.
- Acknowledged receipt of a report by the Department of Administrative Services on compensation plan changes.
- Acknowledged receipt of a report by the Department of Administrative Services on the state's certificates of participation and Article XI-G general obligation bond debt service savings as a result of refinancing.
- Authorized the establishment of one permanent Accounting Technician 3 position (0.46 FTE) for the Department of Administrative Services to provide payroll functions for the Department of Consumer and Business Services.
- Increased the Other Funds expenditure limitation for the Public Employees Retirement System by \$381,074 for a third party information security assessment.

- Acknowledged receipt of a report by the Public Employees Retirement System on a statutory review for simplifying and reducing the costs of the statutory benefits structure and its administration.
- Increased the Other Funds expenditure limitation for the Oregon Liquor Control Commission by \$920,000 to address unanticipated structural defects and remediate hazards discovered during the course of work to repair and replace sections

of roof at Oregon Liquor Control Commission facilities.

LEGISLATIVE BRANCH

 Increased the Other Funds expenditure limitation for the Legislative Administration Committee by \$60,000 for costs associated with the operational expenses of the Oregon State Capitol Foundation.

Emergency Fund Balance Summary		
والأقرار المراجع المراجع المراجع المراجع المستور والمراجع المراجع المراجع المراجع المراجع المراجع المراجع المرا	Agency	Emergency
	Requests	Board Action
General Purpose Emergency Fund		
Appropriation (after 2016 Session adjustments)	32,000,000	32,000,00
Allocations to date	(2,550,923)	(2,550,92
Unallocated Balance	29,449,077	29,449,07
Reservations (within General Purpose)	5,000,000	5,000,000
Reservations allocated to date		
Unallocated Reservations	5,000,000	5,000,00
# September 2016 Requests - General Purpose		
41 Legislative Fiscal Office for the Department of Education - Reservation for Lead Testing in K-12 Schools	(5,000,000)	(5,000,00
42 Legislative Fiscal Office for the Military Department - Fuel Storage Facility Compatibility Fund Capitalization	(100,000)	(100,00
Total Requests - General Purpose	(5,100,000)	(5,100,00
General Purpose Unallocated/Unreserved Balance after 09/2016	24,349,077	24,349,07
Special Purpose Appropriations - Agency Specific (after 2016 Session actions)	63,255,445	63,255,44
Allocations/Transfers to Date	(11,468,805)	(11,468,80
Unallocated Balance	51,786,640	51,786,64
# September 2016 Requests - Special Purpose Appropriations - Agency Specific		
None		A
Total Requests - Special Purpose - Agency Specific		
Special Purpose - Agency Specific - Unallocated Balance after 09/2016	51,786,640	51,786,64

Legislative Fiscal Office

900 Court St. NE, Rm. H-178 Salem, OR 97301 503-986-1828



Кел Rocco Legislative Fiscal Office

Daron Hill
Deputy Legislative Fiscal Officer

Summary of Emergency Board Action

May 2016

The Legislative Emergency Board met on May 25, 2016 and considered an agenda of 62 items. The Emergency Board approved allocations from the general purpose Emergency Fund in response to eight separate requests, totaling \$2.6 million. Another four requests were allocated funds from special purpose appropriations made to the Emergency Board that totaled \$11.5 million. Additional details on these allocations are described below. After the Emergency Board actions, the balance in the general purpose Emergency Fund is \$29.6 million. An additional \$51.8 million remains in various special purpose appropriations, including \$40 million for caseload costs or other unbudgeted expenses of the Oregon Health Authority and the Department of Human Services. Unused special purpose appropriations become available for any lawful use by the Emergency Board on December 1, 2016.

The agenda included 17 items that requested additional 2015-17 biennium authority to spend Lottery Funds, Other Funds, and Federal Funds. The Emergency Board approved expenditure limitation increases of approximately \$95,628 Lottery Funds, \$55 million Other Funds (including \$27.6 million for the Department of Transportation) and \$4.8 million Federal Funds (including \$2.5 million for the Department of Justice). The Emergency Board also authorized the establishment of 64 positions (33.1 FTE) and the extension of six currently existing positions through the end of the biennium (4.29 FTE).

The agenda also included 15 agency reports which the Emergency Board acknowledged receiving. The Emergency Board heard 22 requests for the submission of federal grant applications (13 of which were on a consent agenda). The Emergency Board also deferred taking action on two requests for allocations from the Emergency Fund.

The following is a summary of significant Emergency Board actions taken at the May 2016 meeting:

EDUCATION

- Acknowledged receipt of a report by the Department of Education on the implementation of the mixed delivery preschool program.
- Allocated \$273,062 from the Emergency Fund to the Department of Education for grants to school districts to improve internet connectivity and access.
- Acknowledged receipt of reports by the Higher Education Coordinating Commission on 2016-17 academic year University tuition and mandatory fee increases for resident undergraduates and on the distribution of funding for Community College academic counselors.
- Approved the submission of a federal grant application by the Department of Education for

child care related implementation research and evaluation planning.

HUMAN SERVICES

- Acknowledged receipt of a report by the Department of Human Services on program sustainability options and actions.
- Acknowledged receipt of reports by the Oregon Health Authority on the Oregon Health Plan 1115 waiver renewal for 2017-22 and on the Medicaid Management Information System and related systems and interfaces.
- Approved the submission of federal grant applications by the Department of Human Services for the enhancement of adult protective services and for enhancing the state's system for

- providing information on and access to long term services and supports.
- Approved the submission of federal grant applications by the Oregon Health Authority for epidemiology and laboratory capacity for infectious diseases, chronic disease and oral health, emerging infections, and prescription drug and opioid addiction/overdose prevention.
- Increased the Other Funds expenditure limitation for the Board of Nursing by \$244,452 for the establishment of two permanent positions (1.58 FTE) and the reclassification of six other positions to address workload increases.

PUBLIC SAFETY and JUDICIAL BRANCH

- Acknowledged receipt of a report by the Department of Corrections on female and male population trends and system bed capacity.
- Allocated \$3 million from a special purpose appropriation made to the Emergency Board to the Department of Corrections to continue activating minimum security prison beds at the Deer Ridge Correctional Institution, authorized the establishment of 33 positions (18.64 FTE), and indicated that remaining unfunded prison capacity needs would be addressed at a future Emergency Board meeting this interim or during the 2017 session.
- Allocated \$1 million from the Emergency Fund to the Department of Corrections and increased the agency's Other Funds expenditure limitation by \$100,000 to begin preparing the Oregon State Penitentiary-Minimum to house women offenders in the 2015-17 biennium.
- Acknowledged receipt of a report by the Department of Justice on the Child Support Enforcement Automated System (CSEAS) and increased the Federal Funds expenditure limitation by \$2,538,107 for the project to cover expenditures through October 2016.
- Increased the Other Funds expenditure limitation for the Department of Public Safety Standards and Training by \$100,000 for additional training of 911 tele-communicators and by \$337,000 for crisis intervention training for first responders.
- Approved the submission of a federal grant application by the Department of State Police for a grant in the amount of \$9.4 million to replace the CrimeVue criminal history database and messaging system.
- Allocated \$2 million from a special purpose

- appropriation made to the Emergency Board for state and local government costs associated with the takeover of the Malheur National Wildlife Refuge in Harney County, allocated \$73,053 from the Emergency Fund for the same purpose, and increased the Other Funds expenditure limitation for the Department of State Police by \$874,188 in order for the agency to receive reimbursement for its costs. The allocations were made to the Department of Administrative Services for distribution to eligible state and local government units.
- Allocated \$170,000 from the Emergency Fund to the Military Department for roof repairs at the Forest Grove and Kliever-Portland armories and directed the agency to use \$500,000 of one-time General Fund savings available in the current budget to match the federal funding to complete the roof repairs.
- Increased the Other Funds expenditure limitation for the Military Department by \$256,000 and the Federal Funds expenditure limitation for the Military Department by \$518,000 for the Oregon Youth Challenge Program.
- Increased the Federal Funds expenditure limitation for the Military Department by \$270,000 for the STARBASE Program.
- Approved the submission of federal grant applications by the Criminal Justice Commission for the Justice Reinvestment program and by the Department of State Police for SAFE kit inventory, tracking, and reporting.
- Acknowledged receipt of a report by the Commission on Judicial Fitness and Disability on compensation plan changes.
- Deferred taking action on a request by the Public Defense Services Commission to fund proposed salary increases.

NATURAL RESOURCES

- Allocated \$5,000 from the Emergency Fund for the Columbia River Gorge Commission to match the 2015-17 budget provided by the State of Washington for Commission operations as required by interstate compact.
- Acknowledged receipt of a report by the Department of Geology and Mineral Industries on the progress of the tactical IT remediation plan, allocated \$554,808 from the Emergency Fund for the plan, authorized the establishment of two positions (1.00 FTE), and increased the Other

- Funds expenditure limitation for the Department by \$64,754 for the Mined Land Reclamation and Regulation program.
- Allocated \$225,000 from the Emergency Fund for the Department of Environmental Quality to acquire metals and particulate monitoring equipment.
- Allocated \$2,176,549 from a special purpose appropriation made to the Emergency Board for fire severity resources to the Department of Forestry for the purchase of catastrophic fire insurance for the 2016 fire season.
- Allocated \$250,000 from the Emergency Fund for the Department of Forestry to augment and add to existing resources for the treatment of Sudden Oak Death.
- Increased the Other Funds expenditure limitation for the Parks and Recreation Department by \$615,500 for grants received from the Marine Board.
- Increased the Federal Funds expenditure limitation for the Parks and Recreation Department by \$29,214 to correct a technical error in personal services from the 2016 session.
- Approved the submission of a federal grant application by the Parks and Recreation Department for purchase of land by the Southern Oregon Land Conservancy for habitat conservation.
- Approved the submission of federal grant applications by the Department of Fish and Wildlife for the acquisition of a conservation easement on 1,751 acres near Ashland, by the Department of Environmental Quality for pollution prevention, and by the Department of Agriculture for Food Safety Modernization Act implementation.

ECONOMIC and COMMUNITY DEVELOPMENT

 Acknowledged receipt of a report by the Oregon Business Development Department and the Higher Education Coordinating Commission on a business plan for the American Manufacturing Innovation District, increased the Other Funds expenditure limitation for the Oregon Business Development Department by \$2,499,999 for the project, increased the Other Funds Capital Construction expenditure limitation for the Higher Education Coordinating Commission by \$4,999,999 for the project, and increased the Other Funds expenditure limitation for the Higher

- Education Coordinating Commission by \$70,000 for the development of the Oregon Manufacturing Innovation Center.
- Approved the submission of a federal grant application by the Oregon Department of Business Development for the State Trade Expansion Program and authorized the agency to submit future grants for the same program under certain specified conditions.
- Approved the submission of two federal grant applications by the Housing and Community Services Department totaling \$94.5 million under the Hardest Hit program to assist Oregonians at risk of experiencing mortgage foreclosure.
- Approved the submission of a federal grant application by the Employment Department to support expansion and diversification of registered apprenticeship.

TRANSPORTATION

- Increased the Other Funds expenditure limitation for the Department of Transportation by \$16,966,375 for the Maintenance and Emergency Relief programs and by \$10,732,666 for the Local Government program for costs associated with repairing highways due to 2015-16 winter storm damage.
- Approved the submission of a federal grant application by the Department of Transportation in the amount of \$75.7 million under the federal FASTLANE program for three interstate highway projects.
- Approved the submission of federal grant applications by the Department of Transportation for bus facilities, positive train control, railroad best practices, utility solutions, and bridge and tunnel testing.

CONSUMER and BUSINESS SERVICES

 Acknowledged receipt of a report by the Department of Consumer and Business Services on the Oregon Health Insurance Marketplace program and increased the Other Funds expenditure limitation for the Department by \$558,617 to correct a double counted reduction from the 2016 session.

ADMINISTRATION

 Acknowledged receipt of a report by the Office of the Governor on its organizational structure and Key Performance Measures.

- Increased the Other Funds expenditure limitation for the Department of Administrative Services, Chief Human Resources Office by \$6,520,731; authorized the establishment of 22 limited duration positions (9.17 FTE) and the extension of six existing limited duration positions through the end of the current biennium (4.29 FTE); and adjusted state agency budgets by allocating \$4,292,256 from a special purpose appropriation made to the Emergency Board for Department of Administrative Services' assessment increases, increased the Lottery Funds expenditure limitation of state agencies by \$95,628, the Other Funds expenditure limitations by \$3,357,479, and the Federal Funds expenditure limitations by \$1,489,374 for assessment increases related to continuation of the Human Resources Information System project and other. adjustments related to previously approved Department IT reorganization effects.
- Established an Other Funds Capital Construction expenditure limitation in the amount of \$2,336,040 for the Department of Administrative Services for a roof replacement at the Department of Environmental Quality and Public Health laboratory and established an Other Funds Capital Construction expenditure limitation in the amount of \$4,000,000 for the Department of Administrative Services for tenant improvements at the 550 Building.

- Acknowledged receipt of a report by the Department of Administrative Services on compensation plan changes.
- Acknowledged receipt of a report by the Department of Administrative Services on uniform rent rates for the 2017-19 biennium and to recommend to the next Legislative Assembly that agency budgets include sufficient spending authority to cover the rent costs as required by ORS 276.390.
- Increased the Other Funds expenditure limitation for the Department of Revenue by \$379,481, authorized the establishment of five permanent positions (2.71 FTE), and authorized the movement of and existing manager position from limited duration to permanent status for the recreational marijuana tax cash management program.
- Deferred taking action on a request by the Department of Revenue to allocate funds from the Emergency Fund for the Property Valuation System.
- Acknowledged receipt of a report by the Department of Revenue on GenTax data availability for research purposes.

Emergency Fund Balance Summary		
	Agency	Emergency
	Requests	Board Action
General Purpose Emergency Fund		
Appropriation (after 2016 Session adjustments)	32,000,000	32,000,000
Allocations to date	, ,	
AND THE RESIDENCE OF THE PROPERTY OF THE PROPE	32,000,000	32,000,000
Unallocated Balance	52,000,000	22,000,000
# May 2016 Reguests - General Purpose		14
2 Public Defense Services Commission - Proposed Salary Increases	(541,014)	Ô
6; Department of Education - School Fiber Optic Broadband	(500,000)	(273,062)
25 Military Department - Armory Roof Repair	(670,000)	(170,000)
28 Oregon State Police - Malheur National Wildlife Refuge Occupation Costs (see SPA Section below)	(2,487,914)	(73,053)
31 Department of Corrections - Deer Ridge Correctional Institution Male Capacity (see SPA Section below)	(6,899,109)	
32: Department of Corrections - Oregon State Penetentiary Minimum Women Capacity	(10,569,266)	(1,000,000)
38 Columbia River Gorge Commission - Operational Expense Washington Match	(5,000)	(5,000)
40. Department of Geology and Mineral Industries - Information Technology Remediation Plan	(713,907)	(554,808)
43 Department of Environmental Quality - Air Toxics Monitoring	(225,000)	(225,000)
44 Department of Forestry - Catastrophic Wildfire insurance Policy (see SPA Section below)	(2,176,549)	(050,000)
46. Department of Forestry - Sudden Oak Death Eradication	(250,000)	(250,000)
65 Department of Revenue - Property Valuation System Project	(1,500,000)	Ű
Total Requests - General Purpose	(26,537,759)	(2,550,923)
General Purpose Unallocated Balance after 05/2015	5,462,241	1; ↓ 29,449,077
Special Purpose Appropriations - Agency Specific (after 2016 Session actions)	63,255,445	63,255,445
Allocations/Transfers to Date		in a ser the market of the series were the
Unallocated Balance	63,255,445	63,255,445
A Straight Dumper Appropriations Appropriation		
# May 2016 Requests - Special Purpose Appropriations - Agency Specific 28 Oregon State Police - Malheur National Wildlife Refuge Occupation Costs (see above)	0	(2,000,000)
28: Oregon State Police - Malneur National Wildlife Renige Occupation Costs (see above) 31: Department of Corrections - Deer Ridge Correctional Institution Male Capacity (see above)	0	(3,000,000)
44 Department of Contections - peer ringle Contectional insurance Policy (see above)	0	(2,176,549)
61 Department of Administrative Services - Rates/Assessment Adjustments	(4,292,784)	(4,292,256)
Total Requests - Special Purpose - Agency Specific	(4,292,784)	(11,468,805)
Special Purpose - Agency Specific - Unallocated Balance after 05/2016	58,962,661	51,786,640

				·	
1					
				·	•
	·				
					•
			·		

Legislative Fiscal Office

900 Court St. NE, Rm. H-178 Salem, OR 97301 503-986-1828



Ken Rocco Legislative Fiscal Officer

Daron Hill Deputy Legislative Fiscal Officer

Summary of Emergency Board Action

September 2014

The Legislative Emergency Board met on September 17, 2014 and considered an agenda of 58 items. The agenda included four requests for allocations from the general purpose appropriation made to the Emergency Board, including one from a reservation; all of which were approved. There were also two agency requests on the agenda for allocations from special purpose appropriations made to the Emergency Board, totaling \$3.4 million, all of which was allocated. Additional details on these allocations are described below. After the Emergency Board actions, the unallocated balance of the general purpose Emergency Fund is \$28.3 million (including \$3.5 million in reservations) with a \$32.9 million balance in special purpose appropriations.

The agenda included 13 items that requested additional 2013-15 biennium authority to spend Other Funds and Federal Funds and one item requesting a transfer of expenditure limitation between programs within an agency. The Emergency Board approved expenditure limitation increases of approximately \$6.2 million Other Funds (including \$4.7 million for the Department of Justice) and \$0.8 million Federal Funds. The Emergency Board also authorized the establishment of one permanent position (0.38 FTE) and three limited duration positions (0.75 FTE).

The agenda also included 20 agency reports which the Emergency Board acknowledged receiving. The Emergency Board heard 20 requests for the submission of federal grant applications (thirteen of which were on consent – from the Oregon Health Authority [7], the Judicial Department, and the Departments of Justice, Parks and Recreation, Human Services [2], and Consumer and Business Services). One of the grant application requests included approvals of associated expenditure limitation increases.

The following is a summary of significant Emergency Board actions taken at the September 2014 meeting:

Education

- Acknowledged receipt of a report by the Oregon Education Investment Board on the status of the P-20 Education State Longitudinal Data System project.
- Approved, retroactively, the submission of a federal grant application by the Office of Student Access and Completion to the U.S. Department of Education in the amount of \$1.4 million for a College Access Challenge Grant.
- Approved, retroactively, the submission of a federal grant application by the Department of Community Colleges and Workforce Development to the U.S. Department of Labor in the amount of \$6 million for a five year Workforce Innovation Grant.

Human Services

- Allocated \$3,110,000 to the Oregon Health
 Authority from a special purpose appropriation
 made to the Emergency Board for senior services
 for older adult mental health and addictions
 coordinators, and authorized the establishment of
 one permanent, full-time position (0.38 FTE).
- Increased the Other Funds expenditure limitation for the Oregon Health Authority by \$496,541 and authorized the establishment of three, full-time limited duration positions (0.75 FTE) to support the current workload in the Oregon Medical Marijuana Dispensary Program.
- Acknowledged receipt of a report by the Oregon Health Authority on mental health housing investments.

- Allocated \$267,400 to the Department of Human Services from a special purpose appropriation made to the Emergency Board for senior services to produce Nursing Facility and Community Based Care utilization reports.
- Acknowledged receipt of reports by the Department of Human Services on U.S.
 Department of Labor rule changes affecting direct care workers who assist older adults and people with disabilities and on development of a new adult abuse data system.
- Acknowledged receipt of a report by the Department of Human Services on recommended Employment Related Day Care program changes, with direction to the agency to postpone any policy changes pending additional discussion during the 2015 legislative session.

Public Safety and Judicial Branch

- Increased the Other Funds expenditure limitation of the Department of Justice by \$4.7 million and approved the transfer of Other Funds and Federal Funds expenditure limitations between programs to rebalance the agency's 2013-15 legislatively approved budget, with the understanding that the Department of Administrative Services will unschedule \$1.5 million General Fund, \$12.2 million Other Funds, and \$21.6 million Federal Funds.
- Acknowledged receipt of a report by the Military Department on Next Generation 9-1-1 and directed the agency to report back to the Emergency Board on the status of the project.
- Acknowledged receipt of a report by the Oregon Youth Authority on a 10-year Plan for Close Custody Facilities, with the expectation that the agency will report on facilities planning and the Youth Reformation System during the 2015 legislative session.
- Allocated \$318,019 from a reservation established within the general purpose Emergency Fund to the Board of Parole and Post-Prison Supervision for the replacement of the Parole Board Management Information System.
- Increased the Federal Funds expenditure limitation of the Department of Public Safety Standards and Training by \$123,721 for the expenditure of a grant award from the federal Assistance to Firefighters grant program for the purchase of two Mobile Firefighter Ventilation Training props.

- Acknowledged receipt of a report by the Judicial Department on compensation plan changes for the agency resulting from the advanced date of a scheduled 2% cost of living adjustment by three months.
- Acknowledged receipt of a report by the Commission on Judicial Fitness and Disability on compensation plan changes that increased the Executive Director's salary.

Natural Resources

- Increased the Other Funds expenditure limitation of the Department of State Lands by \$190,000 to rehabilitate 2014 rangeland fire damage; by \$87,300 to continue a business process mapping, review, and improvement project; and by \$140,000 for a business model study for the Elliott State Forest.
- Transferred \$900,000 of Federal Funds expenditure limitation for the Department of Fish and Wildlife from the Fish Division to the Administration Division to increase hunter education classes and improve awareness of hunting opportunities.
- Approved, retroactively, the submission of two federal grant applications by the Department of Energy to the U.S. Department of Energy's Office of Energy Efficiency and Renewable Energy totaling \$442,648 for the 2014 State Energy Program competitive awards.
- Acknowledged receipt of a preliminary report by the Department of Forestry on the 2014 fire season, with the expectation that the agency will report again in December 2014 on the fire season and potentially request allocation of resources to cover forest fire response costs.

Economic and Community Development

- Allocated \$659,300 from the general purpose Emergency Fund to the Housing and Community Services Department to meet demand for counseling services associated with the Oregon Foreclosure Avoidance Program; the allocation is expected to continue payments to counseling agencies at least through March 2015 when the program needs will be reevaluated.
- Increased the Federal Funds expenditure limitation of the Department of Veterans' Affairs by \$100,000 due to receipt of additional grant funds from the U.S. Department of Veterans' Affairs for transportation of veterans in highly rural areas.

- Approved the submission of a federal grant application by the Employment Department to U.S. Department of Labor in the amount of \$396,437 to improve the Short-Time Compensation Program.
- Acknowledged receipt of a report by the Oregon Business Development Department on proposed replacement Key Performance Measures to measure the effectiveness of the agency's small business assistance programs; and approved the new Key Performance Measures and targets.

Consumer and Business Services

- Increased the Other Funds expenditure limitation for the Board of Accountancy by \$200,000 to cover contract investigator and Attorney General costs.
- Increased the Other Funds expenditure limitation of the Board of Chiropractic Examiners by
 \$120,868 to cover costs associated with increased legal expenses, IT projects, and personal services.
- Increased the Federal Funds expenditure limitation for the Public Utility Commission by \$309,200 in order to spend the remainder of an American Recovery and Reinvestment Act grant.
- Approved, retroactively, the submission of a federal grant application by the Department of Consumer and Business Services for the Cycle IV Health Insurance Review Grant, and increased the Federal Funds expenditure limitation for the agency by \$300,000 for the grant award expected to be spent during the 2013-15 biennium.
- Acknowledged receipt of a report by the Construction Contractors Board on agency operations and directed the agency to report back to the Legislature during the 2015 session.

Administration

- Acknowledged receipt of a report by the Office of the Governor on a plan to mitigate the economic impact of the closure of the Blue Mountain Recovery Center in Pendleton.
- Approved, retroactively, the submission of a federal grant application by the Secretary of State to the National Historic Publications and Records Commission in the amount of \$43,696 for two years for funds available through the State and National Archival Partnership Program.
- Acknowledged receipt of a report by the Department of Administrative Services on the implementation of compensation plan changes, primarily due to the advance in date of a

- scheduled cost of living adjustment by three months.
- Acknowledged receipt of reports by the Department of Administrative Services on the state's Certificates of Participation debt service savings and Lottery Bond debt service savings as a result of refinancing the debt.
- Acknowledged receipt of a report by the Department of Administrative Services on unanticipated expenditures the Department plans to include in a future Other Funds rebalance request for the Emergency Board in December or Legislature next session.
- Acknowledged receipt of a report by the Government Ethics Commission on its development of an electronic reporting system for statements of economic interest and directed the agency to report again in December 2014.
- Acknowledged receipt of a report by the
 Department of Revenue on the Core System
 Replacement project and the agency's readiness
 to proceed with the project's planned phase-1
 implementation in November 2014.
- Acknowledged receipt of a report by the Oregon State Lottery on the feasibility of establishing a dedicated lottery raffle game to support veterans' programs.

Legislative Branch

- Established a General Fund appropriation for the Department of Administrative Services, based on a request by the Legislative Fiscal Office, and allocated \$511,996 from the general purpose Emergency Fund to the newly established appropriation for payment as a grant to TrackTown USA for costs associated with public safety at the International Association of Athletics Federations World Junior Championships held in Eugene during the summer of 2014.
- Increased the Other Funds expenditure limitation for the Military Department, Office of Emergency Management by \$212,500, based on a request by the Legislative Fiscal Office, to grant funds from the Oregon Local Disaster Assistance Loan and Grant Account to the Vernonia School District to assist with payments on debt obligations due to the construction of a replacement school facility.
- Increased the Other Funds expenditure limitation for the Military Department, Office of Emergency Management by \$62,500, based on a request by the Legislative Fiscal Office, to grant funds from the Oregon Local Disaster Assistance Loan and

- Grant Account to the City of Westfir for deepening of a water intake pipe.
- Allocated \$100,000 from the general purpose Emergency Fund to the Department of Administrative Services for use by Oregon State University's Endophyte Services Laboratory,

based on a request by the Legislative Fiscal Office, for research involving the export of straw for forage to the Middle East, with a recommendation that any future state funding require a minimum dollar for dollar match with non-public funds.

Emergency Fund Balance Summary		
$\mathcal{L}_{\mathrm{const}}$, which is the second constant of the second constant $\mathcal{L}_{\mathrm{const}}$	Agency Requests	Emergency Board Action
	Requests	Doard Action
eneral Purpose Emergency Fund	a large <u>administr</u> a ex	in mpagaga
Appropriation (after 2014 Session adjustments)	30,000,000	30,000,000
Allocations to date	(98,700)	(98,70
Unallocated Balance	29,901,300 .	29,901,30
Reservations (within General Purpose)	3,850,000	3,850,000
Reservations allocated to date	0 .	·
Unallocated Reservations	3,850,000	3,850,00
September 2014 Requests - General Purpose		
	(249.047)	/248.04
29 Board of Parole and Post-Prison Supervision - Parole Board Management Information System (from reservation)	(318,017)	
33 Housing and Community Services Department - Oregon Foreclosure Avoidance Program	(1 181,300)	(659,30
Housing and Community Services Department - Oregon Foreclosure Avoidance Program Legislative Fiscal Office - TrackTown USA Public Safety funding	(1,181,300) (600,000)	(659,30 (511,99
33 Housing and Community Services Department - Oregon Foreclosure Avoidance Program	(1,181,300) (600,000) (100,000)	(659,30 (511,99 (100,00
Housing and Community Services Department - Oregon Foreclosure Avoidance Program Legislative Fiscal Office - TrackTown USA Public Safety funding	(1,181,300) (600,000)	(659,30 (511,99 (100,00
Housing and Community Services Department - Oregon Foreclosure Avoidance Program Legislative Fiscal Office - TrackTown USA Public Safety funding Legislative Fiscal Office - OSU Agricultural Experiment Station Endophyte research	(1,181,300) (600,000) (100,000)	(659,30 (511,99 (100,00 (1,589,31
Housing and Community Services Department - Oregon Foreclosure Avoidance Program Legislative Fiscal Office - TrackTown USA Public Safety funding Legislative Fiscal Office - OSU Agricultural Experiment Station Endophyte research Total Requests - General Purpose General Purpose Unallocated Balance (Including Reservations) after 9/2014 (if requests approved)	(1,181,300) (600,000) (100,000) (2,199,317)	(659,30 (511,99 (100,00 (1,589,31 28,311,98
Housing and Community Services Department - Oregon Foreclosure Avoidance Program Legislative Fiscal Office - TrackTown USA Public Safety funding Legislative Fiscal Office - OSU Agricultural Experiment Station Endophyte research Total Requests - General Purpose General Purpose Unaflocated Balance (Including Reservations) after 9/2014 (if requests approved) Decial Purpose Appropriations - Agency Specific (after 2014 Session actions)	(1,181,300) (600,000) (100,000) (2,199,317) 27,701,983	(318,01: (659,30: (511,99: (100,00: (1,589,31: 28,311,98: 48,906,81: (12,591,57
Housing and Community Services Department - Oregon Foreclosure Avoidance Program Legislative Fiscal Office - TrackTown USA Public Safety funding Legislative Fiscal Office - OSU Agricultural Experiment Station Endophyte research Total Requests - General Purpose General Purpose Unaflocated Balance (Including Reservations) after 9/2014 (if requests approved) Allocations/Transfers to Date	(1,181,300) (600,000) (100,000) (2,199,317) 27,701,983 48,906,819 (12,591,574)	(659,30) (511,99) (100,00) (1,589,31) 28,311,98 48,906,81
Housing and Community Services Department - Oregon Foreclosure Avoidance Program Legislative Fiscal Office - TrackTown USA Public Safety funding Legislative Fiscal Office - OSU Agricultural Experiment Station Endophyte research Total Requests - General Purpose General Purpose Unallocated Balance (Including Reservations) after 9/2014 (if requests approved) Decial Purpose Appropriations - Agency Specific (after 2014 Session actions) Allocations/Transfers to Date Unallocated Balance	(1,181,300) (600,000) (100,000) (2,199,317) 27,701,983 48,906,819	(659,30 (511,99 (100,00 (1,589,31 28,311,98 48,906,81 (12,591,57
Housing and Community Services Department - Oregon Foreclosure Avoidance Program Legislative Fiscal Office - TrackTown USA Public Safety funding Legislative Fiscal Office - OSU Agricultural Experiment Station Endophyte research Total Requests - General Purpose General Purpose Unallocated Balance (Including Reservations) after 9/2014 (if requests approved) Purpose Appropriations - Agency Specific (after 2014 Session actions) Allocations/Transfers to Date Unallocated Balance # September 2014 Requests - Special Purpose Appropriations - Agency Specific	(1,181,300) (600,000) (100,000) (2,199,317) 27,701,983 48,906,819 (12,591,574) 36,315,245	(659,30 (511,99 (100,00 (1,589,31 28,311,98 48,906,81 (12,591,57 36,315,24
Housing and Community Services Department - Oregon Foreclosure Avoidance Program Legislative Fiscal Office - TrackTown USA Public Safety funding Legislative Fiscal Office - OSU Agricultural Experiment Station Endophyte research Total Requests - General Purpose General Purpose Unaflocated Balance (Including Reservations) after 9/2014 (if requests approved) Cecial Purpose Appropriations - Agency Specific (after 2014 Session actions) Allocations/Transfers to Date Unaflocated Balance # September 2014 Requests - Special Purpose Appropriations - Agency Specific To Oregon Health Authority - Senior mental health program	(1,181,300) (600,000) (100,000) (2,199,317) 27,701,983 48,905,819 (12,591,574) 36,315,245	(659,30 (511,99 (100,00 (1,589,31 28,311,98 48,906,81 (12,591,57 36,315,24
Housing and Community Services Department - Oregon Foreclosure Avoidance Program Legislative Fiscal Office - TrackTown USA Public Safety funding Legislative Fiscal Office - OSU Agricultural Experiment Station Endophyte research Total Requests - General Purpose General Purpose Unallocated Balance (Including Reservations) after 9/2014 (if requests approved) Purpose Appropriations - Agency Specific (after 2014 Session actions) Allocations/Transfers to Date Unallocated Balance # September 2014 Requests - Special Purpose Appropriations - Agency Specific	(1,181,300) (600,000) (100,000) (2,199,317) 27,701,983 48,906,819 (12,591,574) 36,315,245	(659,30 (511,99 (100,00 (1,589,31 28,311,98 48,906,81 (12,591,57

Emergency Board materials for the September 2014 meeting are available at https://olis.leg.state.or.us/liz/201311/Committees/EB/2014-09-17-08-30/Agenda

Legislative Fiscal Office

900 Court St. NE, Rm. H-178 Salem, OR 97301 503-986-1828



Ken Rocco Legislative Fiscal Officer

Daron Hill
Deputy Legislative Fiscal Officer

Summary of Emergency Board Action May 2014

The Legislative Emergency Board met on May 30, 2014 and considered an agenda of 52 items. The agenda included two requests for allocations from the general purpose appropriation made to the Emergency Board; one of which was approved. There were also six agency requests on the agenda for allocations from special purpose appropriations made to the Emergency Board, totaling \$13.7 million, \$10.6 million of which were allocated. Additional details on these allocations are described below. After the Emergency Board actions, the unallocated, unreserved balance of the general purpose Emergency Fund is \$26.1 million with a \$36.3 million balance in special purpose appropriations.

The agenda included 17 items that requested additional 2013-15 biennium authority to spend Lottery Funds, Other Funds, and Federal Funds (including two adjusting 2011-13 capital construction expenditure authority). The Emergency Board approved expenditure limitation increases of approximately \$44.4 million Other Funds (including \$38.1 million for the Department of Administrative Services to make payments to counties under the Strategic Investment Program) and \$7.7 million Federal Funds. The Emergency Board also authorized the establishment of three permanent positions (1.25 FTE), six limited duration positions (2.71 FTE), and an increase of 19.63 FTE to existing positions.

The agenda also included 14 agency reports which the Emergency Board acknowledged receiving (three of which were on consent – from the Departments of Human Services, Transportation, and Administrative Services). The Emergency Board heard 19 requests for the submission of federal grant applications (eleven of which were on consent – from the Oregon Health Authority, Criminal Justice Commission, and Departments of Justice, Parks and Recreation, Agriculture, and Transportation). Two of the grant application requests included approvals of associated expenditure limitation increases.

The following is a summary of significant Emergency Board actions taken at the May 2014 meeting:

Education

- Allocated \$700,000 to the Higher Education Coordinating Commission and \$2,299,999 to the Department of Administrative Services for the four Technical and Regional Universities from a special purpose appropriation made to the Emergency Board for costs associated with changes in the higher education system governance.
- Acknowledged receipt of a report by the Oregon Education Investment Board on the status of the P-20 Education State Longitudinal Data System project.
- Approved the submission of two five-year federal grant applications by the Department of

Education to the U.S. Department of Health and Human Services in the amount of \$9.75 million and to the U.S. Department of Education for up to \$3.75 million to address mental health issues in schools.

Human Services

Allocated \$390,000 to the Oregon Health
 Authority from a special purpose appropriation
 made to the Emergency Board for senior services
 to cover senior mental health services and
 planning costs; the agency was also directed to
 return to the Emergency Board with a more
 detailed program plan.

- Allocated \$500,000 to the Department of Human Services from a special purpose appropriation made to the Emergency Board for senior services to cover adult abuse data system planning costs and directed the agency to report back to the Emergency Board on planning progress.
- Allocated \$3,000,000 to the Department of Human Services from a special purpose appropriation made to the Emergency Board for senior services to cover costs of a pilot project expanding Oregon Project Independence services to people with disabilities.
- Allocated \$2,016,628 to the Department of Human Services from a special purpose appropriation made to the Emergency Board for senior services to restore federal funding lost due to sequestration.
- Acknowledged receipt of a report from the Department of Human Services and the Department of Education on policy recommendations on how best to modify the Employment Related Day Care program to provide child care subsidies to working parents enrolled in post-secondary higher education.
- Approved, retroactively, the submission of a federal grant application by the Department of Human Services to the U.S. Department of Agriculture in the amount of up to \$750,308 to expand employment services to certain Supplemental Nutrition Assistance Program participants.
- Acknowledged receipt of a report by the Department of Human Services on caregiver training and the Quality Care Fund.
- Acknowledged receipt of a report by the Oregon Health Authority on mental health housing investments.

Public Safety and Judicial Branch

- Deferred a request for an allocation from the general purpose Emergency Fund by the Criminal Justice Commission of \$142,000 to fund a vacant position until later in the biennium, and approved increases in the Other Funds expenditure limitation of \$212,000 and the Federal Funds expenditure limitation of \$1,107,000 for Specialty Court grants.
- Acknowledged receipt of a report by the Judicial Department on compensation plan changes for the agency resulting from a classification study that reviewed 29 existing job classifications covering 151 positions.

 Acknowledged receipt of a report by the Military Department on Next Generation 9-1-1 and directed the agency to report back to the Emergency Board on the status of the project.

Natural Resources

- Increased the Other Funds expenditure limitation of the Department of State Lands by \$223,145 for fire suppression and recovery costs incurred in 2013.
- Increased the Other Funds expenditure limitation of the Department of State Lands by \$750,000 for remodeling the State Lands Building for consolidation of agency staff.
- Increased the Other Funds expenditure limitation
 of the Department of State Lands by \$235,000 for
 capital improvements to enhance Common
 School Fund lands revenue for two Harney County
 projects related to conversion of grazing land to
 agricultural land, with the understanding that
 \$195,000 of the limitation increase will be
 unscheduled until a water right is obtained.
- Approved the submission of a federal grant application by the Parks and Recreation Department to the U.S. Fish and Wildlife Service in the amount of \$970,000 to acquire 357 acres of coastal property in the Sand Lake area of Tillamook County.
- Approved, retroactively, the submission of three federal grant applications by the Oregon Watershed Enhancement Board to the U.S. Fish and Wildlife Service in the combined amount of \$3,000,000 for acquisition and restoration of coastal wetlands (China Camp Creek, Scholfield Creek, and Kilchis River).
- Approved, retroactively, the submission of a federal grant application by the Department of Fish and Wildlife to the U.S. Fish and Wildlife Service in the amount of \$1,000,000 for acquisition of 10,000 acres near the Lower Deschutes Wildlife Area to provide enhanced public access to hunting, fishing, and wildlife viewing.

Economic and Community Development

 Allocated \$98,700 from the general purpose Emergency Fund to the Department of Veterans' Affairs and authorized the establishment of one limited duration position to facilitate timely training and accreditation of County Veteran Service Officers.

- Approved, retroactively, the submission of a federal grant application by the Department of Housing and Community Services to the U.S.
 Department of Housing and Urban Development in the amount of \$2,335,000 for project-based rental assistance to make 80 units of affordable housing available to extremely low-income
 Oregonians with mental illness.
- Approved, retroactively, the submission of a federal grant application by the Oregon Business Development Department to the U.S. Small Business Administration in the amount of \$300,000 for funds available under the State Trade and Export Promotion program and increased the Federal Funds expenditure limitation by \$210,000, with the understanding the limitation increase will be unscheduled until the grant is received.

Transportation

- Established a \$278,841 Other Funds Capital
 Construction expenditure limitation and a
 \$1,590,307 Federal Funds Capital Construction
 expenditure limitation for the Department of
 Transportation to renovate the Salem baggage
 depot located adjacent to the Amtrak passenger
 rail station; the new limitations will expire at the
 end of the 2013-15 biennium.
- Increased the 2011-13 Other Funds Capital Construction expenditure limitation for the Department of Transportation by \$332,391 to complete the Bend Driver and Motor Vehicle Division field office project.
- Approved the submission of a federal grant application by the Department of Aviation to the Federal Aviation Administration in the amount of \$2,385,000, increased the Other Funds Capital Construction expenditure limitation by \$265,000, and increased the Federal Funds Capital Construction expenditure limitation by \$2,385,000 for improvements at the Cottage Grove State Airport.
- Increased the 2011-13 Other Funds Capital Construction expenditure limitation for the Department of Aviation by \$204,454 to cover unbudgeted administrative, legal, engineering, and well drilling expenses at the Aurora State Airport.

Consumer and Business Services

 Increased the Other Funds expenditure limitation for the Department of Consumer and Business

- Services by \$402,411, authorized the reclassification of two existing permanent positions, and authorized the establishment of five limited duration positions (2.21 FTE) to support increases in workload driven by changes in the health insurance market and in construction inspection and permitting services.
- Acknowledged receipt of a report by the Construction Contractors Board on agency operations and directed the agency to report back to the Emergency Board in September.

Administration

- Acknowledged receipt of a report by the Secretary of State on costs associated with a data breach of the agency's web applications.
- Increased the Other Funds expenditure limitation of the Treasurer of State by \$580,732 and authorized the establishment of two permanent full-time positions (0.83 FTE) for the creation of an Information Security Management program within the agency.
- Increased the Other Funds expenditure limitation of the Treasurer of State by \$111,967 and authorized the establishment of one permanent full-time position (0.42 FTE) to support the Oregon 529 College Savings Network program.
- Increased the Other Funds expenditure limitation for the Department of Administrative Services by \$38,110,951 for distributions to counties of funds from the Shared Services Fund related to the Strategic Investment Program; \$37.8 million of the amount is to be provided to Washington County.
- Increased the Other Funds expenditure limitation for the Government Ethics Commission by \$133,560 for costs associated with development of an electronic reporting system for statements of economic interest.
- Acknowledged receipt of a report by the Governor's Office on positions loaned from other agencies, funded with resources from other agencies, or currently vacant.
- Allocated \$1,684,947 from a special purpose appropriation made to the Emergency Board for the Oregon State Library, increased the Other Funds expenditure limitation by \$264,471 for endowment and donation funds and by \$2,857,191 for state agency assessments, increased the Federal Funds expenditure limitation by \$2,409,329, and authorized an

- increase of 19.63 FTE for existing positions for second fiscal year operational costs of the agency.
- Acknowledged receipt of a report from the Department of Revenue on the Core System Replacement project and directed the agency to report back to the Emergency Board in September
- on its readiness to proceed with implementation of Phase I of the project.
- Acknowledged receipt of a report by the Department of Administrative Services on uniform rent rates and approved the rates for the 2015-17 biennium.

Emergency Fund Balance Summary	Agency .	Full Board
	Requests	Action
eneral Purpose Emergency Fund		*12 / *//// *34.57.375
Appropriation (after 2014 Session adjustments) Allocations to date	30,000,000	30,000,000
Unallocated Balance	30,000,000	30,000,000
Reservations (within General Purpose) Reservations allocated to date	3,850,000 0	3,850,000 0
Unallocated Reservations	3,850,000	3,850,000
General Purpose Unallocated/Unreserved Balance	26,150,000	26,150,000
# May 2014 Requests - General Purpose 25 Criminal Justice Commission - Restore funding for Economist position 28 Department of Veterans' Affairs - Funding for position to assist training CVSOs	(142,000) (98,700)	(98,700
28. Department of Veterans' Affairs - Funding for position to assist training CVSOS Total Requests - General Purpose	(240,700)	(98,700
General Purpose Unallocated/Unreserved Balance after 5/2014	25,909,300	26,051,300
pecial Purpose Appropriations - Agency Specific (after 2014 Session actions)	46,906,819 0	46,906,81
Allocations/Transfers to Date Unallocated Balance	46,906,819	46,906,819
# May 2014 Requests - Special Purpose Appropriations - Agency Specific B Higher Education Coordinating Commission - Costs related to changes in governance of universities	(2,999,999)	(2,999,999
Higher Education Coordinating Commission - Costs related to changes in governance of universities Oregon Health Authority - Senior mental health specialists	(3,500,000)	(390,000
20 Department of Human Services - Adult abuse prevention technology project	(500,000)	(500,000
Zu. Department of turnet contract of the contr	(3,000,000)	(3,000,000
21 Department of Human Services - Oregon Project Independence pilot for people with disabilities	(2,016,628)	(2,016,628
21 Department of Human Services - Oregon Project Independence pilot for people with disabilities		
21 Department of Human Services - Oregon Project Independence pilot for people with disabilities	(1,702,192)	(1,684,947

Emergency Board materials for the May 2014 meeting are available at https://olis.leg.state.or.us/liz/201311/Committees/EB/2014-05-30-08-30/Agenda

Parks and Recreation Department

Agency Summary

OREGON STATE PARKS AND RECREATION COMMISSION

To assure accountability to all Oregonians, the Oregon State Parks and Recreation Commission sets policy and approves major actions of the Oregon Parks and Recreation Department (OPRD). The Commission establishes policy, promotes the state's outdoor recreation agenda, sets budget goals and approves the OPRD biennial budget request, adopts rules for OPRD, approves acquisition of property for the state park system, and sets rates for the use of park facilities.

The Oregon State Parks and Recreation Commission consists of seven members appointed by the Governor and confirmed by the Senate. As specified by state law, the Commission represents each of Oregon's five congressional districts, plus two at-large representatives, one from east of the Cascade Mountains and one from west of the summit of the Coast Range. The Commissioners are committed advocates who only receive a nominal daily stipend while in performance of official duties, plus actual costs of travel, food and lodging associated with their service to the state. Commissioners serve staggered four-year terms. Current members of the Commission are:

Cal Mukumoto, Chair

Coos Bay

Congressional District 4

Steve Grasty Jonathan Blasher Jennifer H. Allen

Hines Portland Portland

Congressional District 2 Congressional District 3 Congressional District 1

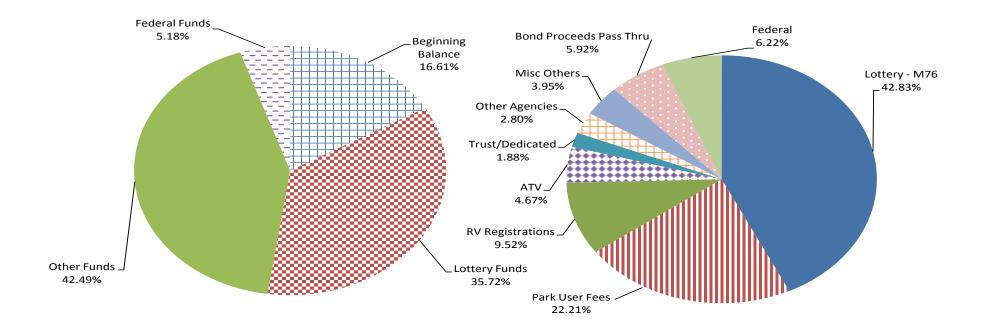
Vicki Berger Doug Deur Lisa Dawson Salem Arch Cape Joseph

Congressional District 5 West of the Coast Range East of the Cascade Range

Budget Summary Graphics

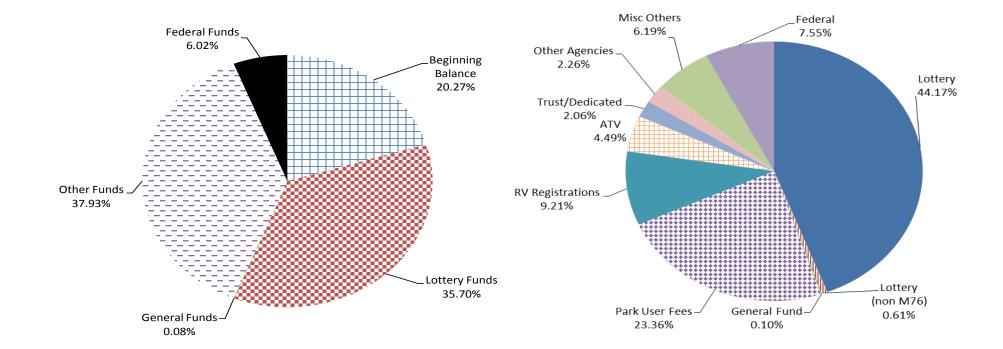
2015-17 Legislatively Approved Budget by Fund Revenues by Fund Type

2015-17 Legislatively Approved Budget Breakdown of Revenue Sources

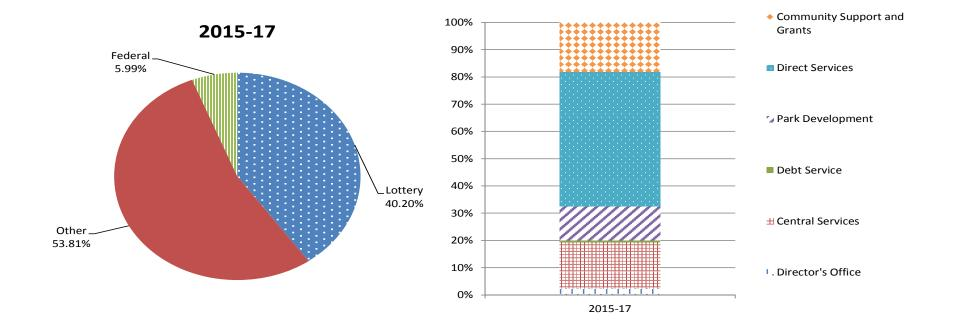


2017-19 Legislatively Adopted Budget by Fund Revenues by Fund Type

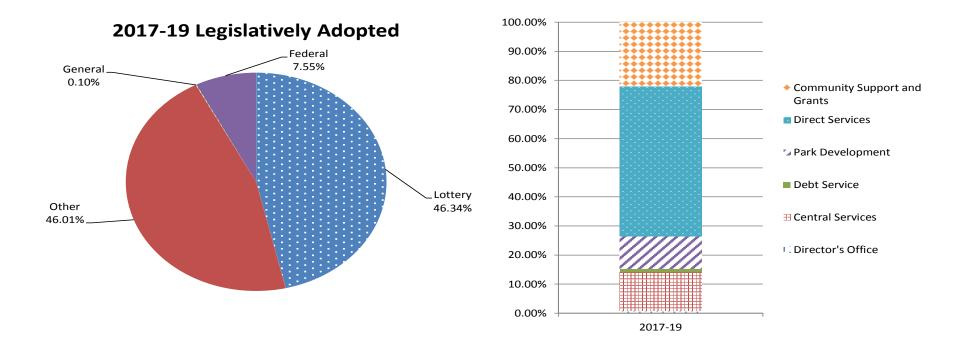
2017-19 Legislatively Adopted Budget Breakdown of Revenue Sources



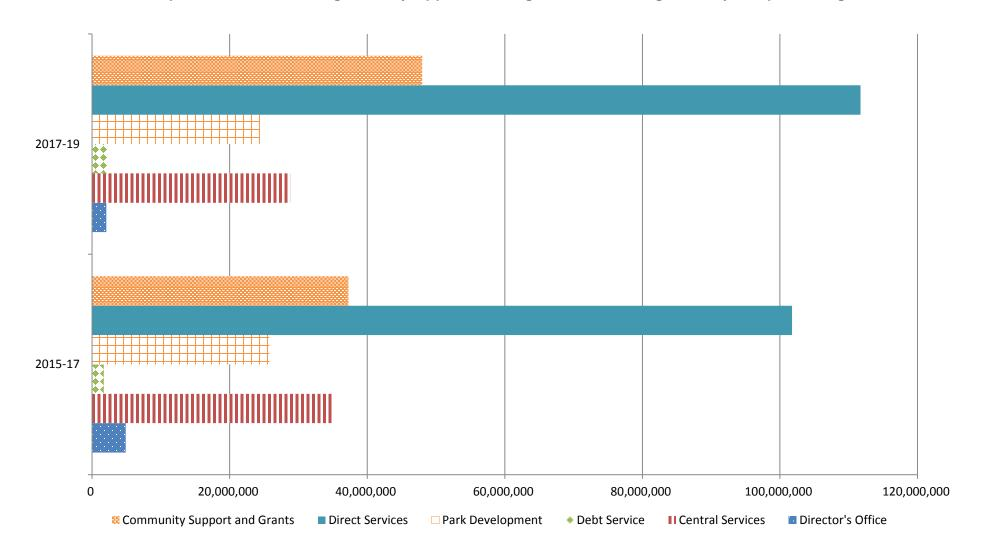
2015-17 Legislatively Approved Budget by Program



2017-19 Legislatively Adopted Budget by Program



Comparison of 2015-17 Legislatively Approved Budget to 2017-19 Legislatively Adopted Budget



Mission Statement and Statutory Authority

MISSION: TO PROVIDE AND PROTECT OUTSTANDING NATURAL, SCENIC, CULTURAL, HISTORIC AND RECREATIONAL SITES FOR THE ENJOYMENT AND EDUCATION OF PRESENT AND FUTURE GENERATIONS.

Oregon Parks and Recreation Department (OPRD) administers Oregon's public investment in land and facilities for parks, recreation and historic preservation as follows:

- State Park and other Land Management:
 - o Providing outstanding park experiences to visitors,
 - o Administering, operating and maintaining state parks, trails, and natural areas,
 - o Protecting and managing significant natural and cultural resources,
 - o Acquiring state park lands,
 - o Planning, designing, and implementing state park facility maintenance and development projects,
 - o Providing opportunities to connect to state parks through volunteering,
 - o Protecting Oregon's Ocean Shore State Recreation Area and State Scenic Waterways, and
 - o Managing Oregon's Natural Heritage Program.
- Outdoor Recreation and Planning
 - o Administration of non-motorized land and water based recreation trails,
 - o Administration of the All-Terrain Vehicles (ATV) program,
 - o Administration of recreation grants to counties and local governments,
 - o Management of Parks and Natural Resource funded programs for local park development grants,
 - o Development of statewide comprehensive outdoor recreation plans, and
 - o Coordination of interagency and inter-organizational recreation outreach.
- Heritage Conservation
 - o State Historic Preservation Office,
 - o Oregon Heritage Commission,
 - o Oregon Historic Cemetery Commission,
 - o Administration of state and federal grants and programs of the National Historic Preservation Act,
 - o Archaeological site assessments and permits, and
 - State and federal tax incentive programs for Oregon Historic Properties.
 - Administration of Oregon's Main Street Revitalization Grant Program.

OREGON CONSTITUTIONAL PROVISION

Article XV, Section 4(d)-State Lottery; Use of Net Proceeds from State Lottery
Related Statutes: Parks and Natural Resources Fund Article XV, Section 4a-ORS 541.940;541.967
Article IX, Section 3a-Use of revenue from taxes on motor vehicle use and fuel; legislative review of allocation of taxes between vehicle classes

STATUTORY AUTHORITY

ORS Chapter 390; State and Local Parks; Recreation Programs; Scenic Waterways; Recreation Trails; State Recreation Areas; Ocean Shores; and All-Terrain Vehicles.

Historic, Archaeological and Cultural Preservation Statutes:

ORS 97.740-97.760	Indian Graves and Protected Objects
ORS 97.772-97.784	Oregon Commission on Historic Cemeteries
ORS 273.563-273.591	Natural Areas Program
ORS 358.475-358.565	Classification of Historic Property
ORS 358.570-358.595	Oregon Heritage Commission
ORS 358.583	Grants for Museums
ORS 358.605-358.622	Historic Preservation Plan
ORS 358.635-358.660	Preservation of Property of Historic Significance
ORS 358.680-358.690	Oregon Property Management Program for Historic Sites and Properties
ORS 358.905-358.961	Archaeological Objects and Sites

Oregon Administrative Rules: Chapters 736

Agency Strategic Plan

Long-Range Plans

In 2008, the Oregon Parks and Recreation Commission articulated eight principles that provide long-term, fundamental direction for the Department. The first three principles—protecting Oregon's special places, delivering great experiences, and doing both things sustainably—have guided the development of Oregon's outdoor recreation and heritage services in one form or another since the state park system was created in 1922. The other five principles support these three big ideas. Altogether, the eight principles are called the Centennial Horizon, aiming to secure lasting success for the state park and heritage system by the 100th anniversary in 2022.

Introduction

The mission of the Oregon Parks and Recreation Department is to provide and protect outstanding natural, scenic, cultural, historic and recreation sites for the enjoyment and education of present and future generations. The Department is guided by the Oregon State Parks and Recreation Commission, which is composed of seven citizens appointed by the Governor. The Commission oversees the direction of the Department, and they adopted a guiding set of principles called *Centennial Horizon* in 2008. The document steers the Department to its 100th anniversary in 2022 and beyond by stating eight broad principles that guide management of the Oregon parks, recreation and heritage systems.

The first three principles have been stated and restated in one form or another since the park system was founded in 1922, and continue to provide an overarching vision for Oregon's state parks and heritage services:

- 1. **Protect Oregon's special places**: guide smart, steady protection of Oregon's key outdoor recreation and heritage features.
- 2. **Provide great experiences:** give every Oregonian an opportunity to connect with enriching outdoor experiences and this land's history.
- 3. **Take the long view:** continuously deliver on these commitments through good management and finding the resources to operate and evolve the system.

These three main ideas find support in the remaining five principles: engage people with outreach, build the state park system with vision and purpose, inspire partners, prioritize the effort, and make sure the systems are staffed by employees who love their work.

Each principle is enacted with general long-term strategies.

Principle 1: Protect Oregon's special places

The park system we enjoy today is because of the foresight of yesterday. Policymakers, politicians and ordinary citizens took bold actions that set aside priceless pieces of Oregon. OPRD's job is to continue this legacy steadily and strategically.

The state is endowed with wild, rural and urban areas interconnected with systems of trails, parks, natural areas, heritage sites, coastline and rivers that are accessible and healthy. This integrated system is seamless, regardless of landowner or boundary.

Strategies

- Secure outstanding habitats, historic places and scenic settings. Encourage public ownership through grants or public/private partnerships.
- Protect important vistas, viewpoints and scenery.
- Help safeguard Oregon's historic places and stimulate activities that foster their use, care and longevity.
- Manage properties to ensure their environmental health and protect their beauty.
- Protect Oregon's ocean beaches and rocky shores.

Principle 2: Provide great experiences

OPRD fulfills its mandate by providing state parks opportunities for outdoor recreation and Oregon's heritage, and by leading others to work cooperatively to meet every Oregonian's recreation needs.

Strategies

- Make sure state park development and opportunities for recreation reflect the needs of all Oregonians, regardless of age, background, past outdoor experience, or any other factor. Focus on reaching out to underserved groups to introduce them to the joys of outdoor play, and be willing to evolve park services to meet new needs.
- Grow state park services steadily and smartly as Oregon's population grows, and enable others to build parks that will meet emerging needs.
- Create interconnected system of bicycle, hiking and water trails to position Oregon as a top trails state in the U.S.

Principle 3: Take the Long View

When we create opportunities for outdoor recreation and protect heritage areas, we must keep in mind our ability to continue the effort over the long haul. Environmentally sound construction, management and maintenance are key for the long life of a park. Two other resources are also vital: a constantly refreshed supply of talented, dedicated stewards, and financial resources capable of naturally growing in pace with increasing costs. Together, these strengths ensure the state parks that have served us for the last hundred years will be around for another hundred and more.

Strategies

- Provide first-class park facilities designed to appeal to all Oregonians.
- Promote the ethic that parks are vital to Oregon's way of life, and that we have a civic responsibility to provide and protect them.
- Reduce OPRD's environmental impacts at all levels.
- Apply sound planning, industry standards and technology to design, construct, and maintain the physical infrastructure of the park system.

The first three principles are key, but a set of five supporting principles guide staff to create projects and seize opportunities that advance toward its goals:

Principle 4: Engage People Through Education and Outreach

Strong communication and interpretation can inspire people to connect with the outdoors, help them enjoy and understand the parks, and encourage stewardship.

Principle 5: Build the State Park System with Purpose and Vision

Oregon's state parks are gateways to a destination or are themselves individual destinations. The system as a whole can be enlarged by linking these properties to other public or private land.

Principle 6: Attract and Inspire Partners

Advocacy groups, volunteers, land owners and governments across a spectrum of interests offer wisdom and insight needed to create the best recreational, environmental and cultural experiences in Oregon.

Principle 7: Prioritize Based on the Vision

Focus time, energy, talent and funding on those activities that effectively advance the goals of OPRD and this plan.

Principle 8: Oregon's Parks Will Be Tended by People Who Love Their Work

An excellent state park system is operated by staff and volunteers who are trained, motivated, challenged and satisfied by what they do. They are committed to professional excellence and to providing memorable experiences for their visitors. To understand and change as Oregon herself does, the department will constantly review and revise recruiting, training, and retention practices to stay in sync with the people of this state.

2017-19 Short Term Plan

The Oregon Parks and Recreation Department is divided into three main operating divisions—Operations, Heritage Programs, Administration. Each of these divisions are charged with ensuring that agency goals are met.

In the short- and medium-term, two initiatives are front and center: inclusion—broadening the scope and service of Oregon's state park system so it provides opportunities to Oregonians regardless of background—and branding, to spread awareness of the importance of the park and heritage systems to Oregon's identity.

Operations Division:

- Provide on-the-ground operation of recreational properties including Parks that offer overnight accommodations,
- Deliver the state park experience to visitors.
- Manage the natural resources under agency stewardship,
- Execute the Maintenance and Enhancement Program,
- Manage the Acquisition and Development Program,
- Manage the Department's volunteer program which provides over 465,000 hours of support to the Department's mission each year. Plan for future recreational needs,

Heritage Programs:

- Manage all federal and state heritage programs
- Coordinate programs that:
 - o advocate for historic cemetery conservation,
 - o advise on historic preservation policy,
 - o designate historic properties,
 - o provide grants to heritage programs,
 - o provide grants to museums and historical societies, and

The Administration Division includes the Director's Office:

- Provide overall agency direction, support commission,
- Provide Financial Services including budget, accounting and payroll,
- Provide statewide technology support to the agency,
- Provide Human Resources, Risk and Safety Services,
- Provide public services, communications, and marketing including development and printing of brochures, media contacts, interpretation, and an extensive web presence, including e-commerce services,
- Provide lottery funded grants to local communities.
- Provide grants for Oregon ATV safety, law enforcement, and riding opportunities, all of which occur outside the state park system.

There are debt service payments on various bonds issued for the Oregon State Fair and Exposition Center prior to its transfer to the Department. OPRD will continue to pay the Debt Service on these bonds from measure 76 Lottery Funds until paid off.

In addition, debt service payments on bonds issued for Willamette Falls, Forest Park and Main Street are included in the Department's budget. Non Measure 76 Lottery Funds will be used to pay the Debt Service until it is paid off.

Section 1: Budget Principles

- a. Dedicated lottery funds will be used as constitutionally directed for: "protection, repair, operation, creation and development of state parks, ocean shores and public beach access areas, historic sites and recreation areas [and] for the following purposes:
 (1) maintain, construct, improve, develop, manage and operate state park and recreation facilities, programs and areas;
 (2) acquire real property(3) operate grant programs for local government.
- b. General operations of the Department will be funded with a mix of other and lottery funds with the other funds primarily coming from Parks User Fees and Recreational Vehicle registration fees. Dedicated funds will be spent according to their specific purpose.
- c. The Department is committed to maintaining the following programs as adopted by the Commission in its Investment Strategy and will allocate dedicated lottery funds in each biennium.
 - i. Facility Investment Program (FIP) for maintenance, repair, reduction of backlog and enhancement of park facilities.
 - ii. Acquisition for the acquisition of real property for the creation and operation of state parks, ocean shores public beach access areas, recreation and historic sites or because of natural, scenic, cultural, historic and recreational value
 - iii. Local Government Grant Program to assist local governments in accomplishing park and recreation purposes
- d. Federals funds will be maximized for the greatest benefit to the Department.
- e. Review user fees biennially and adjust as necessary to accommodate for inflation, parity, and other factors, while ensuring that parks are maintained at the current standards or better while remaining accessible. Ideally, under Policy Option Package 104, set fees move flexibility to keep them affordable, but earn revenue more in line with the high quality Oregon State Park experience.

Section 2: Budget Objectives

- a. Ensure the long-term sustainability of Oregon's state park and heritage systems.
- b. Create recreation and heritage experiences that meet the needs of a diverse population.
- c. Build a strong relationship with Oregon communities through grants and expertise so we can connect Oregonians to a more complete recreational experience.
- d. Strengthen, and develop, mutually beneficial partnerships with other state, federal and local agencies, tribal governments, communities, service groups, volunteer organizations and private businesses.
- e. Balance repairs and improvements to existing parks against strategic, affordable new acquisitions.
- f. Use technology to better serve our customer's needs, and earn new revenue as a consequence.
- g. Maintain current service levels in the state park and heritage systems without expanding agency responsibilities into new areas.

.

2017-19 Key Performance Measures

- 1. Park Visitation- Visitors per acre of Oregon Parks and Recreation Department property.
- 2. Heritage Program Benefits- Number of properties, sites, or districts that benefit from an OPRD-managed heritage program.
- 3. Grant Programs- Percent of Oregon Communities that benefit from an OPRD-managed grant program.
- 4. Property Acquisition- Recreation lands index: Park lands and waters acquired by OPRD as a percentage of total goal. (Linked to Oregon Benchmark #91)
- 5. Facilities Backlog-Percent reduction in facilities backlog since 1999.
- 6. Customer Satisfaction- Percent of customers rating their satisfaction with the agency's customer service as "good" or "excellent": overall customer service, timeliness, accuracy, helpfulness, expertise and reliability of information.
- 7. Commission Best Practices- Percent of total best practices met by the State Parks and Recreation Commission.

The September 2016 Key Performance Measures report is located in the Special Reports section.

	Program Prioritization for 2017-19																		
				rks and Recreation Departm	ent														
2017-	19 Bien	nium	Current Se	rvice Level										Agency I	Number:	63400			
					Program/Di	vision P	riorities for	2017-19 Rid	nnium										
1	2	3	Δ	5	6	7	8	9	10	12	14	15	16	17	18	19	20	21	22
Pri (rank	ority ed with hest ty first)	Agency Initials	Program or Activity Initials	Program Unit/Activity Description	Identify Key Performance Measure(s)	Primary Purpose Program- Activity Code	GF	LF	OF	FF	TOTAL FUNDS	Pos.	FTE	New or Enhanced Program (Y/N)	Included as Reduction Option	Legal Req. Code (C, D, FM, FO,	Legal Citation	Explain What is Mandatory (for C, FM, and FO Only)	
Agcy	Prgm/														(Y/N)	S)			
1	Div 1	OPRD	Park Exp	Park Experiences - field operations, interpretive services, natural resources, Ops engineering	634.1,4,6	11		46,948,113	51,845,998	2,123,199	\$ 100,917,310	718	450.10	,	Y	<i>(</i>			A policy package adds additional positions and funding for park operations. ARB reductions options list includes removal of inflation and across the board reductions to this program. Additional reductions are made to reduce small grant limitation.
2	1	OPRD	Heritage prg	Heritage Programs	634.2,3	11		2,397,958	760,414	1,268,131	\$ 4,426,503	17	17.00		Y \	′ FO	see below (a)	See notes with Criteria	A policy package adjusts funding for two positions. ARB reductions options list includes removal of inflation and across the board reductions to this program.
3	1	OPRD	FIP	Facilities Investment Program	634.1,4,5,6	11		16,902,011	3,290,749	1,742,574	\$ 21,935,334	13	13.00	,	r Y	<i>,</i>			A policy package adds additional funding for maintenance and repair. ARB reductions options list includes removal of inflation from this program; additional reductions are made to funding for maintenance and repair.
4	1	OPRD	Bus Svcs	Business Services - reservation and distribution center	634.1,6	11		3,367,331	3,558,630		\$ 6,925,961	27	25.10	١	١ ١	,			ARB reductions options list includes removal of inflation and across the board reductions to this program.
5	2	OPRD	Rec Grants	Recreation Grants	634.3	11		12,090,303	2,054,266	4,035,284	\$ 18,179,853	5	5.00	,	,	r FO	see below (b)	See notes with Criteria	Grant funds are carried over in a policy pacakge. ARB reductions options list includes removal of inflation from this program.
6	3	OPRD	Heritage grt	Heritage Grants	634.3	11		644,868	230,214	702,155	\$ 1,577,237			,	Y Y	r FO	see below (a)	See notes with Criteria	Grant funds are carried over in a policy pacakge. ARB reductions options list includes removal of inflation and across the board reductions to this program.
7	2	OPRD	Acq	Property Acquisition Program	634.1,4,6	11		1,555,500			\$ 1,555,500			,	r \	,			A policy pacakge adds additional funding for acquistions. ARB reductions options list includes removal of inflation from this program; additional reductions are made to funding for acquisitions.
8	2	OPRD	T&S	Trust and Dedicated Accounts	634.1,5,6	11		499,899	6,140,612		\$ 6,640,511			,	r \	,			A policy package adds additional funds for preventive maintenance. ARB reductions options list includes removal of inflation from this program.
9	1	OPRD	Ext Relation	External Relationships - communication with the public, recreation research	634.1,6	11		1,587,194	1,682,918		\$ 3,270,112	8	8.00	,	Y	,			A policy package adds additional staff to this program. ARB reductions options list includes removal of inflation and across the board reductions to this program.
10	4	OPRD	ATV Prog	ATV program and grants	634.3,4,6	11			10,790,396		\$ 10,790,396	7	7.00	١	,				ARB reductions options list includes removal of inflation and across the board reductions to this program.

Add with Agency Program Unit/Activity Description			·				·····			900							•		
2 3 4 5 6 7 3 6 10 12 14 15 15 17 18 18 18 18 18 18 18		l	J	J	<u></u>	1	ļ	1			<u> </u>	L			l	J			
Figure of Management Code of Commission (CA) (An office of Code of Cod	, .	,																	
Posture Post	2	3	4	5	6	7	8	9	10	12	14	15	16	17	18		20	21	22
No. GMD Delicition Deli	ighest ority first)		Activity		Performance	Purpose Program- Activity	GF	LF	OF	FF		Pos.	FTE	Enhanced Program	as Reduction Option	Req. Code (C, D, FM, FO,	Legal Citation	Explain What is Mandatory (for C, FM, and FO Only)	
NR DPRD Data Sec	Prgm/																		
NR CPRD Deet Dec	- 5.0				<u> </u>			1			s -								
NR OPRD OP	R NR	OPRD	Debt Svc	OEC Debt Service	1	11	***************************************	834,165			\$ 834,165	0	0.00	N	N	D			
NR OPRD Agrillance processes in the program of the processes of the proces	R NR	OPRD	Debt Svc	includes Willamette Falls, Forest		11		2,213,444	0		\$ 2,213,444	0	0.00	N	N	D			
R ORD Amprovement appropriate the protection of the program relation and protection of the prote	R NR	OPRD	DO/Comm		634.6,7	11		779,370	807,881		\$ 1,587,251	3	3.00	N	Y				removal of inflation and across the
Application of the program and the North Section of the Section of the Program of the North Section Sect	NR	OPRD	Agy Improve	policy, program review and	634.6	11		134,511	143,275		\$ 277,786	1	1.00	N	Y				ARB reductions options list includes removal of inflation and across the
99719970 91628285 9,871343 \$201219608 7. Primary Purpose Program/Activity Exists 1 Chul Justice 2 Community Neelopment 3 Community Neelopment 4 Administrative Function 5 Community Neelopment 5 Community Neelopment 6 Community Neelopment 7 Pediation Set Sull Development 8 Sull Development 9 Federal - Optional (once you choose to participate, certain requirements exist) 9 Sultaviory 1 Receased program activity or the Agency as a whole 1 Receased program	R NR	OPRD	Adm Svcs	Administrative functions - Acctg, Budget, IT, HR, Procument,	634.1,6	11		9,765,303	10,322,942		\$ 20,088,245	46	46.00	Y	Y				A policy package adds additional staff to this program. ARB reductions options list includes removal of inflation and across the board reductions to this
99719970 91628295 9871343 201279909 7. Primary Purpose Program/Activity Exists 1 (Ivil Justice Constitutional Patrice) 1 (Ivil Justice Constitutional Patrice) 2 Community Development Code Constitutional Constitution Constitutional Constitution Constitutional Constitution Constitutional Constitution Constitutional Constitution Constitution Constitutional Constitution Constitutional Constitution Constitution Constitution Constitution Constitutional Constitution											\$ -								
7. Primary Purpose Program/Activity Exists 1 Civil Justice 2 Community Development 3 Consumer Protection 4 Administrative Function 5 Ciminal Justice 6 Economic Development 7 Efection As Skill Development 8 Emergency Services 9 Environmental Protection 1 Public Health 1 Research Indicated Social Support 1 Research Indicated Social Support 1 Research Indicated Social Support 1 Research Program activity for the Agency as a whole 1 Research Program Social Support 1 Research Indicated Social Support 2 Social Support 2 Social Support 3 Research Indicated Social Support 3 Research Indicated Social Support 3 Research Indicated Social							-	00,110,010	0.,020,200	0,0,00	V = 0 · , = · 0 , 0 0 0	845	575.20						
7. Primary Purpose Program/Activity Exists 1 Civil Justice 1 Civil Justice 2 Community Development 3 Consumer Protection 4 Administrative Function 5 Comministrative Function 6 Federal - Mindatory 7 Federal - Mindatory 8 Statutory 8 Statutory 8 Statutory 9 Statutory 9 Cooperative activities 9 Environmental Protection 1 Receasion, Heritage, or Cultural 1 Receasion, Heritage, or Cultural 1 Receasion, Heritage, or Cultural 1 Social Support 1 Civil Justice 9 Environmental Profession 1 Development 1 Receasion, Heritage, or Cultural 1 Social Support 2 Social Support 3 Social Support 4 Social Support 5 Social Support 5 Social Support 5 Social Support 5 Social Support 6 Social Support 7 Social Support 7 Social Support 7 Social Support 7 Social Support 8 Social Support 8 Social Support 9											201219608								
3 Consume Protection 4 Administrative Function 5 Comministrative Function 6 Economic Development 7 Education & Skill Development 8 Emergency Services 9 Environmental Protection 10 Public Heath 11 Recreation, Heritage, or Cultural 12 Social Support Document criteria used to prioritize activities: OPRD based the prioritization on the Agency Mission and the Investment Strategy. These items have been approved the by the Oregon Parks and Recreation. Commission. In addition, OPRD reviewed the required 10 percent reduction list and internal prioritizations maintained in case Other or Lottery Funds decline substantially to maintain consistent priority rankings. OPRD has constitutionally dedicated funding but not programs. Therefore, there are no "C's" in Column 19. NR - Nct ranked based on the instructions. While the state is not required to accept federal funds from the Land and Water Consensation Fund (LWCF) or Recreation Trails Program (RTP), However, these programs primarily pass these funds on other entities in the state - cities and counties. Once LWCF funds have been accepted and grants awarded, OPRD has a responsibility to inspect and counties. Once LWCF funds have been accepted and grants awarded, OPRD has a responsibility to inspect and counties. Once LWCF funds the been accepted or in case of the funds to carry out SHPO functions, doing so allows Oregors. Nistoric properties to benefit from those programs. It also provides the state a streamlined method for handling the cultural resource reviews required of all federally funded or licensed projects in the state captors. SHPO		7. Primary Purpose Program/Activity Exists 1 Civil Justice							С	Constitu	tional	nt Code		(b) Land and Water Conservation Program - Public Law 88-578.78 Stat 897 Title 16					
4 Administrative Function 5 Criminal Justice 5 Statutory (b) Natural Heritage Program - United States Endangered Species Act of 1973. Cooperative Endangered Species Act of 1973. Cooperative Endangered Species Conservation Fund (Section 6 7 Education & Skill Development 8 Emergency Services 9 Environmental Protection 10 Public Health 11 Recreation, Heritage, or Cultural 12 Social Support 11 Recreation, Heritage, or Cultural 12 Social Support 12 Social Support 13 Cooperative Endangered Species Conservation Fund (Section 6 9 Environmental Protection 10 Public Health 11 Recreation, Heritage, or Cultural 12 Social Support 12 Social Support 13 Cooperative Endangered Species Conservation Fund (Section 6 9 Environmental Protection 14 Social Support 15 Social Support 16 Statutory 16 Statutory 16 Natural Heritage Program - United States Endangered Species Act of 1973. Cooperative Endangered Species Conservation Fund (Section 6 9 Endangered Species States Indicates Act of 1973. Cooperative Endangered Species Species Act of 1973. Cooperative Endangered Species Endangered Species Act of 1973. Cooperative Endangered Species Endangered Species Act of 1973. Cooperative Endangered Species Endangered Species Endangered Species Endangered Species Endangered Species Endangered Species Endangered Spe																	(b) Recreation		
Sistatutory (b) Natural Heritage Program - United States Endangered Species Act of 1973. 6 Economic Development 7 Education & Skill Development 8 Emergency Services 9 Emergency Services 9 Emergency Services 10 Prioritize each program activity for the Agency as a whole 11 Recreation, Heritage, or Cultural 12 Social Support Document criteria used to prioritize activities: OPRD based the prioritization on the Agency Mission and the Investment Strategy. These items have been approved the by the Oregon Parks and Recreation Commission. In addition, OPRD reviewed the required 10 percent reduction list and internal prioritizations maintained in case Other or Lottery Funds decline substantially to maintain consistent priority rankings. OPRD has constitutionally dedicated funding but not programs. Therefore, there are no "Cs" in Column 19. NR - Not ranked based on the instructions. OPRD is not required to accept federal funds from the Land and Water Consenation Fund (LWCF) or Recreation Trails Program (RTP). However, these programs primarily pass these funds on to other entities in the state - cities and counties. Once LWCF funds have been accepted and grants awarded, OPRD has a responsibility to inspect and certify past funded projects at least one every 5 years forever. While the state is not technically required to accept federal funds to carry out SHPO functions, doing so allows Oregon's historic properties to benefit from those programs. It also provides the state a streamlined method for handling the cultural resource reviews required of all federally funded or licensed projects in the state (approx. 250 projects per month, including numerous ODOT piects). Without the SHPO																			
7. Education & Skill Development grant program]. 18 U.S.C. §1535(c)(1) 8. Emergency Services 9. Environmental Protection 10. Public Health 11. Recreation, Heritage, or Cultural 11. Recreation, Heritage, or Cultural 12. Social Support Document criteria used to prioritize activities: OPRD based the prioritization on the Agency Mission and the Investment Strategy. These items have been approved the by the Oregon Parks and Recreation Commission. In addition, OPRD reviewed the required 10 percent reduction list and internal prioritizations maintained in case Other or Lottery Funds decline substantially to maintain consistent priority rankings. OPRD has constitutionally dedicated funding but not programs. Therefore, there are no "Cs" in Column 19. NR - Not ranked based on the instructions. OPRD is not required to accept federal funds from the Land and Water Conservation Fund (LWCF) or Recreation Trails Program (RTP). However, these programs primarily pass these funds on to other entities in the state - cities and counties. Once LWCF funds have been accepted and grants awarded, OPRD has a responsibility to inspect and certify past funded projects at least one every 6 years forever. While the state is not technically required to accept federal funds to carry out SHPO functions, doing so allows Oregon's historic properties to benefit from those programs. It also provides the state approx. 25 projects by method of lall federally funded or licensed projects in the state (approx. 25 projects by method or licensed projects in the State (approx. 25 projects by method or licensed projects in the State (approx. 25 projects by method or licensed projects in the State (approx. 25 projects by method or licensed projects in the State (approx. 25 projects by method or licensed projects in the State (approx. 25 projects by method or licensed projects in the State (approx. 25 projects by method or licensed projects in the State (approx. 25 projects by method or licensed projects in the State (approx. 25 projects by method or l																		tage Program - United Sta	
8 Emergency Services 9 Environmental Protection 10 Public Health 11 Recreation, Heritage, or Cultural 12 Social Support Document criteria used to prioritize activities: 0PRD based the prioritization on the Agency Mission and the Investment Strategy. These items have been approved the by the Oregon Parks and Recreation Commission. In addition, OPRD reviewed the required 10 percent reduction list and internal prioritizations maintained in case Other or Lottery Funds decline substantially to maintain consistent priority rankings. OPRD has constitutionally dedicated funding but not programs. Therefore, there are no "C's" in Column 19. NR - Not ranked based on the instructions. OPRD is not required to accept federal funds from the Land and Water Conservation Fund (LWCF) or Recreation Trails Program (RTP). However, these programs primarily pass these funds on to other entities in the state - cities and counties. Once LWCF funds have been accepted and grants awarded, OPRD has a responsibility to inspect and certify past funded projects at least one every 5 years forever. While the state is not technically required to accept federal funds to carry out SHPO functions, doing so allows Oregon's historic properties to benefit from those programs. It also provides the state a streamlined method for handling the cultural resource reviews required of all federally funded or licensed projects in the state deprox. 250 projects per month, including numerous ODOT projects), Without the SHPO																			
9 Environmental Protection 10 Public Health Prioritize each program activity for the Agency as a whole 11 Recreation, Heritage, or Cultural 12 Social Support Document criteria used to prioritize activities: OPRD based the prioritization on the Agency Mission and the Investment Strategy. These items have been approved the by the Oregon Parks and Recreation Commission. In addition, OPRD reviewed the required 10 percent reduction list and internal prioritizations maintained in case Other or Lottery Funds decline substantially to maintain consistent priority rankings. OPRD has constitutionally dedicated funding but not programs. Therefore, there are no "C's" in Column 19. NR - Not ranked based on the instructions. OPRD is not required to accept federal funds from the Land and Water Conservation Fund (LWCF) or Recreation Trails Program (RTP). However, these programs primarily pass these funds on to other entities in the state - cities and counties. Once LWCF funds have been accepted and grants awarded, OPRD has a responsibility to inspect and certify past funded projects at least one every 5 years forever. While the state is not technically required to accept federal funds to carry out SHPO functions, doing so allows Oregon's historic properties to benefit from those programs. It also provides the state a streamlined method for handling the cultural resource reviews required of all federally funded or licensed projects in the state (aprox. 250 projects per month, including numerous). Without the SHPO										ıt								grant program). 16 U.S.C	. §1535(c)(1)
Prioritize each program activity for the Agency as a whole 11 Recreation, Heritage, or Cultural 12 Social Support Document criteria used to prioritize activities: 0PRD based the prioritization on the Agency Mission and the Investment Strategy. These items have been approved the by the Oregon Parks and Recreation Commission. In addition, OPRD reviewed the required 10 percent reduction list and internal prioritizations maintained in case Other or Lottery Funds decline substantially to maintain consistent priority rankings. 0PRD has constitutionally dedicated funding but not programs. Therefore, there are no "Cs" in Column 19. NR - Not ranked based on the instructions. 0PRD is not required to accept federal funds from the Land and Water Consenation Fund (LWCF) or Recreation Trails Program (RTP). However, these programs primarily pass these funds on to other entities in the state - cities and counties. Once LWCF funds have been accepted and grants awarded, OPRD has a responsibility to inspect and certify past funded projects at least one every 5 years forever. While the state is not technically required to accept federal funds to carry out SHPO functions, doing so allows Oregon's historic properties to benefit from those programs. It also provides the state a streamlined method for handling the cultural resource reviews required of all federally funded or licensed projects in the state (approv. 250 projects per month, including numerou ODOT projects). Without the SHPO																			
Document criteria used to prioritize activities: 12 Social Support									. 1010011011										
Document criteria used to prioritize activities: OPRD based the prioritization on the Agency Mission and the Investment Strategy. These items have been approved the by the Oregon Parks and Recreation Commission. In addition, OPRD reviewed the required 10 percent reduction list and internal prioritizations maintained in case Other or Lottery Funds decline substantially to maintain consistent priority rankings. OPRD has constitutionally dedicated funding but not programs. Therefore, there are no "C's" in Column 19. NR - Not ranked based on the instructions. OPRD is not required to accept federal funds from the Land and Water Conservation Fund (LWCF) or Recreation Trails Program (RTP). However, these programs primarily pass these funds on to other entities in the state - cities and counties. Once LWCF funds have been accepted and grants awarded, OPRD has a responsibility to inspect and certify past funded projects at least one every 5 years forever. While the state is not technically required to accept federal funds to carry out SHPO functions, doing so allows Oregon's historic properties to benefit from those programs. It also provides the state a streamlined method for handling the cultural resource reviews required of all federally funded or licensed projects in the state (approx. 250 projects per month, including numerous ODD7 projects). Without the SHPO	Prioritiz	ze each p	rogram activi	ty for the Agency as a whole			11	Recreation, He	eritage, or Cultur	ral									
OPRD based the prioritization on the Agency Mission and the Investment Strategy. These items have been approved the by the Oregon Parks and Recreation Commission. In addition, OPRD reviewed the required 10 percent reduction list and internal prioritizations maintained in case Other or Lottery Funds decline substantially to maintain consistent priority rankings. OPRD has constitutionally dedicated funding but not programs. Therefore, there are no "C's" in Column 19. NR - Not ranked based on the instructions. OPRD is not required to accept federal funds from the Land and Water Conservation Fund (LWCF) or Recreation Trails Program (RTP). However, these programs primarily pass these funds on to other entities in the state - cities and counties. Once LWCF funds have been accepted and grants awarded, OPRD has a responsibility to inspect and certify past funded projects at least one every 5 years forever. While the state is not technically required to accept federal funds to carry out SHPO functions, doing so allows Oregon's historic properties to benefit from those programs. It also provides the state a streamlined method for handling the cultural resource reviews required of all federally funded or licensed projects in the state (approx. 250 projects per month, including numerous ODD7 projects). Without the SHPO							12	Social Support											
NR - Not ranked based on the instructions. OPRD is not required to accept federal funds from the Land and Water Conservation Fund (LWCF) or Recreation Trails Program (RTP). However, these programs primarily pass these funds on to other entities in the state - cities and counties. Once LWCF funds have been accepted and grants awarded, OPRD has a responsibility to inspect and certify past funded projects at least one every 5 years forever. While the state is not technically required to accept federal funds to carry out SHPO functions, doing so allows Oregon's historic properties to benefit from those programs. It also provides the state a streamlined method for handling the cultural resource reviews required of all federally funded or licensed projects in the state (approx. 250 projects per month, including numerous ODDT projects.) Without the SHPO	OPRD Parks a in case	based to and Rec e Other o	he prioritizat reation Com or Lottery Fu	ion on the Agency Mission and the imission. In addition, OPRD reviewe ands decline substantially to maintai	ed the required in consistent pr	10 percei iority rank	nt reduction I ings.	list and internal	wed the by the I prioritizations	Oregon maintained									
OPRD is not required to accept federal funds from the Land and Water Conservation Fund (LWCF) or Recreation Trails Program (RTP). However, these programs primarily pass these funds on to other entities in the state - cities and counties. Once LWCF funds have been accepted and grants awarded, OPRD has a responsibility to inspect and certify past funded projects at least one every 5 years forever. While the state is not technically required to accept federal funds to carry out SHPO functions, doing so allows Oregon's historic properties to benefit from those programs. It also provides the state a streamlined method for handling the cultural resource reviews required of all federally funded or licensed projects in the state (approx. 250 projects per month, including numerous ODDT projects). Without the SHPO	-		-		s. Therefore, th	ere are no	o "C's" in Col	umn 19.											
However, these programs primarily pass these funds on to other entities in the state - cities and counties. Once LWCF funds have been accepted and grants awarded, OPRD has a responsibility to inspect and certify past funded projects at least one every 5 years forever. While the state is not technically required to accept federal funds to carry out SHPO functions, doing so allows Oregon's historic properties to benefit from those programs. It also provides the state a streamlined method for handling the cultural resource reviews required of all federally funded or licensed projects in the state (approx. 250 projects per month, including numerous ODOT projects). Without the SHPO								_											
to benefit from those programs. It also provides the state a streamlined method for handling the cultural resource reviews required of all federally funded or licensed projects in the state (approx. 250 projects per month, including numerous ODOT projects). Without the SHPO	Howeve	er, these	e programs	primarily pass these funds on to oth	ner entities in th	ne state - o	cities and cou	unties. Once L'	WCF funds hav	ve been									
	While to bene federall	the state efit from ly funded	e is not techr those progra d or license	nically required to accept federal fun ams. It also provides the state a stri d projects in the state (approx. 250	nds to carry out eamlined meth projects per m	SHPO fu	nctions, doing	g so allows Or tural resource	egon's historic reviews require	properties ed of all									
	+			1															

Reduction Options

The Oregon Parks and Recreation Department modified current service level budget includes \$97,376,603 Parks and Natural Resource Funds (Lottery), \$2,213,444 Lottery Funds, \$90,583,022 Other Funds, and \$9,871,343 Federal Funds. Major business activities supported by these funds are: Operations, Facility Investment Program, Grant Programs, Heritage and Community Programs, and Administration. These activities include: 1) Legislatively established parks and recreation programs, including Historic and Cultural preservation, Scenic Waterways, Willamette Greenway, Ocean Shores, Recreational Trails and; 2) essential operating services including personnel, payroll, accounting, reporting, budgeting, information services, publicity and publications, purchasing, fleet, property management and operation of the state park system. The department's operating budget is 71.72% of the total current service level budget. The remainder is a combination of pass-through funds to local governments, non-profit groups, and other government entities; acquisition, development and facility investment funds; debt service costs; and charges from other state agencies. The proposed reductions options are as follows, by priority and fund type:

ACTIVITY OR PROGRAM	DESCRIBE REDUCTION	AMOUNT AND FUND TYPE	RANK AND JUSTIFICATION
(Which program or activity will not be undertaken)	(Describe the effects of this reduction. Include positions and FTE in 2017-19 and 2019-21)	(GF, LF, OF, FF. Identify Revenue Source for OF, FF)	(Rank the activities or programs not undertaken in order of lowest cost for benefit obtained)
1. Remove standard inflation.	Eliminates the standard inflation of 3.7% (4.1% on Professional Services) granted during the budget building process.	\$1,418,135 LF \$1,570,904 OF \$ 316,926 FF	Costs to operate the park system will continue to rise and the impact will reduce the services available to visitors. May impact KPM #6 Customer Satisfaction.
2. Reduce small grant limitation.	Agency will not seek small, one time grants that are Other or Federal funds for projects throughout the Department.	\$2,718,394 OF \$ 670,208 FF	This will hinder efforts to complete projects and park development by reducing total funds available. Will defer costs of necessary projects to future biennia.
3. Reduce Acquisition program.	Reduces funding available to the Department for the purchase of property.	\$555,500 LF	This reduction may impede the Department's efforts to acquire additional recreational opportunities and require the Department to forgo opportunities to meet current and future needs, to protect significant resources,

		<u> </u>		
			scenic and historic areas when	
			they become available. Impacts	
4.4. (1.1. 1.00)		***	KPM #4 Property Acquisition.	
4. Across the board 6%	Take an across the board	\$3,707,188 LF	Programs funded with Other and	
reductions in the Director's	reduction in Other and Lottery	\$4,051,588 OF	Lottery funds include all field	
Office, Central Services and	Funds impacting primarily		operations, reservation and	
Direct Services.	services and supplies where		information services, public	
	possible.		information services (brochures,	
			maps etc). A reduction to these	
			programs will reduce customer	
			service. Would reduce	
			maintenance and cleaning of park	
			facilities, provision of information	
			to potential park visitors, and	
			marketing efforts. Could result in	
			loss of revenue to the Department.	
			Impacts KPM #6 Customer	
			Satisfaction.	
5. Across the board 6%	Take an across the board	\$233,525 LF	Programs funded with these Other	
reductions in the Heritage	reduction in Other and Lottery	\$720,239 OF	and Lottery funds includes the staff	
programs and grants, Grant	Funds impacting primarily		and programs that work with	
Administration and the ATV	services/supplies where		communities related to historic	
program.	possible and grant awards		preservation and provide	
	where necessary.		associated grants; bicycle	
			recreation, scenic waterways and	
			other grant administration	
			functions.	
6. Reduce facilities	Reduce funding available to	\$4,044,657 LF	This program's purpose is to	
construction and	the Department for		complete major maintenance,	
maintenance program.	maintenance, repair and		preventive maintenance and	
	enhancement of park		repairs to park facilities. The	
	properties.		program also includes	
			enhancements and upgrades that	
			coincide with major maintenance	
			and repairs. Program reductions	
			will hinder the agency's efforts to	

Budget	Narrative

	reduce deferred maintenance
	projects This action will not result
	in any long term savings. Delays in
	maintenance could actually result
	in higher overall costs. Impacts
	KPM #5 Facilities Backlog.

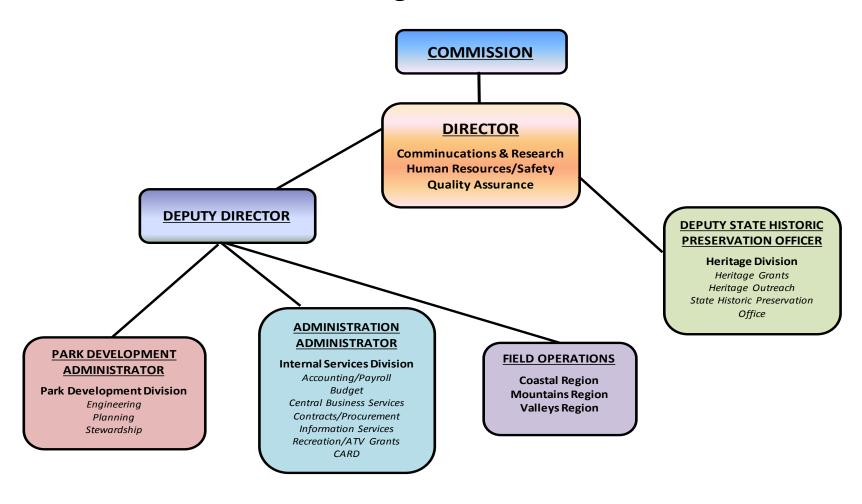
Summary of 2017-19 Budget

Oregon Parks and Recreation Department

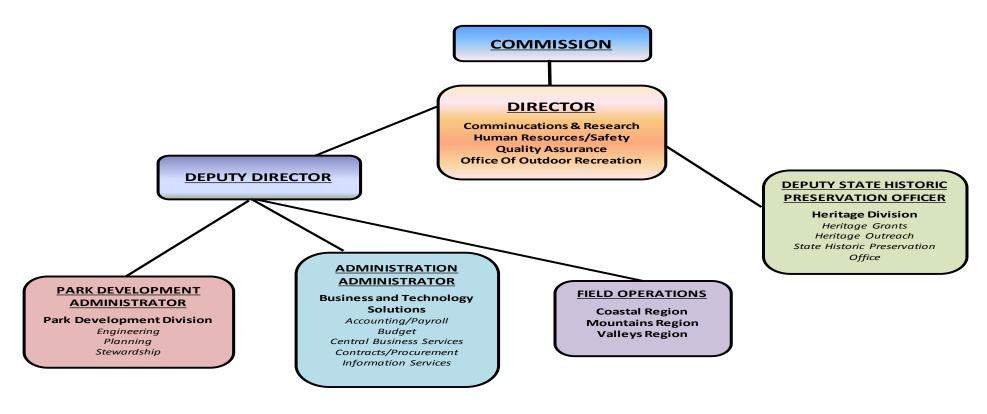
	TOTALS			FUND TYPE						
	POS	FTE	ALL	General	Lottery	Other	Federal	Nonli	mited	
			FUNDS	Fund	Funds	Funds	Funds	Other	Federal	
2015-17 LEGISLATIVELY ADOPTED BUDGET	847	576.26	201,949,907		81,406,896	108,236,201	12,306,810			
Emergency Board Actions (through 3/2016)			3,679,705		1,510,405	2,131,063	38,237			
2015-17 Legislatively Approved Budget	847	576.26	205,629,612		82,917,301	110,367,264	12,345,047			
Base Budget Adjustments:										
Net Cost of 2015-17 Position Actions:										
Administrative, Biennialized E-Board, Phase-Out	(2)	(1.06)	5,292,799		2,208,579	3,050,112	34,108			
Estimated Cost of 2017-19 Merit Increase										
Base Debt Service Adjustment			1,365,253		1,365,253					
Base Nonlimited Adjustment										
Capital Construction Adjustment										
Subtotal: 2017-19 Base Budget	845	575.20	212,287,664		86,491,133	113,417,376	12,379,155			
Essential Packages:										
Package No. 010										
Vacancy Factor (Increase)/Decrease			(197,584)		(85,012)	(112,572)				
Non-PICS Personal Service Increase/(Decrease)			489,658		201,338	285,729	2,591			
Subtotal			292,074		116,326	173,157	2,591			
Package No. 021/022										
021 - Phased-In Programs Excl. One-Time Costs										
022 - Phase-Out Programs and One-Time Costs			(15,930,303)		(970,000)	(12,133,011)	(2,827,292)			
Subtotal			(15,930,303)		(970,000)	(12,133,011)	(2,827,292)			
Package No. 031/032/033										
Cost of Goods & Services Increase/(Decrease)			2,769,165		1,795,486	729,553	244,126			
State Govt Service Charges Increase/(Decrease)			1,801,008		576,098	1,152,147	72,763			
Subtotal			4,570,173		2,371,584	1,881,700	316,889			
Package No. 040										
Mandated Caseload Increase/(Decrease)										
Package No. 050										
Fund Shifts					11,509,120	(11,509,120)				
Package No. 060										
Technical Adjustments					201,807	(201,807)				
Subtotal: 2017-19 Current Service Level Budget	845	575.20	201,219,608		99,719,970	91,628,295	9,871,343			

2017-19 Current Service Level - Page 1 Subtotal	845	575.20	201,219,608		99,719,970	91,628,295	9,871,343		
Package No. 070									
Revenue Shortfalls			(1,045,273)			(1,045,273)			
			(1,043,273)			(1,043,273)			
Subtotal: 2017-19 Modified Current Service Level	845	575.20	200,174,335		99,719,970	90,583,022	9,871,343		
		TOTAI	S			FUND T	YPE		•
	POS	FTE	ALL	General	Lottery	Other	Federal	Nonli	mited
			FUNDS	Fund	Funds	Funds	Funds	Other	Federal
Emergency Board Packages:									
(List ORBITS Package number and title)									
Subtotal Emergency Board Packages									
Policy Packages:									
090 Analyst Adjustments									
091 Statewide Adjustment DAS Chngs									
092 Statewide AG Adjustments									
101 Standard Operational Needs			1,215,418		153,861	1,061,557			
102 Honor Grant Award Obligations			9,130,659			2,604,154	6,526,505		
103 Update Camping Rates			42,910			42,910			
104 Flex Fees in Limited Way to Earn Average Rates									
105 Invest in People Who Serve	27	23.13	3,850,712		2,338,506	1,512,206			
106 Invest in New & Expanded Parks for Oregonians									
107 Invest to Maintain Parks			992,811		992,811				
108 Support Salmonberry Trail									
801 LFO Analyst Adjustments			1,402,252		354,026	1,048,226			
810 Statewide Adjustments			(4,663,290)		(2,776,024)	(1,879,341)	(7,925)		
811 Budget Reconciliation Adjustments (HB 5006)			5,111,682			5,111,682			
812 Vacant Position Elimination	(6)	(3.16)	(381,170)		(185,933)	(195,237)			
813 Policy Bills	1	0.88	218,894	218,894					
Subtotal Policy Packages	22	20.85	16,920,878	218,894	877,247	9,306,157	6,518,580		
Total: 2017-19 Budget	867	596.05	217,095,213	218,894	100,597,217	99,889,179	16,389,923		
Percent Change From 2015-17 Leg. Approved	2.4%	3.4%	5.6%	0.0%	21.3%	-9.5%	32.8%	0.0%	0.0%
Percent Change From Current Service Level Budget	2.6%	3.6%	7.9%	0.0%	0.9%	9.0%	66.0%	0.0%	0.0%
<i>S</i> .							111070		

Oregon Parks and Recreation Department 2015-17 Organization Chart



Oregon Parks and Recreation 2017-19 Organization Chart



Bud	get Narrative
2017-19 Legislatively Adopted Budget	Page A-26
2017-19 Legislatively Adopted Budget	Page A-26

Version: Z - 01 - Leg. Adopted Budget

Agencywide Program	Unit Summary
2017-19 Biennium	

Summary Cross Reference Number	Cross Reference Description	2013-15 Actuals	2015-17 Leg Adopted Budget	2015-17 Leg Approved Budget	2017-19 Agency Request Budget	2017-19 Governor's Budget	2017-19 Leg Adopted Budget
100-10-00-00000	Directors Office						
	General Fund	-	-	-	-	-	218,894
	Lottery Funds	1,592,517	1,898,832	1,938,354	913,881	909,211	904,444
	Other Funds	2,420,244	2,884,839	2,945,627	951,156	946,252	941,247
	All Funds	4,012,761	4,783,671	4,883,981	1,865,037	1,855,463	2,064,585
200-10-00-00000	Central Services						
	Lottery Funds	12,809,606	11,587,947	11,795,390	17,917,088	17,588,019	16,137,822
	Other Funds	18,651,049	24,474,106	24,795,374	15,721,624	15,376,094	14,793,148
	All Funds	31,460,655	36,062,053	36,590,764	33,638,712	32,964,113	30,930,970
300-10-00-00000	Park Development						
	Lottery Funds	19,068,532	18,740,607	18,808,381	20,457,511	20,450,322	19,372,489
	Other Funds	2,257,562	3,675,630	3,690,475	3,290,749	3,290,749	3,274,456
	Federal Funds	1,390,943	2,659,158	2,668,181	1,742,574	1,742,574	1,742,574
	All Funds	22,717,037	25,075,395	25,167,037	25,490,834	25,483,645	24,389,519
400-10-00-00000	Direct Services						
	Lottery Funds	33,475,950	35,319,480	36,379,142	51,210,702	51,210,702	48,698,465
	Other Funds	57,382,246	61,456,840	63,121,442	65,189,267	62,908,430	60,900,102
	Federal Funds	623,762	2,226,540	2,255,754	2,123,199	2,123,199	2,123,199
	All Funds	91,481,958	99,002,860	101,756,338	118,523,168	116,242,331	111,721,766
Agency Request			Governor's Budget		Age	ncywide Program Un	egislatively Adopted

Agency Number: 63400

Version: Z - 01 - Leg. Adopted Budget

Agencywide Pro	gram Unit	Summary
2017-19 Bienniu	m	

Summary Cross Reference Number	Cross Reference Description	2013-15 Actuals	2015-17 Leg Adopted Budget	2015-17 Leg Approved Budget	2017-19 Agency Request Budget	2017-19 Governor's Budget	2017-19 Leg Adopted Budget
500-10-00-00000	Community Support and Grants						
	Lottery Funds	11,783,775	13,860,030	13,996,034	15,593,684	15,472,638	15,483,997
	Other Funds	13,292,902	15,744,786	15,814,346	14,933,616	14,933,616	19,980,226
	Federal Funds	7,343,493	7,421,112	7,421,112	12,532,075	12,532,075	12,524,150
	All Funds	32,420,170	37,025,928	37,231,492	43,059,375	42,938,329	47,988,373
600-10-00-00000	Oregon Exposition Center						
	General Fund	979,999	-	-	-	-	-
	Lottery Funds	935,995	-	-	-	-	-
	Other Funds	5,598,707	-	-	-	-	-
	All Funds	7,514,701	-	-	~	-	-
TOTAL AGENCY							
	General Fund	979,999	-	-	-	-	218,894
	Lottery Funds	79,666,375	81,406,896	82,917,301	106,092,866	105,630,892	100,597,217
	Other Funds	99,602,710	108,236,201	110,367,264	100,086,412	97,455,141	99,889,179
	Federal Funds	9,358,198	12,306,810	12,345,047	16,397,848	16,397,848	16,389,923
	All Funds	189,607,282	201,949,907	205,629,612	222,577,126	219,483,881	217,095,213

_____Agency Request 2017-19 Biennium

Governor's Budget

Legislatively Adopted
Agencywide Program Unit Summary - BPR010

Revenue Discussion

Park User Revenues

The Oregon Parks and Recreation Department collects user fees for overnight and day use facilities, and reservations. These user fees comprise a significant portion of revenues, and are primarily dedicated to operation of the state park system.

Overnight Camping Revenues

Many of the agency's parks offer overnight camping. Facilities range from individual full hook-up sites with water, electrical, and sewer, to primitive hiker-biker sites with few amenities. Specialty facilities available for rental include deluxe cabins and yurts featuring full kitchen and bathroom, standard cabins and yurts, and teepees. Group camps, other group overnight facilities, and horse camps are other popular types of facilities available at selected parks across the state.

Policy Package 103 would increase most camping rates by \$2, except for tent sites. (approved)

Policy Package 104 would allow flexible camping fees while maintaining an approved average rate per site type. (approved)

Day Use Revenues

The Oregon Parks and Recreation Department currently charges a day use parking fee at 26 state parks. Revenue generated from these fees is used to help offset park operations and maintenance costs. The fee is charged to park a vehicle at any time during daily operating hours. Also available for purchase are 12-month and 24-month passes that allow the permit holder unlimited daytime parking at all day use fee state parks across the state. Other day use fees include charges for use of group picnic and special meeting facilities at selected parks.

Reservation Revenues

A reservation fee is charged for making reservations at 43 reservation parks. Customers may call a toll-free number or use the internet to make a reservation up to nine months in advance through the agency's reservation system. Reservation fees are also charged at selected parks for use of group shelters, meeting halls, and particular day use facilities. Revenue to the Department is reduced by a fee charged for each reservation made through the internet by Active Networks – the provider of the internet reservation service.

Recreational Vehicle Registration Fees

Recreational vehicles in Oregon must be licensed every two years. Revenue from recreational vehicle license fees is shared between Oregon Parks and Recreation Department (OPRD) and the 36 Oregon counties. The Oregon Department of Transportation (ODOT) collects the fees, deducts administrative costs, and transfers the remaining funds to OPRD for use and distribution to the counties. The

counties share is 45% and OPRD's share is 55%.

Of the 45% that OPRD distributes to the counties, 90% is distributed through the Park Assistance Formula. The Park Assistance Formula uses data from a biennial survey of each county's number of campsites, and annual figures for number of recreational vehicle registrations and population as a percent of statewide figures, to determine the monthly county-by-county allotment. ORS 390.134 states that the counties must use this money for parks and recreation purposes.

The remaining 10% is reserved for the County Opportunity Grant Program. This program provides funding for the acquisition, development, rehabilitation, and planning of county park and recreation sites that provide overnight camping facilities.

Lottery Revenues

In November 1998, Ballot Measure 66 amended the Oregon Constitution dedicating 15% of the net lottery proceeds to a new Parks and Natural Resource fund. Half of these proceeds were dedicated to OPRD for the repair, operation and creation of state parks, ocean shore and public beach access areas, historic sites and recreation areas. The Legislature allocated these funds to administration and operations, local grants, facility maintenance, Oregon State Fair and Exposition Center, debt service, and acquisition. Ballet Measure 66 sunset in 2014 unless reauthorized by voters.

Ballot Measure 76 was passed by voters in November 2010, making permanent the language in Ballot Measure 66. In addition, constitutional language now requires that no less than 12% of the Lottery funds received by OPRD be used to provide grants to regional and local government entities to acquire property for public parks, natural areas, or outdoor recreation areas, or to develop or improve these sites.

The following table shows lottery monies received, expended, and carried forward for the bienniums 2013-15 through 2017-19:

	Lottery Receive	d, Expended, and C	arried Forward		
		2015-17		2017-19	2017-19
		Legislatively	2017-19	Governor's	Legislatively
	2013-15 Actuals	Approved Budget	Agency Request	Budget	Adopted Budget
Beginning Balance	20,016,014	13,533,716	26,948,608	27,498,096	28,217,312
Lottery Transfer	75,605,583	87,111,432	92,535,345	94,574,241	97,028,905
Interest	229,265	163,176	144,964	144,964	144,964
Expended	(75,730,473)	(81,234,945)	(103,045,257)	(105,630,892)	(100,597,217)
Ending Balance	20,120,389	19,573,379	16,583,660	16,586,409	24,793,964
Dedicated Funds:					
Local Government Grant Program	4,632,684	3,680,075	5,465,216	5,465,216	5,863,831
Cash Flow	3,200,000	8,210,000	7,390,000	7,390,000	7,390,000
Salary/Benefit Reserve		2,822,438	3,694,272	3,694,272	3,694,272
Total Dedicated	7,832,684	14,712,513	16,549,488	16,549,488	16,948,103

All-Terrain Vehicle Revenues

The 1999 Legislature transferred responsibility for an all-terrain vehicle (ATV) program from the Oregon Department of Transportation (ODOT) to the Oregon Parks and Recreation Department. This transfer became effective January 1, 2000. Revenues are generated for this program from two sources: fees collected for the issuance of operating permits and a portion of un-refunded fuel tax that is determined to be tax on fuel used by ATV's for off-road recreational purposes. The revenue from this program is dedicated to ATV programs and may not be used to fund other agency programs.

Additional Other Fund Sources

The Department receives additional Other Funds from a variety of sources. Many of these revenues are dedicated to specific purposes. For example, the Department receives funding from the Oregon State Marine Board for development and repair of boating facilities, and contract fees from the Oregon Department of Transportation for maintaining park roads and certain highway rest areas.

The Department also collects revenues from the sale of timber from thinning projects designed to reduce fire hazard and for improving forest health, park concessions, rental of park property and employee housing, miscellaneous use permits, and a portion of proceeds from sale of Salmon license plates which is transferred monthly from the Oregon Department of Transportation.

The Department also receives miscellaneous Other Fund grants and donations that are used to leverage existing funds for park projects. For example, collaborative efforts between the Marine Board and the Department have resulted in improvements to docks and boat ramps at several parks. These improvements would not have been accomplished without these matching funds.

Federal Funds

The Department receives federal funds from four major sources: 1) Historic Preservation Act; 2) Land and Water Conservation Fund; 3) Recreational Trails Program; and 4) Natural Heritage Program. These programs include funds that are passed on to local government, private individuals, and non-profit entities for specific grant projects. The Historic Preservation Act and Land and Water are funded through the Department of the Interior's National Park Service, the Recreational Trails Program is funded by the Federal Highway Administration, and the Natural Heritage Program is funded by the US Fish and Wildlife service.

The Department also receives miscellaneous federal grants as funding for specific projects. As with Other Funds miscellaneous grants, Federal grants are used to allow for greater improvements to park facilities than could not be accomplished with existing funds. Some grants require state match; none of these grants obligate funds beyond the life of the project.

DETAIL OF LOTTERY FUNDS, OTHER FUNDS AND FEDERAL FUNDS REVENUES

	ANDI	1			0047.40			
		ORBITS		2015-17			2017-19	
		Revenue	2013-15	Legislatively	2015-17	Agency	Governor's	Legislatively
Source	Fund	Acct	Actual	Approved	Estimated	Request	Budget	Adopted
Lotterv Funds								
Interest Earnings	Lot	0605	229,265	163,176	-	144,964	144,964	144,964
Transfers-In								
Intrafund	Lot	1010	_	1,359,390	-	762,690	1,309,428	1,309,428
From Dept. Adminst Serv (Dedicated Lottery - Measure 76)	Lot	1107	78,648,688	88,843,444	-	93,424,529	92,415,816	95,765,499
From Dept. Adminst Serv (Non-Dedicated Lottery - Non-Measure 76)	Lot	1107	-	-	_	2,213,444	2,213,444	1,318,425
From Department of Forestry	Lot					=,= : •, : : :	_,	.,,
Intrafund	Lot	2010	-	(1,359,390)	-	(762,690)	(1,309,428)	(1,309,428)
Administrative Services	Lot	2107		(,===,==,		, , , , , , , , , , , ,	(,===, -,	(, ,
Dept. of Forestry	Lot	2629	(23,198)	(49,656)	-	(55,019)	(55,019)	(55,019)
To Oregon Department of Transportation	Lot	2730	(20,000)	` - `	-	- 1	-	` -
Total Lottery Funds	Lot		78,834,755	88,956,964	-	95,727,918	94,719,205	97,173,869
Other Funds (Limited)								
Park User Fees	Oth	0255	46,577,934	43,985,678	48,892,965	50,687,721	50,687,721	50,687,721
Other Nonbusiness Lic & Fees	Oth	0210	1,582,043	2,086,327	1,587,696	2,131,121	2,131,121	2,131,121
Charges for Services	Oth	0410	21,479	-	-	-	-	-
Rents and Royalties	Oth	0510	1,453,462	-	4,383,862	-	-	-
Interest Earnings	Oth	0605	415,260	377,402	471,048	502,876	502,876	502,876
Sales Income	Oth	0705	2,677,275	2,578,575	970,170	2,929,540	2,929,540	2,929,540
Donations	Oth	0905	412,584	-	5,294,347	2,000,000	-	-
Grants (Non-Fed)	Oth	0910	411,866	-	-	-	-	-
Other Revenues	Oth	0975	1,434,389	8,199,058	300,000	7,865,517	7,865,517	8,913,743
Lottery Bonds Proceeds	Oth	0565	-	11,716,804	11,716,804	-	-	5,111,682
Transfers-In								
Intrafund	Oth	1010	-	1,845,739	-	-	-	-
From Dept. Adminst Serv	Oth	1107	5,000,000	-	-	-	-	-
Oregon Military Department	Oth	1248	39,612	-	-	-	-	-
From Marine Board	Oth	1250	427,397	400,000	555,108	400,000	400,000	400,000
Oregon Dept of Energy	Oth	1330	-	-	-	-	-	-
OR Business Development	Oth	1123	203,072	250,000	250,000	260,000	260,000	260,000
From Oregon Dept of State Lands	Oth	1141	-	-	-	-	-	-
From Oregon Department of Forestry	Oth	1629	4,950	25,000	25,000	65,000	-	-
From Oregon Department of Transportation	Oth	1730	48,857,901	46,322,776	35,754,575	48,071,828	48,071,828	48,071,828
From Dept of Fish/Wildlife	Oth	1635	-	-	249,892	-	-	-

DETAIL OF LOTTERY FUNDS, OTHER FUNDS AND FEDERAL FUNDS REVENUES

		ORBITS		2015-17			2017-19	
		Revenue	2013-15	Legislatively	2015-17	Agency	Governor's	Legislatively
Source	Fund	Acct	Actual	Approved	Estimated	Request	Budget	Adopted
Transfers-Out								
Intrafund	Oth	2010	-	(1,845,739)	-	-	-	-
To Counties	Oth	2080	(11,403,841)	(12,695,384)	-	(13,475,069)	(13,475,069)	(13,475,069)
To Oregon Department of Transportation	Oth	2730	(551,206)	(546,000)	(552,865)	(538,928)	(538,928)	(538,928)
To OR Business Development	Oth	2123	-	-	-	-	-	-
To Dept. of Agriculture	Oth	2603	-	-	-	-	-	-
To Dept. of Forestry	Oth	2629	(1,217,159)	(1,266,507)	(1,266,507)	(1,199,023)	(1,199,023)	(1,199,023)
To Oregon State Police	Oth	2257	(557,033)	(559,760)	(559,760)	(567,353)	(567,353)	(567,353)
			-	-	-	-	-	-
Total Other Funds	Oth		95,789,985	100,873,969	108,072,335	99,133,230	97,068,230	103,228,138
Federal Funds (Limited)								
Federal Funds	Fed	0995	9,358,198	12,345,047	12,306,810	16,397,848	16,397,848	16,389,923
Oregon Department of Transportation	Fed	1730						
Oregon Military Dept	Fed	1248						
Total Federal Funds - Limited	Fed		9,358,198	12,345,047	12,306,810	16,397,848	16,397,848	16,389,923
			-	-	-	-	-	-
TOTAL LIMITED			183,982,938	202,175,980	120,379,145	211,258,996	208,185,283	216,791,930
Lottery, Other, and Federal Funds	,		183,982,938	202,175,980	120,379,145	211,258,996	208,185,283	216,791,930

DETAIL OF LOTTERY FUNDS, OTHER FUNDS, AND FEDERAL FUNDS REVENUE

Parks & Recreation Dept 2017-19 Biennium

Agency Number: 63400 Cross Reference Number: 63400-000-00-00-00000

	2013-15 Actuals	2015-17 Leg Adopted Budget	2015-17 Leg Approved Budget	2017-19 Agency Request Budget	2017-19 Governor's Budget	2017-19 Leg Adopted Budget
Source						
Lottery Funds					444.004	144,964
Interest Income	229,265	163,176	163,176	144,964		1,309,428
Transfer In - Intrafund	-	-	1,359,390	762,690		97,083,924
Tsfr From Administrative Svcs	79,584,683	84,694,230	88,843,444	95,637,973		
Transfer Out - Intrafund		-	(1,359,390)	(762,690)		(1,309,428)
Tsfr To Forestry, Dept of	(23,198)	(49,656)	(49,656)	(55,019)	(55,019)	(55,019)
Tsfr To Transportation, Dept	(20,000)	_		-	-	
Total Lottery Funds	\$79,770,750	\$84,807,750	\$88,956,964	\$95,727,918	\$94,719,205	\$97,173,869
Other Funds						
Non-business Lic. and Fees	1,582,043	2,086,327	2,086,327	2,131,121		2,131,121
Park User Fees	46,577,934	43,985,678	43,985,678	50,687,721	50,687,721	50,687,721
Charges for Services	3,720,803	-	-	-	-	-
Rents and Royalties	2,568,592	-	-	-		-
Lottery Bonds	-	11,716,804	11,716,804	•	-	5,111,682
Interest Income	449,293	.377,402	377,402	502,876		502,876
Sales Income	2,677,275	2,578,575	2,578,575	2,929,540		2,929,540
Donations	412,584	-	-	2,000,000	-	-
Grants (Non-Fed)	411,866	-	-		-	-
Other Revenues	2,148,733	8,199,058	8,199,058	7,865,517	7,865,517	8,913,743
Transfer In - Intrafund	-	-	1,845,739		-	•
Tsfr From Administrative Svcs	5,000,000	-				
Tsfr From OR Business Development	203,072	250,000	250,000	260,000	260,000	260,000
Tsfr From Military Dept, Or	39,612	,			<u>-</u>	
Tsfr From Marine Bd, Or State	427,397	400,000	400,000			400,000
Tsfr From Forestry, Dept of	4,950	25,000	25,000	65,000	0 -	
Agency Request		Governor's	Budget		Detail of LE OF and	Legislatively Adopte I FF Revenues - BPR01
2017-19 Biennium		Dage P	"7		Detail Of LF, OF, and	(1) Meagines - Di Mai

Page B-7

DETAIL OF LOTTERY FUNDS, OTHER FUNDS, AND FEDERAL FUNDS REVENUE

Parks & Recreation Dept 2017-19 Biennium

Agency Number: 63400 Cross Reference Number: 63400-000-00-00-00000

0	2013-15 Actuals	2015-17 Leg Adopted Budget	2015-17 Leg Approved Budget	2017-19 Agency Request Budget	2017-19 Governor's Budget	2017-19 Leg Adopted Budget
Source	}	, taopioa zaagoi				
Other Funds	<u> </u>					
Tsfr From Transportation, Dept	48,857,901	46,322,776	46,322,776	48,071,828	48,071,828	48,071,828
Transfer Out - Intrafund	-	-	(1,845,739)	-	-	-
Transfer to Agy-Res Equity	(3,035,405)	(2,079,826)	(2,079,826)	-	-	-
Transfer to Counties	(11,403,841)	(12,695,384)	(12,695,384)	(13,475,069)	(13,475,069)	(13,475,069)
Tsfr To Police, Dept of State	(557,033)	(559,760)	(559,760)	(567,353)	(567,353)	(567,353)
Tsfr To Forestry, Dept of	(1,217,159)	(1,266,507)	(1,266,507)	(1,199,023)	(1,199,023)	(1,199,023)
Tsfr To Transportation, Dept	(551,206)	(546,000)	(546,000)	(538,928)	(538,928)	(538,928)
Total Other Funds	\$98,317,411	\$98,794,143	\$98,794,143	\$99,133,230	\$97,068,230	\$103,228,138
Federal Funds						
Federal Funds	9,358,198	12,306,810	12,345,047	16,397,848	16,397,848	16,389,923
Total Federal Funds	\$9,358,198	\$12,306,810	\$12,345,047	\$16,397,848	\$16,397,848	\$16,389,923

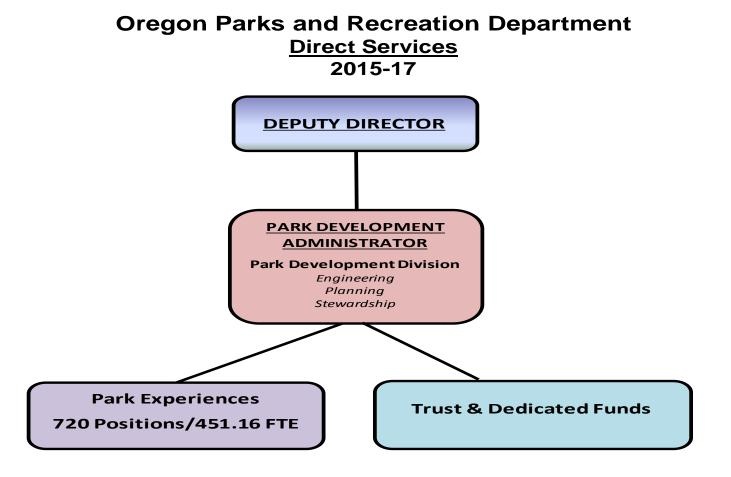
____ Agency Request 2017-19 Biennium

Governor's Budget

____ Legislatively Adopted

Direct Services

Program Description



Oregon Parks and Recreation Department <u>Direct Services</u> 2017-19



Direct Services

Executive Summary

The Oregon state park system, one of the most popular in the nation, delivers consistent, high quality direct services to more than 40 million park visitors each year. It symbolizes Oregon's commitment to a Healthy Environment and provides critical access to nature and the outdoors for the people of the state. The 94 year-old system is a national leader in protecting natural and cultural resources, creating memorable outdoor recreation experiences, and helping generate environmentally-based local economic activity. The working capital necessary to operate the park system comes primarily from user-fee-generated Other Funds and constitutionally-dedicated Lottery Funds. The two main challenges facing the Oregon state park system are the age of many facilities, and increasingly year-round demand for service without a corresponding increase in operating resources.

Program Description

Park experiences create vivid memories that enrich the lives of 50+ million park visitors each year and generate interest and support for a healthy Oregon environment. Bringing these uniquely Oregonian experiences to people requires a strong park system with varied, ample, and appealing places to visit; enthusiastic, professional staff; and a commitment to high-quality teaching and interpretation.

This program consists of *state park operations* (directly providing state park experiences to Oregonians and tourists), *planning* (plotting a course so parks meet public needs), and *special accounts* (donations, interest and small-scale, self-generated income set aside for maintenance). It delivers direct overnight and day-use services at over 250 state park properties and the ocean shore. Since 1922, the system has protected Oregon natural resources and heritage, provided significant recreational experiences to people, and produced substantial local economic activity, especially in rural areas where most state parks are located.

State park operations provides staff and services necessary to manage, operate, and protect 109,000 acres of Oregon state park properties. Besides providing services necessary for the day-to-day park operations, maintenance, and management, the program is also responsible for natural resource stewardship, interpretation, forest management, and volunteer management.

Planning is responsible for the development of comprehensive plans for each state park area, guiding state park resource management and facility development to meet changing, growing public needs for cultural and recreational experiences, and natural resource protection.

Special accounts are established to track funds acquired through donations, interest earnings, business endeavors, store operations, and income specified for dedicated reinvestment into facility repair and maintenance.

Overall costs for the program are driven by increases in park visitation, labor expenses, inflation (fuel, water, sewer, power), natural conditions (severe weather and natural disasters), and aging facilities which require costly upkeep to maintain their intended public service. As Oregon's population grows and recent warming trends increase need for parks beyond the traditional summer season, frontline staff are stretched thin to provide services up to the usual high Oregon standards. By one important measure — number of visitors per acre of state park — the Oregon State Park system is the busiest in the nation by far. There are 459 visitors per state park acre in Oregon, nearly six times the national average.

Program Justification and Link to 10-Year Outcome

In many ways, the Direct Services program that provides Oregon's state park system symbolizes the state's commitment to a Healthy Environment. When people think of Oregon, they think of its great parks and its great outdoors. Not only does the program directly connect people with the environment and enjoyable experiences in the outdoors, but it also provides leadership through coordinated natural resource stewardship, and meaningful ways for people to volunteer and give back to the state. Together, these and other opportunities created by this program help make people aware of the importance of having a Healthy Environment. This broader understanding produces public support for other programs in the outcome area.

Across the Healthy Environment strategies, the Direct Services program primarily fulfills two key outcomes to "help communities and businesses create places where people want to live, work and play, and that Oregon will be proud to pass on to the next generation":

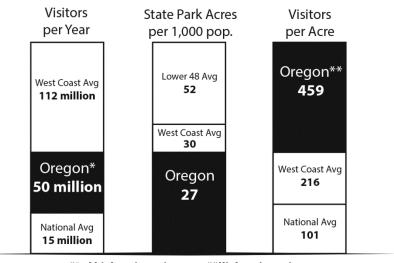
- Increase access and availability to transit, rail, bicycle, and pedestrian travel; and
- Balance ecological and economic interests to improve the health of watersheds, and fish and wildlife habitat.

The state park system's natural resource stewardship effort is geared towards helping to implement a number of statewide plans—the Oregon Conservation Strategy, the Oregon Plan for Salmon and Watersheds, Species Management Plans, and others—in a strategic manner by working effectively with state and local partners to cooperatively implement conservation. By improving existing state parks and coordinating with mass transit and recreation authorities in metropolitan areas, they will also become more useful and attractive to bicyclists, hikers, and other people who use alternative modes of transportation as a regular part of their everyday lives.

Program Performance

The Oregon state park system is among the most popular in the nation. Visitors-per-acre is the highest in the nation:

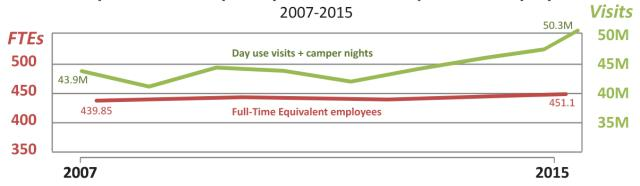
Oregon's State Park System



*3rd highest in nation **Highest in nation

Visits are pushing the limit, but the number of staff who provide those quality experiences is nearly flat:

State park visits and park system full-time equivalent employees



Enabling Legislation/Program Authorization

ORS 390.111 Creation of department; jurisdiction and authority. (1) The State Parks and Recreation Department is created ... the department has complete jurisdiction and authority over all state parks, waysides and scenic, historic or state recreation areas, recreational grounds or places acquired by the state for scenic, historic, natural, cultural or recreational purposes except as otherwise provided by law.

ORS 390.121 Powers of commission. In carrying out its responsibilities, the State Parks and Recreation Commission may ... manage, operate and maintain facilities and areas, including but not limited to roads, trails, campgrounds, picnic areas, boat ramps and nature study areas ...

ORS 390.180 Standards for recreational planning and fund disbursement; rules; park master plans. (1) The State Parks and Recreation Director shall adopt rules that ... Performs comprehensive statewide recreational planning; or ... Establish a master plan for each state park, including an assessment of resources and a determination of the capacity for public use and enjoyment of each park, that the State Parks and Recreation Department shall follow in its development and use of each park.

Funding Streams

Direct Services are funded by Other Funds (mostly user fee revenue from park visitors and recreational vehicle licensees), dedicated Lottery Funds, and Federal Funds (in the form of grants and transfers from other agencies).

Oregon Constitution, Article XV, Section 4a, Use of net proceeds from state lottery for parks and recreation areas: In each biennium the Legislative Assembly shall appropriate all of the moneys in the parks subaccount of the parks and natural resources fund ... to achieve all of the following: Provide additional public parks, natural areas or outdoor recreational areas to meet the needs of current and future residents of the State of Oregon; Protect natural, cultural, historic and outdoor recreational resources of state or regional significance; Manage public parks, natural areas and outdoor recreation areas to ensure their long-term ecological health and provide for the enjoyment of current and future residents of the State of Oregon; and Provide diverse and equitable opportunities for residents of the State of Oregon to experience nature and participate in outdoor recreational activities in state, regional, local or neighborhood public parks and recreation areas.

Significant Proposed Program Changes from 2015-17

Policy Option Package 105 proposes an increase in frontline staffing to address several years of steadily increasing use, and Policy Option Package 104 proposes a more flexible approach to fees so camping revenue earned adapts faster to changing market conditions.

Purpose, customers, and source of funding

The purpose of OPRD's Direct Services program is to provide everyone that decides to visit a state park with a great park experience and increase their appreciation for the state of Oregon and its healthy environment. The customers are the general public, and they include both Oregon residents, visitors, and tourists. There are approximately 50+ million unique visits made every year to the 250+ state park properties in Oregon (10-year average). Of these, 2.6 million are for overnight stays by campers and 48.5 million are for day trips. Based on the most recent visitor surveys, 56% of customers are Oregon residents. Overnight campers pay on average \$6 per person for each night they stay at a state park, and day trip visitors pay \$5 per carload, but only at 26 of the parks. Rates are generally kept slightly below market averages and are absent from the majority of day use parks so that access to state properties is available to as many people as possible. The revenue generated by these and other minor sources of visitor revenue comprises more than a third of the expenditures necessary to deliver the program. Dedicated lottery funding also provides more than a third of the necessary revenue, and less than a third is provided through other funding sources including federal grants, RV license fees, and agency transfers.

Expenditures by fund type, positions and full-time equivalents

Direct Services:							
	General	Lottery	Other	Federal	Total Funds	Positions	FTE
Park Experiences		48,198,566	53,816,580	2,123,199	104,138,345	742	472.32
Trust & Dedicated Funds		499,899	7,083,522	0	7,583,421		
Total	0	48,698,465	60,900,102	2,123,199	111,721,766	742	472.32

Activities, programs, and issues in the program unit base budget

The Direct Services program activities included within *state park operations* are primarily customer service, routine park maintenance, rules enforcement, park resource management and outdoor education and include the salaries, services and supplies to operate the state park system. Additional programs operating under this portion of the budget include the state scenic waterway and scenic bikeway programs, the ocean shores program (including implementation of a habitat conservation plan for the western snowy plover), the Willamette Greenway, and the state natural areas program. The issues most affecting the program are increasing fixed costs including labor, fuel, utilities, and supplies; aging facilities and infrastructure; ongoing challenges associated with a heavily restricted number of management position for a dispersed, statewide service; retention of quality staff; and difficulties in securing adequate law enforcement support. In the *planning* part of the budget, the main activities are planning for future management of state park properties; management of volunteer opportunities in state parks; and the park signs program. The issues most affecting these programs are similar to those for *state park operations*, but also include increasing conditions and regulation around siting and maintaining parks in various areas throughout the state. Finally, the *special accounts* part of the budget includes activities such as accepting donations; managing business endeavors such as park stores and firewood sales; and other miscellaneous revenue sources

that are primarily applied to park facility preventive maintenance. The issues most affecting *special accounts* are having adequate budget limitation to replenish inventory and generating too little revenue to keep up with all of the facility preventive maintenance needs.

Important background for decision makers. Include trends in caseload and workload

The key driver for the Direct Services program is park visitation. Visitation over the past several years has been increasing. It was at 2.6 million visits for overnight, and 48.5 million visits for day trips in 2015. This was a 4% and a 7% increase, respectively, over 2014. Fluctuations in attendance are due primarily to weather, and are therefore difficult to plan for or predict. Over the past three years, the weather has been uncommonly hot in the summer, and relatively warm and dry in spring and autumn. Adequate limitation in the budget to be able to maintain service levels in an environment of fluctuating demand is important to avoid service cutbacks part-way through a biennium. Reduced service in the short term impacts visitor satisfaction, repeat business, long term visitation, and revenue generation. Record-breaking increases in park visits do not translate to revenue since only 26 of 255 state parks charge for parking, and the number of positions serving the public has not changed appreciably in the last decade.

Expected results from the 2017-19 budget for the program unit.

The expected results from the 2017-19 budget are the provision of 100 million quality park experiences to visitors (95 million day trips and 5 million overnight stays) and the ongoing protection and enhancement of park resources. Based on recent studies of coastal park visitation, it is estimated that these visits will generate over \$9 billion in environmentally-based economic activity at or near state parks throughout Oregon over the two-year period. This is \$65-70 dollars of primarily local, economic activity for every \$1 dollar of public expenditure on the park system. Visitor spending in local communities includes groceries, gasoline, restaurants, lodging, camping, entertainment, and souvenirs. This economic activity contributes significant numbers of full and part-time jobs in Oregon communities. These results will be accomplished while park resources continue to be protected and kept in a condition that will attract future visitors. The agency performance measure that relates most directly to this program is Park Visitation (visits per acre of state park property). The goal for this measure is to maintain a high degree of use on state park properties while monitoring an optimal balance between recreation opportunities and natural resource protection. While Oregon ranks highest in number of visitors per park acre among states, acquisitions and park enhancements over the past several years have somewhat mitigated pressure on park lands. Links to the 10-year outcome are discussed above. The other expected results are positive performance on the Department's Centennial Horizon principles are:

- Centennial Horizon Principle 1 Save Oregon's Special Places
 - Manage properties to ensure their health, to protect their beauty, and to restore sensitive, threatened and endangered species;
 - o Expand and reform protection of Oregon's oceans, beaches, and rocky shore habitat;
 - Maintain and enhance watersheds and ecosystems the Department owns by collaborating with other agencies, nonprofit organizations and park neighbors.
- Centennial Horizon Principle 2 Connect People to Meaningful Outdoor Experiences

- o Increase the state park system's reach to every Oregon community by offering facilities and programs that spark a love of nature and the outdoors through firsthand experience.
- Centennial Horizon Principle 3 Taking the Long View
 - o Provide first-class facilities designed to appeal to a wide variety of visitors and park users;
 - Promote the ethic that parks are vital to Oregon's way of life and that the Department has a civic responsibility to provide and protect them;
 - Apply sound planning, industry standards and technology to design, construct, and maintain the physical infrastructure of the park system.
 - o Reduce OPRD's environmental impact at all levels;
 - Maintain the physical infrastructure of the park system.
 - Set fees and other sources of earned revenue more flexibly so they reflect the value of the experience and market conditions.
- Centennial Horizon Principle 4 Engage People Through Education and Outreach
 - o Offer interpretive programs that make parks come alive and tell local stories;
 - o Increase interest through school programs (K-12).
- Centennial Horizon Principle 5 Build the State Park System with Purpose and Vision
 - o Collaborate with other Oregon recreation land managers to improve recreational offerings in Oregon.

Revenue sources and proposed revenue changes

- In Direct Services, Park Experiences are funded by a standard mixture of Lottery Funds, Other Funds (Park User Fees, various other sources) and Federal Funds.
- The Lottery funds are the Department's constitutionally dedicated share of the Parks and Natural Resource Fund. Lottery fund forecasts are provided by the Office of Economic Analysis.
- Park User Fees are generated by Day Use and Overnight camping fees charged to park visitors. The Department forecasts this
 revenue source based on historical and future reservation data. Discounts and waivers drive down revenue, and high-value
 experiences and market conditions would normally allow the department to offset those losses, so the department is seeking
 authority to allow fees to vary around a sensible average. Social equity is a key requirement, however, and flexible fees must not
 be allowed to price lower-income Oregonians out of recreation experiences.
- Additional Other Funds are provided by the Department of Transportation (ODOT) for paving maintenance of rest areas in state
 parks, RV Registration funds and salmon plate funds; ODOT provides the projected revenue amounts to the Department.
- The Oregon State Marine Board provides Other Funds to assist with the maintenance of marine facilities in state parks; the Marine Board provides the projected revenue amount.
- Finally, this budget contains Other Revenue (Other Funds) and Federal revenue. These funds come from a variety of sources depending on what partners the Department works with during the biennium. Because the sources change from biennium to

biennium, it is not possible to list specific revenue sources. The Department forecasts this revenue to remain constant from biennium to biennium.

- o The Trust & Dedicated budget is funded by a combination of Lottery and Other Funds.
- o The Other fund revenues are generated by:
- o A percentage of Park User Fees transferred for Preventive Maintenance
- o Sales Income firewood, ice, soda etc sold in the parks
- o Interest income earned on funds in the bank
- o Miscellaneous revenue permit sales, forest management, land rental, donations
- o The Department forecasts this revenue based on historical information.

Proposed new laws that apply to the program unit

None.

Summary of 2017-19 Budget

Oregon Parks and Recreation Department

Direct Services		TOTAL	S		-	FUND T	ГҮРЕ		-
	POS	FTE	ALL	General	Lottery	Other	Federal	Nonli	mited
			FUNDS	Fund	Funds	Funds	Funds	Other	Federal
2015-17 LEGIS LATIVELY ADOPTED BUDGET	720	451.16	99,002,860		35,319,480	61,456,840	2,226,540		
Emergency Board Actions (through 3/2016)			2,753,478		1,059,662	1,664,602	29,214		
2015-17 Legislatively Approved Budget	720	451.16	101,756,338		36,379,142	63,121,442	2,255,754		
Base Budget Adjustments:									
Net Cost of 2015-17 Position Actions:									
Administrative, Biennialized E-Board, Phase-Out	(2)	(1.06)	4,224,479		1,756,058	2,496,326	(27,905)		
Estimated Cost of 2017-19 Merit Increase									
Base Debt Service Adjustment									
Base Nonlimited Adjustment									
Capital Construction Adjustment									
Capital Construction Adjustment									
Subtotal: 2017-19 Base Budget	718	450.10	105,980,817		38,135,200	65,617,768	2,227,849		
Essential Packages:									
Package No. 010									
Vacancy Factor (Increase)/Decrease			(63,024)		(26,614)	(36,410)			
Non-PICS Personal Service Increase/(Decrease)			393,692		157,153	234,952	1,587		
Subtotal			330,668		130,539	198,542	1,587		
Package No. 021/022									
021 - Phased-In Programs Excl. One-Time Costs									
022 - Phase-Out Programs and One-Time Costs			(190,207)			(11,207)	(179,000)		
Subtotal			(190,207)			(11,207)	(179,000)		
Package No. 031/032/033									
Cost of Goods & Services Increase/(Decrease)									
State Govt Service Charges Increase/(Decrease)			1,426,813		437,010	917,040	72,763		
Subtotal			1,426,813		437,010	917,040	72,763		
Package No. 040									
Mandated Caseload Increase/(Decrease)									
Package No. 050									
Fund Shifts					8,720,067	(8,720,067)			
Package No. 060									
Technical Adjustments			9,730		25,196	(15,466)			
Subtotal: 2017-19 Current Service Level Budget	718	450.10	107,557,821		47,448,012	57,986,610	2,123,199		
2017-19 Current Service Level - Page 1 Subtotal	718	450.10	107,557,821		47,448,012	57,986,610	2,123,199		
Package No. 070									
Revenue Shortfalls									
Subtotal: 2017-19 Modified Current Service Level	718	450.10	107,557,821		47,448,012	57,986,610	2,123,199		

Direct Services									
	POS	FTE	ALL	General	Lottery	Other	Federal	Nonli	imited
			FUNDS	Fund	Funds	Funds	Funds	Other	Federal
Emergency Board Packages:									
(List ORBITS Package number and title)									
Subtotal Emergency Board Packages									
Policy Packages:									
090 Analyst Adjustments									
091 Statewide Adjustment DAS Chngs									
092 Statewide AG Adjustments									
101 Standard Operational Needs			1,215,418		153,861	1,061,557			
102 Honor Grant Award Obligations									
103 Update Camping Rates			42,910			42,910			
104 Flex Fees in Limited Way to Earn Average Rates									
105 Invest in People Who Serve	27	23.13	3,850,712		1,877,951	1,972,761			
106 Invest in New & Expanded Parks for Oregonians									
107 Invest to Maintain Parks									
108 Support Salmonberry Trail									
801 LFO Analyst Adjustments			1,397,635		349,409	1,048,226			
810 Statewide Adjustments			(2,247,269)		(1,084,203)	(1,163,066)			
811 Budget Reconciliation Adjustments (HB 5006)									
812 Vacant Position Elimination	(3)	(0.91)	(95,461)		(46,565)	(48,896)			
813 Policy Bills									
Subtotal Policy Packages	24	22.22	4,163,945		1,250,453	2,913,492			
Total: 2017-19 Budget	742	472.32	111,721,766		48,698,465	60,900,102	2,123,199		
Percent Change From 2015-17 Leg. Approved	3.1%	4.7%	9.8%	0.0%	33.9%	-3.5%	-5.9%	0.0%	0.0%
Percent Change From Current Service Level Budget	3.3%	4.9%	3.9%	0.0%	2.6%	5.0%	0.0%	0.0%	0.0%

DETAIL OF LOTTERY FUNDS, OTHER FUNDS AND FEDERAL FUNDS REVENUES

		ORBITS		2015-17		<u>.</u>	2017-19		
		Revenue	2013-15	Legislatively	2015-17	Agency	Governor's	Legislatively	
Source	Fund	Acct	Actual	Approved	Estimated	Request	Budget	Adopted	
Lottery Funds									
Interest Earnings	Lot	0605							
Transfers-In									
Intrafund	Lot	1010		1,059,662		762,690	762,690	762,690	
From Dept. Adminst Serv (Dedicated Lottery - Measure 76)	Lot	1107	33,499,148	35,237,929		50,503,031	50,503,031	47,741,385	
From Dept. Adminst Serv (Non-Dedicated Lottery - Non-Measure 76)	Lot	1107							
From Department of Forestry	Lot								
Transfers-Out									
Intrafund	Lot	2010							
Administrative Services	Lot	2107							
Dept. of Forestry	Lot	2629	(23,198)	(49,656)		(55,019)	(55,019)	(55,019)	
To Oregon Department of Transportation	Lot	2730							
Total Lottery Funds	Lot		33,475,950	36,247,935	-	51,210,702	51,210,702	48,449,056	
Other Funds (Limited)									
Park User Fees	Oth	0255	26,974,659	30,593,339	34,303,155	31,112,492	31,112,492	27,850,508	
Other Nonbusiness Lic & Fees	Oth	0210	-	525,758		600,000	600,000	600,000	
Charges for Services	Oth	0410	2,048						
Rents and Royalties	Oth	0510	1,453,462		4,383,862				
Interest Earnings	Oth	0605	49,149	48,699	62,360	60,348	60,348	60,348	
Sales Income	Oth	0705	2,677,275	2,578,575	970,170	2,929,540	2,929,540	2,929,540	
Donations	Oth	0905	347,050		5,294,347	2,000,000			
Grants (Non-Fed)	Oth	0910	61,915						
Other Revenues	Oth	0975	1,182,949	5,705,337	150,000	5,627,953	5,627,953	6,693,801	
Lottery Bonds Proceeds	Oth	0565							
Transfers-In									
Intrafund	Oth	1010		1,664,602					
From Dept. Adminst Serv	Oth	1107		, , ,					
Oregon Military Department	Oth	1248	39,612						
From Marine Board	Oth	1250	405,434	400,000	555,108	400,000	400,000	400,000	
Oregon Dept of Energy	Oth	1330		·			·		
OR Business Development	Oth	1123							
From Oregon Dept of State Lands	Oth	1141							
From Oregon Department of Forestry	Oth	1629	4,950	25,000	25,000	65,000			
From Oregon Department of Transportation	Oth	1730	25,892,342	21,135,902	21,917,019	21,492,485	21,492,485	21,492,485	
From Dept of Fish/Wildlife	Oth	1635	, ,	,,	. ,	, , , , ,	, . ,	, , , , , ,	

DETAIL OF LOTTERY FUNDS, OTHER FUNDS AND FEDERAL FUNDS REVENUES

		ORBITS		2015-17			2017-19	
		Revenue	2013-15	Legislatively	2015-17	Agency	Governor's	Legislatively
Source	Fund		Actual	Approved	Estimated	Request	Budget	Adopted
Source	Fullu	ACCI	Actual	Approved	Estimateu	Request	Buuget	Auopteu
Transfers-Out								
Intrafund	Oth	2010						
To Counties	Oth	2080						
To Oregon Department of Transportation	Oth	2730						
To OR Business Development	Oth	2123						
To Dept. of Agriculture	Oth	2603						
To Dept. of Forestry	Oth	2629	(37,802)	(78,964)	(78,964)	(87,492)	(87,492)	(87,492)
To Oregon State Police	Oth	2257						
Total Other Funds	Oth		59,053,043	62,598,248	67,582,057	64,200,326	62,135,326	59,939,190
Federal Funds (Limited)								
Federal Funds	Fed	0995	623,762	2,255,754	2,255,754	2,123,199	2,123,199	2,123,199
Oregon Department of Transportation	Fed	1730						
Oregon Military Dept	Fed	1248						
Total Federal Funds - Limited	Fed		623,762	2,255,754	2,255,754	2,123,199	2,123,199	2,123,199
TOTAL LIMITED			93,152,755	101,101,937	69,837,811	117,534,227	115,469,227	110,511,445
Lottery, Other, and Federal Fund	s		93,152,755	101,101,937	69,837,811	117,534,227	115,469,227	110,511,445

Direct Services

010 Non-PICS Psnl Svc / Vacancy Factor

Package Description

This package includes standard inflation of 3.7% on non PICS generated accounts unless otherwise described below:

- Mass Transit adjustment to .6% of subject salary and wages.
- Pension Obligation Bonds amount required for payment of bonds as calculated by the Department of Administrative Services (DAS).
- Vacancy Savings an amount calculated based on the previous biennium's turnover rate.

	ESS	ENTI	AL A	ND POL	ICY P	ACKA	GE FI	SCAL	IMPAC	T SUMM	IARY		
Package No.	010 Non-PICS Psnl S	Svc/Vacan	cy Factor							63400-400-10-0	00-00000		
DEDGOMAL G	EDI #CEC							Direct Services					
PERSONAL S	ER VICES	1	T		Г	 		l e	П	Ī		г г	
Classification No.	Group by Classification Name	# of Pos.	FTE	Base Rate	Avg. Step	Avg. Salary	Avg. OPE	GF	LF	OF	FF	OF (Non-Ltd.)	All Funds
												i i	
				Temporary A	Appointme	nts			8,473	13,174			21,647
				Overtime Pa	yments				7,183	11,170			18,353
				Shift Differe	ntial				3,287	5,110			8,397
				All Other Di	fferential				176	273			449
				Public Emplo					2,032	3,160			5,192
				Pension Bor		ition			106,894	156,881	1,587		265,362
				Social Secur					1,462	2,274			3,736
				Unemploym		ments			20,686	32,165			52,851
				Mass Trans	it Tax				6,960	10,745			17,705
		1	1	Vacancy Sav	vings				(26,614)	(36,410)			(63,024)
Total Persona	l Services							_	130,539	198,542	1,587	_	330,668
										2, 2, 2			
SERVICES AN	ID SUPPLIES												
Total Service	s and Supplies								-	-	-	-	-
CAPITAL OU	TLAY												
Total Capital	Outlay							-	-	-	-	-	-
SPECIAL PAY	MENTS												
Total Special	Payments							-	-	-	-	-	-
TOTAL REQ	UESTS							_	\$130,539	\$198,542	\$1,587	\$0	\$330,668
TOTAL POSI				Pos		FTE			77	; =	T - 7- 0 .	7.0	+,

Direct Services

022 Phase out Program and One time Costs

Package Description

This package phases out limitation related to tsunami clean up funds and position related service and supplies for the Salmonberry trail position.

	ESS	ENTL	AL Al	ND POL	ICY P	ACKA	GE FI	SCAL	IMPAC'	T SUMM	IARY		
Package No.	022 Phase-out Pgm &	: One-time	e Costs							63400-400-10-0	3400-400-10-00-00000		
_										Direct Service	S		
PERSONAL SI	ERVICES		•			T	•	, ,					
Classification	Group by	# of			Avg.	Avg.	Avg.					OF	A11
No.	Classification Name	Pos.	FTE	Base Rate	Step	Salary	OPE	GF	LF	OF	FF	(Non-Ltd.)	Funds
Total Persona	l Services							_	_	_		_	_
Total T CISOIL	i ser vices												
SERVICES AN	ID SUPPLIES												
4100	Instate Travel									(4,000)			(4,000)
4150	Employee Training									(250)			(250)
4175	Office Expenses									(500)			(500)
4200	Telecommunications									(1,000)			(1,000)
4450	Fuels and Utilities									(4,500)			(4,500)
4575	Agency Program Relate	ed S and S	5							(500)	(179,000)		(179,500)
4650	Other Services and Sup	plies								(457)			(457)
Total Service	s and Supplies							-	-	(11,207)	(179,000)	-	(190,207)
CAPITAL OU	TLAY												
Total Capital	Outlay							-	-	-	-	-	-
SPECIAL PAY	MENTS												
Total Special	Payments							-	-	-	-	-	-
TOTAL REQ	UESTS							-	\$0	(\$11,207)	(\$179,000)	\$0	(\$190,207)
TOTAL POSI				Pos		FTE							

Direct Services

031 Standard Inflation Adjustments

Package Description

This package includes standard inflation of 3.7% for all Services and Supplies, Capital Outlay and Special Payments unless otherwise described below. In addition, Professional Services accounts are granted 4.1% inflation.

ESSENTIAL AND POLICY PACKAGE FISCAL IMPACT SUMMARY													
Package No.	031 Standard Inflation									63400-400-10-0	00000		
I ackage No.	031 Standard Inflation	<u>.1</u>								Direct Service			
PERSONAL S	ERVICES									Direct Service	s		
		и с										OF.	A 11
Classification		# of	FTE	Dana Data	Avg.	Avg.	Avg.	GF	LF	OF	FF	OF	All Funds
No.	Classification Name	Pos.	FIE	Base Rate	Step	Salary	OPE	Gr	Lr	Or	FF	(Non-Ltd.)	runus
Total Persona	l Services							-	_	_	_	_	_
SERVICES AN	ID SUPPLIES												
4100	Instate Travel								8,240	13,638			21,878
4125	Out of State Travel								257	400			657
4150	Employee Training								3,248	5,342			8,590
4175 4200	Office Expenses Telecommunications								12,738 9,076	46,364 14,113			59,102 23,189
4250									9,076	35			23,189
4275	Data Processing Publicity and Publicatio	ne							2,654	7,889			10,543
4300	Professional Services	1118	1						17,100	57,072	27,134		101,306
4375	Employee Recruitment a	and Deve	lon						297	462	27,134		759
4400	Dues and Subscriptions								75	117			192
4425	Facilities Rental and Ta								860	2,544			3,404
4450	Fuels and Utilities								103,286	49,080			152,366
4475	Facilities Maintenance								49,956	115,618	4,518		170,092
4500	Food and Kitchen Supp	lies							3,056	4,752	,		7,808
4575	Agency Program Relate	d S and S	3						42,692	185,119	41,111		268,922
4650	Other Services and Sup	plies							17,830	142,039			159,869
4700	Expendable Prop 250 - 5	5000							2,645	7,864			10,509
Total Service	s and Supplies							-	274,032	652,448	72,763	-	999,243
CA DITTAL OLI	TW A SZ												
CAPITALOU	ILAY									T			
5350	Industrial and Heavy Ed	uinment							20,774	35,494			56,268
5450	Agricultural Equip. and								5,559	7,333			12,892
5650	Land and Improvements								18,173	32,115			50,288
5700	Building Structures							1	9,398	18,179			27,577
5900	Other Capital Outlay								4,506	8,702			13,208
									,	-,-			-,
Total Capital	Outlay							-	58,410	101,823	-	-	160,233
SPECIAL PAY	MENTS												
6030	Dist to Non-Gov Units									174			174
Total Cma-1-1	Dormonto									174		 	174
Total Special	rayments							-	-	174	-	-	174
TOTAL REQ	TESTS								\$332,442	\$754,445	\$72,763	\$0	\$1,159,650
TOTAL POSI				Pos		FTE			φ <i>332,</i> 442	φ154,443	φ12,103	φυ	φ1,139,030
TOTALPOSI	TIONS/FIE			108		1·1E							
<u></u>													

Direct Services

032 Above Standard Inflation

Package Description

This package includes additional inflation allowed for DAS Fleet charges.

	ESSE	ENTL	AL AN	ND POL	ICY P	ACKA	GE FI	SCAL	IMPAC	T SUMN	IARY		
Package No.	032 Above Standard In	<u>ıflation</u>								63400-400-10-			
										Direct Service	es		
PERSONAL SI	ERVICES I I								I			1	
Classification	Group by	# of			Avg.	Avg.	Avg.					OF	All
No.	Classification Name	Pos.	FTE	Base Rate	Step	Salary	OPE	GF	LF	OF	FF	(Non-Ltd.)	Funds
Total Persona	Services							_	_	_	-	_	_
Total Tersona	i Sei vices												
SERVICES AN	D SUPPLIES												
4575	Agency Program Related	S and S							104,568	162,595			267,163
Total Service	s and Supplies							-	104,568	162,595	-	-	267,163
CAPITAL OU	DI A SZ												
CAPITALOU	ILAI											ΙΙΙ	
Total Capital	Outlay							-	-	-	-	-	-
SPECIAL PAY	MENTS												
Total Special	Payments							-	-	-	-	-	-
TOTAL REQ	UESTS							-	\$104,568	\$162,595	\$0	\$0	\$267,163
TOTAL POSI	TIONS/FTE			Pos		FTE							

Direct Services

050 Fund Shifts

Package Description

The Department uses a standard mix of Other and Lottery funds on positions and other expenditures considered part of general operations. The current split, 39.14% Lottery and 60.86% Other, was established for the 2011-13 biennium. After three bienniums, there is a need to adjust the split. This change does not change total funds, just the mix of Other and Lottery Funds. The new split is 48.78% Lottery and 51.22% Other Funds.

ESSENTIAL AND POLICY PACKAGE FISCAL IMPACT SUMMARY													
Package No.	050 Fund Shifts									63400-400-10- Direct Service			
PERSONAL S	ERVICES									Birect Bervie			
Classification No.	Group by Classification Name	# of Pos.	FTE	Base Rate	Avg. Step	Avg. Salary	Avg. OPE	GF	LF	OF	FF	OF (Non-Ltd.)	All Funds
				Salaries & V					4,220,246	(4,220,246)			
				Temporary A		ıts			58,486	(58,486)			-
				Overtime Pa	•				49,587	(49,587)			-
				Shift Differe					22,686	(22,686)			-
				All Other Di					1,212	(1,212)			-
				Empl Rel Bd					2,740	(2,740)			-
				Public Emple	-	Cont			640,892	(640,892)		+ +	
				Social Secur	-				333,098	(333,098)		+	-
				Unemployment Assessments Workers Comp Assessments					142,791	(142,791)		+	
					•	ments			3,081	(3,081)		+	
				Mass Transit Tax Flexible Benefits					26,225			+	-
				Flexible Ben	ents				1,444,207	(1,444,207)		+	_
Total Persona	l Sarvigas								6,945,251	(6,945,251)		-	-
Total I ersona	ii Sei vices							-	0,943,231	(0,943,231)	-	-	
SERVICES AN	ID STIPPLIES												
SERVICES AT	ND SULLES						1	1			I	T	
4100	Instate Travel								57,901	(57,901)			
4125	Out of State Travel								1,775	(1,775)			_
4150	Employee Training								21,283	(21,283)			
4175	Office Expenses								48,861	(48,861)			_
4200	Telecommunications								62,651	(62,651)			_
4250	Data Processing								155	(155)			_
4275	Publicity and Publication	ons							18,321	(18,321)			_
4300	Professional Services								412,723	(412,723)			_
4375	Employee Recruitment	and Deve	lop						2,051	(2,051)			-
4400	Dues and Subscriptions								519	(519)			_
4425	Facilities Rental and Ta	xes							5,936	(5,936)			-
4450	Fuels and Utilities								(832,221)	832,221			_
4475	Facilities Maintenance								526,406	(526,406)			_
4500	Food and Kitchen Supp	olies							21,097	(21,097)			_
4575	Agency Program Relate	ed S and S	5						498,983	(498,983)			-
4650	Other Services and Sup	plies							493,681	(493,681)			-
4700	Expendable Prop 250 - 5	5000							18,260	(18,260)			-
		<u> </u>											
Total Service	es and Supplies							-	1,358,382	(1,358,382)		-	-

CAPITAL O	UTLAY							
5350	Industrial and Heavy Equipment			167,138	(167,138)			-
5450	Agricultural Equip. and Mach.			19,726	(19,726)			-
5650	Land and Improvements			130,058	(130,058)			-
5700	Building Structures			67,261	(67,261)			-
5900	Other Capital Outlay			32,251	(32,251)			-
Total Capita	al Outlay			- 416,434	(416,434)	-	-	-
SPECIAL PA	YMENTS							
6030	Dist to Non-Gov Units							-
Total Specia	al Payments				-	-	-	-
TOTAL RE	QUESTS			- \$8,720,067	(\$8,720,067)	\$0	\$0 \$0	
TOTAL POS	TOTAL POSITIONS/FTE		FTE					

Direct Services

060 Technical Adjustments

Package Description

This package moves limitation from Special Payments to Services and Supplies to more accurately reflect how funds are spent.

In addition, this package includes the movement of two positions. One position from CARD is moved to Direct Services since the duties more closely align with park planning. One position from Direct Services is moved to CARD in Central Services since the duties move closely align with communications.

	ESS	ENTL	AL A	ND POL	ICY P	ACKA	GE FI	SCAL	IMPAC'	T SUMM	IARY		
Package No.	060 Technical Adjustments									63400-400-10-0 Direct Services			
PERSONAL SI	ERVICES									Direct Service.	3		
Classification No.	Group by Classification Name	# of Pos.	FTE	Base Rate	Avg. Step	Avg. Salary	Avg. OPE	GF	LF	OF	FF	OF (Non-Ltd.)	All Funds
				Salaries & W					14,593	(13,921)			672
				Public Emplo Social Secur	ity Taxes				6,261 1,116	2,746 (1,065)			9,007 51
				Workers Co Flexible Ben		ments			7 3,213	(7)			-
Total Persona	l Services							-	25,190	(15,460)	-	-	9,730
SERVICES AN	D SUPPLIES												
4575	Agency Program Relate	ed S and S	5							4,886			4,886
Total Service	s and Supplies							-	-	4,886	-	-	4,886
CAPITAL OU	ГLАҮ												
Total Carital	Outlos												
Total Capital								-	-	-		-	-
SPECIAL PAY	MENTS											П	
6030	Dist to Non-Gov Units									(4,886)			(4,886)
Total Special	Payments							-	-	(4,886)	-	-	(4,886)
TOTAL REQ	UESTS							-	\$25,190	(\$15,460)	\$0	\$0	\$9,730
TOTAL POSI	TIONS/FTE			Pos		FTE							

Direct Services

101 Standard Operational Needs

Package Description

Purpose:

The purpose of this package is to increase expenditure limitation for specific budget items where costs are increasing faster than inflation and the cost is generally outside the Department's control. In addition, this package increases expenditure limitation for specific dedicated accounts.

How Achieved:

The state park system faces rising costs that are greater than the standard inflation factor allowed. While the Department does all it can to control costs, increases outside its control are causing an erosion of limitation available to operate and maintain the park system. Following are the budget line items that need additional limitation to cover accelerating costs:

- Utilities this would be electricity, natural gas, water/sewer costs. The analysis looked at what is driving the increase and it is both rate increases and usage. The Department must pay what local utility companies charge and much of the utility usage in parks is customer driven. Customer usage is increasing as a result of larger campers, trail trailers and motorhomes that use increasing amounts of power; also, to a smaller degree, customers are using and charging many more electronic or mobile devices. Amount requested; \$273,110.
- Fleet this would be for agency's seasonal vehicles leased from DAS. The analysis looked at the rental cost increases above standard inflation over the last several biennia. Amount Requested: \$42,308.

Preventive maintenance funds are a percentage of Park User Fees; as revenue from Park User Fees increase, so does the portion transferred to the preventive maintenance account. Additional limitation for this account will allow the funds to be spent on necessary maintenance projects in the park system. Amount requested: \$800,000.

The Park Stewardship Dedicated Account is funded primarily through revenue from the lease of park property, along with a percentage of revenue from forestry management, and revenue from ocean shores permits. Additional limitation for this account will allow the funds to be spent on necessary projects to provide natural resource protection and research, forest health management, and ocean shores management for park properties throughout the state. Amount Requested: \$100,000

Staffing Impact:

None.

Quantifying Results:

With additional expenditure limitation for utilities and fleet, the budget for other park operating costs should go up allowing for more routine maintenance and less need for larger maintenance and repair projects in the future. With additional expenditure limitation for preventive maintenance, additional maintenance projects can be completed in the park system.

Revenue Source:

\$153,861 Lottery funds, \$1,061,557 Other Funds

	ESS	ENTL	AL AN	ND POL	ICY P	ACKA	GE FI	SCAL	IMPAC	T SUMN	IARY		
Package No.	101 Standard Operation	ional Need	<u>ls</u>							63400-400-10-			
										Direct Service	es		
PERSONAL SI	ERVICES					ı	Т	ı	ı			1	
Classification	Group by	# of			Avg.	Avg.	Avg.					OF	All
No.	Classification Name	Pos.	FTE	Base Rate	Step	Salary	OPE	GF	LF	OF	FF	(Non-Ltd.)	Funds
					<u>+</u>	j							
Total Persona	l Services							-	-	-	-	-	-
SERVICES AN	ID SUPPLIES												
4450	Fuels and Utilities								133,223	139,887			273,110
4575	Agency Program Relate	ed S and S							20,638	921,670			942,308
	10 11								1.7.0.4	1011			
Total Service	s and Supplies							-	153,861	1,061,557	-	-	1,215,418
CAPITAL OU	TLAY												
CHITILOC													
Total Capital	Outlay							-	-	-	-	-	-
SPECIAL PAY	MENTS					i		ı	1				
Total Special	Payments							_	-	-	-	-	-
TOTAL REQ	UESTS							-	\$153,861	\$1,061,557	\$0	\$0	\$1,215,418
TOTAL POSI	TIONS/FTE			Pos		FTE							

Direct Services

103 Update Camping Rates

Package Description

Purpose:

The purpose of this package is to adjust camping rates in state park campgrounds and use the funds to invest in staff that provide great park experiences to park visitors.

How Achieved:

In the 2009-11 biennium, after many years of stable pricing, OPRD raised its rates. At that time, both the State Parks Commission and the Oregon Legislature directed the Department to review rates each biennium and propose small adjustments instead of waiting many years and making large adjustments. OPRD has followed that direction and proposed small rate adjustments in the 2011-13 and 2013-15 bienniums; only the rate adjustment in 2013-15 was approved. No rate adjustment was proposed in 2015-17.

This package proposes to increase most camping rates by \$2; tent rates would be the exception to preserve affordable camping options for families. The rate increase would be effective October 1, 2017.

A variety of factors influence the need for rate adjustments including market conditions and increasing cost to provide services (like utility costs that are somewhat customer driven). The goals are to keep rates fair and equitable across the system, set rates so facilities are available to a wide range of users, provide a simple rate structure and keep rates slightly below market, but not so low as to undercut other recreational facility providers.

Funding will allow the Department to add staff to assist visitors, to maintain park properties, to increase visitor and staff safety. Over the years, increased park visits and addition of new state park opportunities to service a growing state have stretched resources very thin.

This package was modified from the Governor's Budget. The rate adjustment was approved but expenditure limitation was only included for Preventative Maintenance.

Staffing Impact:

None.

Quantifying Results:

Funds generated will support the agency's mission of providing quality park experiences for Oregonians and other visitors to the Department's recreation and heritage sites.

Revenue Source:

\$42,910 Other Funds (Park User Fees) for expenditures.

An additional \$1,183,101 Other Funds (Park User Fees) to be used elsewhere in the budget.

	ESS	ENTL	AL A	ND POL	ICY P	ACKA	GE FI	SCAL	IMPAC	T SUMM	IARY		
Package No. PERSONAL SI	103 Update Camping	Rates								63400-400-10- Direct Service			
Classification No.		# of Pos.	FTE	Base Rate	Avg. Step	Avg. Salary	Avg. OPE	GF	LF	OF	FF	OF (Non-Ltd.)	All Funds
Total Persona	l Services							-	-	-	-	-	-
SERVICES AN	ID SUPPLIES												
4575	Agency Program Relat	ed S and S								42,910			42,910
Total Service	s and Supplies							-	-	42,910	-	-	42,910
CAPITAL OU	TLAY												
Total Capital	Outlay							-	-	-	-	-	-
SPECIAL PAY	MENTS												
Total Special	Payments							-	-	-	-	-	-
TOTAL REQ	UESTS							-	\$0	\$42,910	\$0	\$0	\$42,910
TOTAL POSI	TIONS/FTE			Pos		FTE					_		

Direct Services

104 Flex Fees in Limited Way to Earn Average Rates

Package Description

Purpose:

This package would allow the Department to charge a range of fees, varying from 50 to 150%, of the rate approved by the Legislature.

How Achieved:

Currently the Department proposes overnight camping fees and the rate is approved by the Legislature. OPRD has a number of fee waiver programs – for Veterans and Foster parents. In addition, the Department may discount rates for marketing purposes.

Under the new authority, the Department would still propose a rate for each service and the Legislature would approve the rate. OPRD would then be given the authority to charge rates around this approved center point – OPRD could go 50% above or below the rate as long as the annual average rate stays at the amount approved by the Legislature.

One side effect of this new approach will be recovery of revenue forgone due to existing discounts and waivers. Funds generated by recovering the value of discounts and waivers will be spent in parks on necessary general and preventive maintenance projects. This should reduce the accumulation of deferred maintenance and reduce the need for major maintenance projects.

This package was modified from the Governor's Budget. The flexible fee was approved in HB2318. No expenditure limitation was granted in this package.

Staffing Impact:

None.

Quantifying Results:

The actual revenue collected on an annual basis, as reported in the annual Key Performance Measure report, does not exceed the rate approved by the Legislature. In addition, more projects will be handled as routine and preventive maintenance and park visitors will have better experiences with maintained facilities.

Revenue Source:

Revenue of \$800,840 Other Funds (Park User Fees) to be used elsewhere in the budget.

Direct Services

105 Invest in People Who Serve

Package Description

Purpose:

The purpose of this package is to increase staffing to support the operation of the Oregon park system.

How Achieved:

Since the 2007-09 biennium, OPRD has been very carefully managing the Department's staffing to manage increasing workloads without asking for new staff. The Department has reviewed vacancies to determine that resources are deployed in the best way possible. However, the time has come where resources can no longer continue to be stretched to cover all of the agency's responsibilities.

Additional staff will allow the Department to add staff to assist visitors, to maintain park properties, to increase safety of park staff and visitors. Over the years, OPRD has added a number of new state parks (Park A Year program) without adding new staff; this has stretched resources very thin. In addition, Oregon weather is allowing for a longer camping season.

Staffing Impact:

Increase of 27 positions, 23.13 FTE

- 21 Park Ranger 1 positions, Permanent Full Time, phased in October 1
- 4 Park Ranger Supervisors, Permanent Full Time, phased in October 1, 2017, 2 phased in January 1, 2018
- 2 Natural Resource Specialist 4 positions, Permanent Full Time, phased in January 1, 2018

Quantifying Results:

Increased staffing will support the agency's mission of providing quality park experiences for Oregonians and other visitors to the Department's recreation and heritage sites.

Revenue	Source:
---------	---------

\$1,877,951 Lottery Funds, \$1,972,761 Other Funds

	ESS	SENTL	AL AN	ND POL	ICY P	ACKA	GE FI	SCAL	IMPAC	T SUMM	IARY		
Package No.	105 Invest in People	Who Serv	<u>e</u>							63400-400-10-0 Direct Service			
PERSONAL SE	ERVICES									Bucct Service	3		
Classification		# of		D D	Avg.	Avg.	Avg.	GT.	1.0	O.F.	T-10	OF	All
No.	Classification Name	Pos.	FTE	Base Rate	Step	Salary	OPE	GF	LF	OF	FF	(Non-Ltd.)	Funds
X8440	Park Ranger Sup	4	0.75	4,113	2	74,034	44,893						
C8434	Park Ranger 1	21	0.88	3,205	2	67,305	43,238						
C8504	Nat Res Spec 4	2	0.75	5,096	2	91,728	49,624						
				Salaries & W	/ages	, , , , ,			935,435	982,240			1,917,675
				Empl Rel Bd		nts			636	686			1,322
				Public Emplo					137,216	144,060			281,276
				Social Secur					71,570	75,135			146,705
				Workers Co		ments			767	817			1,584
				Flexible Ben					376,051	394,844			770,895
				Reconciliation	on Adjustm	ent			(431)	431			-
Total Personal	Services								1,521,244	1,598,213	-	-	3,119,457
SERVICES AN	D SUPPLIES												
4100	Instate Travel								20,305	21,320			41,625
4150	Employee Training								8,122	8,528			16,650
4175	Office Expenses								5,080	5,334			10,414
4200	Telecommunications								25,385	26,654			52,039
4475	Facilities Maintenance								67,682	71,068			138,750
4575	Agency Program Relat								62,048	65,151			127,199
4650	Other Services and Su								84,042	88,247			172,289
4700	Expendable Prop 250 -	5000							84,043	88,246			172,289
Total Services	s and Supplies							-	356,707	374,548	-	-	731,255
CAPITAL OUT	ΓΙΑΥ												
Total Capital	Outloy							_	_				
Total Capital	Outlay								-	-		-	
SPECIAL PAY	MENTS												
Total Special	Payments							-	-	-	-	-	-
TOTAL REQ	UESTS							-	\$1,877,951	\$1,972,761	\$0	\$0	\$3,850,712
TOTAL POSI	ΓΙΟΝS/FTE		27	Pos	23.13	FTE							

Direct Services

108 Support Salmonberry Trail

Package Description

Purpose:

The purpose of this package is to provide position authority and limitation to support the Salmonberry Trail project.

How Achieved:

The Department has been working with the Department of Forestry and other local partners toward the goal of creating the Salmonberry Trail. The effort to create the Salmonberry Trail is a multi-biennium project; this package continues work started in the 2015-17 biennium. OPRD is providing project management support to the project.

This package also includes limitation for project work on the trail. Funding would come from grants and other donated funds raised by the project.

Staffing Impact:

1 position, 1 FTE Project Manager 3, Permanent Full Time

Quantifying Results:

This project supports the agency's mission of providing quality outdoor experiences for Oregonians and other visitors to the Department's recreation and heritage sites and those of our partners statewide.

Revenue Source:

This package not recommended in the Governor's Budget, or in the Legislatively Adopted Budget.

Direct Services

801 LFO Analyst Adjustments

Package Description

Purpose:

The purpose of this package is to increase limitation for December 2015 storm damage repairs.

How Achieved:

The Beginning Balance was increased for the carryover of Lottery Funds used to match money from the Federal Emergency Management Agency (FEMA). FEMA funds were awarded in the 2015-17 biennium for the repair of damage done in State Parks during the storms in December 2015. Not all project work was completed during the 2015-17 biennium and will be completed during the 2017-19 biennium.

Staffing Impact:

None.

Quantifying Results:

With this action, the agency will be able to complete necessary repairs to park properties damaged by the December 2015 storms.

Revenue Source:

\$349,409 Lottery Funds, \$1,048,226 Other Funds

	ESS	ENTL	AL AN	ND POL	ICY P	ACKA	GE FI	SCAL	IMPAC	T SUMM	IARY		
Package No.	801 LFO Analyst Ad	<u>justments</u>								63400-400-10- Direct Service			
PERSONAL S	ERVICES												
Classification No.	Group by Classification Name	# of Pos.	FTE	Base Rate	Avg. Step	Avg. Salary	Avg. OPE	GF	LF	OF	FF	OF (Non-Ltd.)	All Funds
Total Persona	l Services							-	-	-	-	-	-
SERVICES AN	ID SUPPLIES												
4475	Facilities Maintenance								349,409	1,048,226			1,397,635
Total Service	s and Supplies							-	349,409	1,048,226	-	-	1,397,635
CAPITAL OU	TLAY												
Total Capital	Outlay							_	-	-	-	-	
SPECIAL PAY													
6030	Dist to Non-Gov Units												-
Total Special	Payments							-	-	-	-	-	-
TOTAL REQ								-	\$349,409	\$1,048,226	\$0	\$0	\$1,397,635
TOTAL POSI	TIONS/FTE			Pos		FTE							

Direct Services

810 Statewide Adjustments

Package Description

Purpose:

The purpose of this package is to account for statewide adjustments.

How Achieved:

The cost containment bill reduced in state and out of state travel budgets by 10%. In addition, DAS charges for services (Fleet) were also reduced based on changes made to DAS's budget. Finally, the budget was reduced by 4.65% of salaries for a legislatively mandated "hiring slowdown"; in essence, this is an increase in the agency's projected vacancy saving.

Staffing Impact:

None.

Quantifying Results:

With reductions to travel and Fleet, more funding is available for operating the state park system or to accumulate in the Department's ending cash balance.

Revenue Source:

<\$1,084,203> Lottery Funds, <\$1,163,066> Other Funds

Statewide Adjusti												
CES up by									63400-400-10-0	00-00000		
ıp by									Direct Services			
					 	T		T			П П	
'C' (' NT	# of			Avg.	Avg.	Avg.					OF	All
sification Name	Pos.	FTE	Base Rate	Step	Salary	OPE	GF	LF	OF	FF	(Non-Ltd.)	Funds
			Vacancy Sav	ings				(991,680)	(1,063,813)			(2,055,493)
vices							-	(991,680)	(1,063,813)		-	(2,055,493)
PPLIES							<u> </u>	<u> </u>			ı ı	
ate Travel								(28,886)	(32,433)			(61,319)
of State Travel								(898)	(943)			(1,841)
ncy Program Relate	d S and S							(62,739)	(65,877)			(128,616)
Supplies							-	(92,523)	(99,253)	-	-	(191,776)
J												
ay								-	-	-	-	-
TTS												
. N. G. H.:												
to Non-Gov Units												-
nents							-	-	-	-	-	-
S							-	(\$1,084,203)	(\$1,163,066)	\$0	\$0	(\$2,247,269)
S/FTE			Pos		FTE							
n (1	PPLIES ate Travel of State Travel ncy Program Relate Supplies TS to Non-Gov Units nents	PPLIES ate Travel of State Travel ncy Program Related S and S Supplies 7 TS to Non-Gov Units nents	PPLIES ate Travel of State Travel ncy Program Related S and S Supplies TS to Non-Gov Units nents	PPLIES ate Travel of State Travel ncy Program Related S and S Supplies TS to Non-Gov Units bents	PPLIES ate Travel of State Travel ncy Program Related S and S Supplies TS to Non-Gov Units nents	PPLIES ate Travel of State Travel ncy Program Related S and S Supplies TS to Non-Gov Units ments	PPLIES ate Travel of State Travel ncy Program Related S and S Supplies TS to Non-Gov Units ments	pPLIES Ate Travel of State Travel of State Travel or Supplies Supplies - TS TS to Non-Gov Units ents - S	PPLIES	PPLIES	PPLIES	PPLIES

Direct Services

812 Vacant Position Elimination

Package Description

Purpose:

The purpose of this package is to eliminate long term vacant positions statewide.

How Achieved:

The agency's vacant positions were reviewed by the Legislative Fiscal Office (LFO) and with assistance from the Department's management staff, determined which positions to eliminate. Positions had been vacant for a minimum of 12 months; agency will determine how to accomplish necessary work with reduced staff.

Staffing Impact:

Eliminate 3 seasonal Park Ranger Assistants 3 positions, 0.91 FTE

Quantifying Results:

This action reduces the agency's flexibility to adjust business practices and then wait to see impacts before filling positions.

Revenue Source:

<\$46,585> Lottery Funds, <\$48,896> Other Funds

	ESS	ENTL	AL AN	ND POL	ICY P	ACKA	GE FI	SCAL	IMPAC	Γ SUMN	IARY		
D1 N-	912 Wassat Danition	Di								63400-400-10-0	00,00000		
Package No.	812 Vacant Position	Elimination	<u> </u>							Direct Service			
PERSONAL SI	ERVICES												
Classification	Group by	# of			Avg.	Avg.	Avg.					OF	All
No.	Classification Name	Pos.	FTE	Base Rate	Step	Salary	OPE	GF	LF	OF	FF	(Non-Ltd.)	Funds
				Salaries & W					(21,002)	(32,656)			(53,658)
				Empl Rel Bd					(19)	(33)			(52)
				Public Emplo		e Cont			(2,750)	(4,274)			(7,024)
				Social Secur Workers Co		ments			(1,606)	(2,499)		+ +	(4,105)
				Flexible Ben		Henris			(11,960)	(18,598)		+ +	(30,558)
				Reconciliation		ent			(9,203)	9,202			(1)
									(2,100)	,,			(-)
Total Persona	l Services	·						-	(46,565)	(48,896)	-	-	(95,461)
SERVICES AN	ID SUPPLIES												
Total Service	s and Supplies							-	-	-	-	-	-
CAPITAL OU'	TLAY												
Total Capital	Outlay							-	-	-	-	-	-
SPECIAL PAY	MENTS												
40.00	D												
6030	Dist to Non-Gov Units											+	-
Total Special	Payments							-	-	-	-	-	-
TOTAL REQ	UESTS							-	(\$46,565)	(\$48,896)	\$0	\$0	(\$95,461)
TOTAL POSI			(3)	Pos	(0.91)	FTE			. , ,	, -/			
TOTAL POSI	HONS/FTE		(3)	Pos	(0.91)	FIE							

	Budget Narrative
2017-19 Legislatively Adopted Budget	Page C-46

DETAIL OF LOTTERY FUNDS, OTHER FUNDS, AND FEDERAL FUNDS REVENUE

Parks & Recreation Dept 2017-19 Biennium

Agency Number: 63400 Cross Reference Number: 63400-400-10-00-00000

	2013-15 Actuals	2015-17 Leg	2015-17 Leg	2017-19 Agency	2017-19 Governor's	2017-19 Leg Adopted Budget
Source		Adopted Budget	Approved Budget	Request Budget	Budget	Adopted Budget
Lottery Funds					700,000	700.000
Transfer In - Intrafund	-	-	1,059,662	762,690		762,690
Tsfr From Administrative Svcs	33,499,148	35,237,929	35,237,929	50,503,031	50,503,031	47,741,385
Tsfr To Forestry, Dept of	(23,198)	(49,656)	(49,656)	(55,019)		(55,019)
Total Lottery Funds	\$33,475,950	\$35,188,273	\$36,247,935	\$51,210,702	\$51,210,702	\$48,449,056
Other Funds						000 000
Non-business Lic. and Fees	•	525,758	525,758	600,000		600,000
Park User Fees	26,974,659	30,593,339	30,593,339	31,112,492	31,112,492	27,850,508
Charges for Services	2,048	-	-	-		-
Rents and Royalties	1,453,462	-	•	-		-
Interest Income	49,149	48,699	48,699	60,348		60,348
Sales Income	2,677,275	2,578,575	2,578,575	2,929,540		2,929,540
Donations	347,050	-		2,000,000	-	-
Grants (Non-Fed)	61,915	-	-	•	-	-
Other Revenues	1,182,949	5,705,337	5,705,337	5,627,953	5,627,953	6,693,801
Transfer in - Intrafund	-	-	1,664,602		-	-
Tsfr From Military Dept, Or	39,612	-	-	•	-	-
Tsfr From Marine Bd, Or State	405,434	400,000	400,000	400,000	400,000	400,000
Tsfr From Forestry, Dept of	4,950	25,000	25,000	65,000		-
Tsfr From Transportation, Dept	25,892,342	21,135,902	21,135,902	21,492,485		
Tsfr To Forestry, Dept of	(37,802)	(78,964)	(78,964)	(87,492)		(87,492)
Total Other Funds	\$59,053,043	\$60,933,646	\$62,598,248	\$64,200,326	\$62,135,326	\$59,939,190
Federal Funds						0.400.400
Federal Funds	623,762	2,226,540	2,255,754			
Total Federal Funds	\$623,762	\$2,226,540	\$2,255,754	\$2,123,199	\$2,123,199	\$2,123,199

___ Agency Request

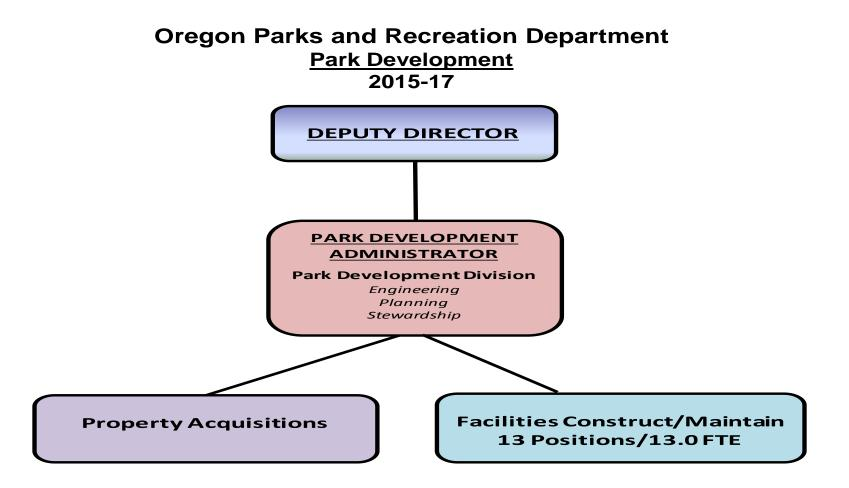
Governor's Budget

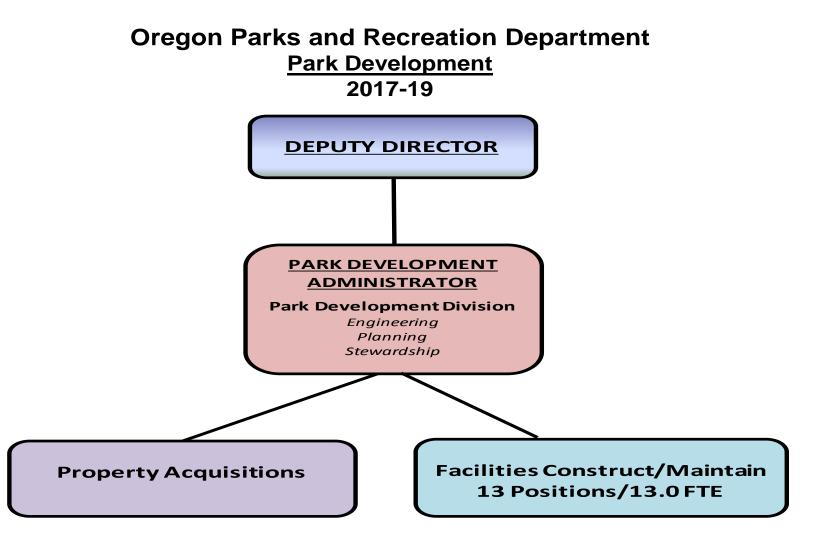
Legislatively Adopted
Detail of LF, OF, and FF Revenues - BPR012

2017-19 Biennium

Park Development

Program Description





Park Development

Executive Summary

The Park Development program looks forward, preparing the Oregon state park system for sustainable operations and growth in the face of changing societal needs, increasing expenses, and decreasing state resources for basic park maintenance. The program defines success through:

- Strategic, thoughtful park acquisitions.
- Exploiting improvements in design and engineering technologies to improve efficiency.
- Enhancement and major maintenance of parks and park facilities.

The program positions the state for a long-term commitment to both the Healthy Environment and Jobs Outcome Areas through the lands and facilities that it acquires, improves, and maintains. The working capital necessary to build and maintain the park system comes predominantly from constitutionally-dedicated Lottery Funds, but also from user-generated Other Funds and Federal Funds.

Program Description

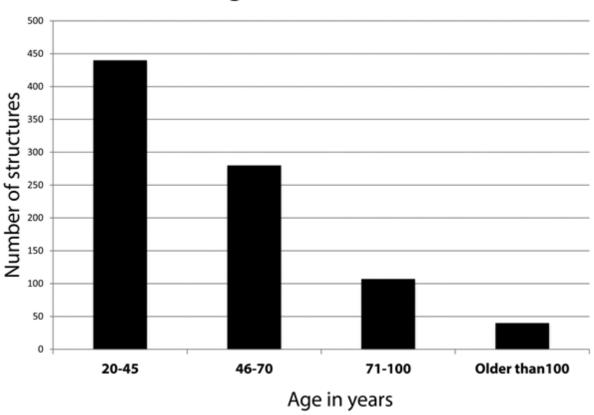
The Oregon Parks and Recreation Department has a broad leadership role to advocate for and promote outdoor recreation in Oregon. It is both a steward of natural, scenic, cultural and recreational resources and a provider of needed high-quality recreational facilities and sites that can fit harmoniously within natural and historic settings. The Department's Park Development program contains two key areas to help accomplish this mission: *property acquisitions* (strategically acquiring parks), and *facility maintenance/construction* (to address overdue maintenance and improve parks).

Property acquisition is responsible for the negotiation and purchase of new park properties to keep pace with changes in Oregon demographics, recreational habits and conservation priorities. Acquisitions—trades, easements, donations and purchases—are informed by state documents such as the Oregon Conservation Strategy, Statewide Comprehensive Outdoor Recreation Plan, Oregon Plan for Salmon and Watersheds and Species Management Plans. Protection of public lands and open spaces is a significant tool and goal of many of these plans, though improvement to existing parks is a higher priority than new acquisitions. A small number of high-priority acquisitions should be pursued patiently, relentlessly, and creatively in cooperation with public and nongovernment partners.

Facility maintenance/construction addresses needs for long-term investment in park infrastructure by making repairs, improving and expanding parks to meet future needs, and applying value-added facility designs that use long-life, efficient fixtures and techniques.

Overall costs for the program are driven by real estate market forces, visitor expectations, and the increasing cost to repair or replace facilities built over the last 90 years. A substantial number of facilities were designed fifty years ago to serve a fraction of the number of visitors who currently enjoy the state park system. Of the approximately 1,700 structures in the state park system, 26 would take more than a million dollars each to replace. Nearly one in ten is more than 70 years old and nearly fifty are more than 100 years old.

Age of Park Facilities



Program Justification and Link to 10-Year Outcome

The Park Development program that builds and maintains Oregon's state park system demonstrates Oregon's ongoing commitment to the "Healthy Environment" and "Job and Innovation" outcome areas in ways that are meaningful and evident across the state. Oregon's state park system represents the state's insistence and respect for a healthy environment through allowing the great outdoors to be both accessible and appreciated by broad sectors of the population. This is a strategic foundation for public support of other programs in the state's Healthy Environment outcome area portfolio. Support ten years from now for a continued commitment to a Healthy Environment depends on inspiring people today to value and conserve the natural environment through, in part, their connection to

attractive and well-maintained parks throughout the state. Among the Healthy Environment strategies, the Park Development program "conserves important lands and provide recreational opportunities that help define the character of our state" by:

- Increasing access and availability to transit, rail, bicycle, and pedestrian travel; and
- Balancing ecological and economic interests to improve the health of watersheds, and fish and wildlife habitat.

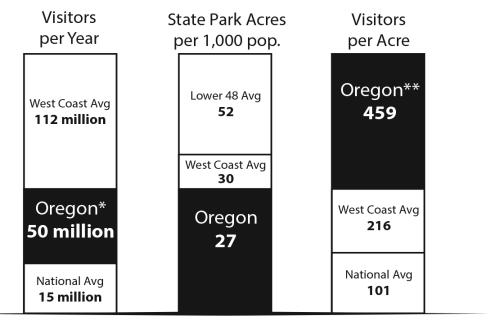
In "Jobs and Innovation," Park Development:

• Supports regional solutions and align local, regional, and state economic development priorities.

Program Performance

The Oregon Parks and Recreation Department uses constitutionally-dedicated lottery funds, trades and other arrangements to gradually acquire park lands from willing sellers. By acting strategically to acquire properties that satisfy needs described in statewide conservation plans, the system has maintained a top position nationally for visitors served, and visitors served per state park acre.

Oregon's State Park System



*3rd highest in nation

**Highest in nation

Enabling Legislation/Program Authorization

ORS 390.112 Additional criteria for acquiring and developing new historic sites, parks and recreation areas. The State Parks and Recreation Department shall propose to the State Parks and Recreation Commission additional criteria for the acquisition and development of new historic sites, parks and recreation areas.

ORS 390.121 Powers of commission: In carrying out its responsibilities, the State Parks and Recreation Commission may ... Acquire by purchase, agreement, donation or by exercise of eminent domain, real property or any right or interest therein deemed necessary for the operation and development of state parks, roads, trails, campgrounds, picnic areas, boat ramps, nature study areas, waysides, relaxation areas, visitor and interpretive centers ... or other real property or any right or interest because of its natural, scenic, cultural, historic or recreational value, or any other places of attraction and scenic or historic value which in the judgment of the State Parks and Recreation Department will contribute to the general welfare, enjoyment and pleasure of the public.

Funding Streams

Park Development is almost entirely funded with dedicated Lottery Funds, supplemented by a small amount of Other Funds (from park visitor fees) and Federal Funds (mostly in the form of grants). The dedicated Lottery Funds are allocated in accordance with the following constitutional requirement. *Oregon Constitution, Article XV, Section 4a, Use of net proceeds from state lottery for parks and recreation areas:* In each biennium the Legislative Assembly shall appropriate all of the moneys in the parks subaccount of the parks and natural resources fund ... to achieve all of the following: Provide additional public parks, natural areas or outdoor recreational areas to meet the needs of current and future residents of the State of Oregon; Protect natural, cultural, historic and outdoor recreational resources of state or regional significance; Manage public parks, natural areas and outdoor recreation areas to ensure their long-term ecological health and provide for the enjoyment of current and future residents of the State of Oregon; and Provide diverse and equitable opportunities for residents of the State of Oregon to experience nature and participate in outdoor recreational activities in state, regional, local or neighborhood public parks and recreation areas.

Significant Proposed Program Changes from 2015-17

None.

Purpose, customers, and source of funding

The purpose of OPRD's Park Development program is to support the Direct Services program by maintaining and enhancing the state park system for visitors so as to give them a great park experience and increase their appreciation for the state of Oregon and its healthy environment. The customers are the general public, and they include Oregon residents, visitors, and tourists. An estimated 50 million unique visits were made in 2015 to the 250+ state park properties in Oregon. Of these, 2.6 million were for overnight stays by campers and 48 million were for day trips. Based on the most recent visitor surveys, 56% of customers were Oregon residents. The funding for this program is primarily dedicated Lottery Funds (79%), but also includes some Other Funds (13%) from park user fees, agency transfers, and limitation for donations and grants, and some Federal Funds (8%) for grants and agency transfers.

Expenditures by fund type, positions and full-time equivalents

Park Development:							
	General	Lottery	Other	Federal	Total Funds	Positions	FTE
Property Acquisition		1,555,500	0	0	1,555,500		
Facilties Construct/Maintain		17,816,989	3,274,456	1,742,574	22,834,019	13	13.00
Total	0	19,372,489	3,274,456	1,742,574	24,389,519	13	13.00

Activities, programs, and issues in the program unit base budget

The Park Development program activities include, within *property acquisitions*, the funding for park property assessment, negotiation, due diligence, and purchase. The issues most affecting the program are availability of funding, real estate values, the willingness of property owners to sell lands to the state, and increasing conditions and regulation around siting parks in various areas throughout the state. In the *facility maintenance/construction* part of the budget, the main activities are major maintenance and repair of existing facilities and enhancement of the park system with new facilities. Because there is inadequate Lottery funding available to accomplish all of the deferred maintenance in the park system, a triage approach is used to address the most critical needs first. While significant progress has been made in reducing long-term deferred maintenance, the aging of the park system infrastructure continues and new emergencies occur constantly that impact the ability to deliver services and keep parks operating.

Important background for decision makers. Include trends in caseload and workload

Funding for property acquisitions has fluctuated over the years, reflecting market conditions and a constant search for balance. The state needs to provide memorable experiences in special places for a growing population and needs to relieve crowding on public lands that have family-friendly facilities. On the flip side, it also needs to avoid acquiring property it cannot afford to protect, develop, and maintain. Perhaps more than any other function, the acquisition program relies on leveraging external funding through grants, strong partnerships, and creative mechanisms such as trades. Criteria for acquisition includes consideration of the Department's ability to build and/or maintain the property for the recreational enjoyment of Oregonians or the need to preserve an area for outstanding natural, scenic, or historical value. The 2017-19 acquisition budget is larger than 2015-17, but still short of the historical average of around \$4 million to allow the agency to concentrate its efforts on maintenance and operation strategies. The end goal drives the size of the acquisition fund: providing outstanding visitor experiences consistently and sustainably over time. The facility maintenance/construction part of the program funds park improvements and maintenance. It was established in 1997 through the sale of \$15 million in Lotterybacked bonds, and continued by establishment of the Parks and Natural Resources Fund in the 1999-01 biennium. The activities undertaken by OPRD associated with major maintenance and enhancement of the park system through the design, permitting and construction of improvement projects. Facility maintenance/construction also encompasses the management systems (e.g., asset tracking, statewide bridge inspections) and personnel necessary to carry out program activities. Other funding sources augment the investment funding, including other agency transfers, grants (e.g., Oregon State Marine Board), donations, hydropower project mitigation funds, special allocations, or matching funds from federal and state agency programs (e.g., Bureau of Reclamation; Oregon Department of Transportation).

Expected results from the 2017-19 budget for the program unit.

The expected results from the 2017-19 budget are the completion of 30 to 35 of the top priority major maintenance projects in the state park system; acquisition of a small number of properties—mostly in-holdings, access improvements, and/or additions to existing parks. The continued investment in a small amount of land acquisition helps relieve crowding and attract underserved segments of the

population to new experiences. Links to the 10-year outcome are discussed above. The other expected results are positive performance on the Department's Centennial Horizon principles, as follows:

- Centennial Horizon Principle 1 Save Oregon's Special Places
 - o Secure outstanding habitats, historic places and scenic settings.
 - o Encourage public ownership through grants or public/private partnerships.
 - o Acquire or help safeguard Oregon's historic places and stimulate activities that foster their use, care and conservation.
- Centennial Horizon Principle 2 Connect People to Meaningful Outdoor Experiences
 - o Build or enable others to build new types of parks that will meet a growing population's needs.
- Centennial Horizon Principle 3 Taking the Long View
 - o Provide first class facilities designed to appeal to a wide variety of visitors and park users;
 - Promote the ethic that parks are vital to Oregon's way of life and that the Department has a civic responsibility to provide and protect them;
 - o Reduce OPRD's environmental impact at all levels;
 - Maintain the physical infrastructure of the park system.
- Centennial Horizon Principle 6 Attract and Inspire Partners
 - o Target partnerships that yield the greatest benefit to the Department's vision.

Revenue sources and proposed revenue changes

In Park Development, the Property Acquisition budget is funded by Lottery Funds. The Lottery funds are the Department's constitutionally dedicated share of the Parks and Natural Resource Fund. Lottery fund forecasts are provided by the Office of Economic Analysis.

The Facilities Construct/Maintain budget is funded by a combination of Lottery Funds, Other Funds and Federal Funds.

The Lottery funds are the Department's constitutionally dedicated share of the Parks and Natural Resource Fund. Lottery fund forecasts are provided by the Office of Economic Analysis.

Park User Fees are generated by Day Use and Overnight camping fees charged to park visitors. The Department forecasts this revenue source based on historical and future reservation data.

Additional Other Funds are provided by the Department of Transportation (ODOT) for paving of state highways in state parks; ODOT provides this projected revenue amount to the Department.

Finally, this budget contains Other Revenue (Other Funds) and Federal revenue. These funds come from a variety of sources depending on what partners the Department works with during the biennium. Because the sources change from biennium to biennium, it is not possible to list specific revenue sources. The Department forecasts this revenue to remain constant from biennium to biennium.

<u>Proposed new laws that apply to the program unit</u> None.

Summary of 2017-19 Budget

Oregon Parks and Recreation Department

Park Development		TOTAL	S		•	FUND T	TYPE		•
	POS	FTE	ALL	General	Lottery	Other	Federal	Nonli	imited
			FUNDS	Fund	Funds	Funds	Funds	Other	Federal
2015-17 LEGISLATIVELY ADOPTED BUDGET	13	13.00	25,075,395		18,740,607	3,675,630	2,659,158		
Emergency Board Actions (through 3/2016)			91,642		67,774	14,845	9,023		
2015-17 Legislatively Approved Budget	13	13.00	25,167,037		18,808,381	3,690,475	2,668,181		
Base Budget Adjustments:									
Net Cost of 2015-17 Position Actions:									
Administrative, Biennialized E-Board, Phase-Out			(16,952)		57,330	(64,979)	(9,303)		
Estimated Cost of 2017-19 Merit Increase									
Base Debt Service Adjustment									
Base Nonlimited Adjustment									
Capital Construction Adjustment									
Capital Construction Adjustment									
Subtotal: 2017-19 Base Budget	13	13.00	25,150,085		18,865,711	3,625,496	2,658,878		
Essential Packages:									
Package No. 010									
Vacancy Factor (Increase)/Decrease			(41,352)		(17,219)	(24,133)			
Non-PICS Personal Service Increase/(Decrease)			140		3,810	(3,950)	280		
Subtotal			(41,212)		(13,409)	(28,083)	280		
Package No. 021/022									
021 - Phased-In Programs Excl. One-Time Costs									
022 - Phase-Out Programs and One-Time Costs			(2,355,000)		(970,000)	(405,000)	(980,000)		
Subtotal			(2,355,000)		(970,000)	(405,000)	(980,000)		
Package No. 031/032/033									
Cost of Goods & Services Increase/(Decrease)			736,961		575,209	98,336	63,416		
State Govt Service Charges Increase/(Decrease)									
Subtotal			736,961		575,209	98,336	63,416		
Package No. 040									
M andated Caseload Increase/(Decrease)									
Package No. 050									
Fund Shifts									
Package No. 060									
Technical Adjustments									
Subtotal: 2017-19 Current Service Level Budget	13	13.00	23,490,834		18,457,511	3,290,749	1,742,574		
2017-19 Current Service Level - Page 1 Subtotal	13	13.00	23,490,834		18,457,511	3,290,749	1,742,574		
Package No. 070									
Revenue Shortfalls									
Subtotal: 2017-19 Modified Current Service Level	13	13.00	23,490,834		18,457,511	3,290,749	1,742,574		

Park Development		TOTAL	S	FUND TYPE							
•	POS	FTE	ALL	General	Lottery	Other	Federal	Nonli	mited		
			FUNDS	Fund	Funds	Funds	Funds	Other	Federal		
Emergency Board Packages:											
(List ORBITS Package number and title)											
(List ORDITS Fackage number and title)											
Subtotal Emergency Board Packages											
Policy Packages:											
090 Analyst Adjustments											
091 Statewide Adjustment DAS Chngs											
092 Statewide AG Adjustments											
101 Standard Operational Needs											
102 Honor Grant Award Obligations											
103 Update Camping Rates											
104 Flex Fees in Limited Way to Earn Average Rates											
105 Invest in People Who Serve											
106 Invest in New & Expanded Parks for Oregonians											
107 Invest to Maintain Parks			992,811		992,811						
108 Support Salmonberry Trail											
801 LFO Analyst Adjustments											
810 Statewide Adjustments			(94,126)		(77,833)	(16,293)					
811 Budget Reconciliation Adjustments (HB 5006)											
812 Vacant Position Elimination											
813 Policy Bills											
Subtotal Policy Packages			898,685		914,978	(16,293)					
Total: 2017-19 Budget	13	13.00	24,389,519		19,372,489	3,274,456	1,742,574				
Percent Change From 2015-17 Leg. Approved	0.0%	0.0%	-3.1%	0.0%	3.0%	-11.3%	-34.7%	0.0%	0.0%		
Percent Change From Current Service Level Budget	0.0%	0.0%	3.8%	0.0%	5.0%	-0.5%	0.0%	0.0%	0.0%		

DETAIL OF LOTTERY FUNDS, OTHER FUNDS AND FEDERAL FUNDS REVENUES

		ORBITS		2015-17			2017-19	
		Revenue	2013-15	Legislatively	2015-17	Agency	Governor's	Legislatively
Source	Fund	Acct	Actual	Approved	Estimated	Request	Budget	Adopted
Lottery Funds								
Interest Earnings	Lot	0605						
Transfers-In								
Intrafund	Lot	1010		67,774				
From Dept. Adminst Serv (Dedicated Lottery - Measure 76)	Lot	1107	19,068,532	17,565,020		20,457,511	20,450,322	19,372,489
From Dept. Adminst Serv (Non-Dedicated Lottery - Non-Measure 76)	Lot	1107						
From Department of Forestry	Lot							
Transfers-Out								
Intrafund	Lot	2010						
Administrative Services	Lot	2107						
Dept. of Forestry	Lot	2629						
To Oregon Department of Transportation	Lot	2730						
Total Lottery Funds	Lot		19,068,532	17,632,794	-	20,457,511	20,450,322	19,372,489
Other Funds (Limited)								
Park User Fees	Oth	0255	1,720,356	557,644	557,644			
Other Nonbusiness Lic & Fees	Oth	0210						
Charges for Services	Oth	0410						
Rents and Royalties	Oth	0510						
Interest Earnings	Oth	0605						
Sales Income	Oth	0705						
Donations	Oth	0905	0.40.0=4	-				
Grants (Non-Fed)	Oth	0910	349,951					
Other Revenues	Oth	0975	165,292	1,937,094		2,047,705	2,047,705	2,031,412
Lottery Bonds Proceeds	Oth	0565						
Transfers-In								
Intrafund	Oth	1010		14,845				
From Dept. Adminst Serv	Oth	1107						
Oregon Military Department	Oth	1248						
From Marine Board	Oth	1250	21,963					
Oregon Dept of Energy	Oth	1330						
OR Business Development	Oth	1123						
From Oregon Dept of State Lands	Oth	1141						
From Oregon Department of Forestry	Oth	1629						
From Oregon Department of Transportation	Oth	1730		1,180,892	1,180,892	1,243,044	1,243,044	1,243,044
From Dept of Fish/Wildlife	Oth	1635			249,892			

DETAIL OF LOTTERY FUNDS, OTHER FUNDS AND FEDERAL FUNDS REVENUES

		ORBITS		2015-17			2017-19	
		Revenue	2013-15	Legislatively	2015-17	Agency	Governor's	Legislatively
Source	Fund		Actual	Approved	Estimated	Request	Budget	Adopted
						·		•
Transfers-Out								
Intrafund	Oth	2010						
To Counties	Oth	2080						
To Oregon Department of Transportation	Oth	2730						
To OR Business Development	Oth	2123						
To Dept. of Agriculture	Oth	2603						
To Dept. of Forestry	Oth	2629						
To Oregon State Police	Oth	2257						
Total Other Funds	Oth		2,257,562	3,690,475	1,988,428	3,290,749	3,290,749	3,274,456
Federal Funds (Limited)								
Federal Funds	Fed	0995	1,390,943	2,668,181	1,982,366	1,742,574	1,742,574	1,742,574
Oregon Department of Transportation	Fed	1730						
Oregon Military Dept	Fed	1248						
Total Federal Funds - Limited	Fed		1,390,943	2,668,181	1,982,366	1,742,574	1,742,574	1,742,574
TOTAL LIMITED			22,717,037	23,991,450	3,970,794	25,490,834	25,483,645	24,389,519
Lottery, Other, and Federal Funds			22,717,037	23,991,450	3,970,794	25,490,834	25,483,645	24,389,519

Park Development

010 Non-PICS Psnl Svc / Vacancy Factor

Package Description

This package includes standard inflation of 3.7% on non PICS generated accounts unless otherwise described below:

- Mass Transit adjustment to .6% of subject salary and wages.
- Pension Obligation Bonds amount required for payment of bonds as calculated by the Department of Administrative Services (DAS).
- Vacancy Savings an amount calculated based on the previous biennium's turnover rate.

		ES	SENTI	AL AN	D POL	ICY PA	ACKA(GE FIS	SCAL IMI	PACT SUN	MARY		
Package No.	010 Non-PIC	S Psnl Svc/	Vacancy Fa	ctor						63400-300-10-00-			
PERSONAL S	FRVICES									Park Developmen	nt		
LASOTALS	Group by												
Classification	Classification	# of			Avg.	Avg.	Avg.						All
No.	Name	Pos.	FTE	SR	Step	Salary	OPE	GF	LF	OF	FF	OF (Non-Ltd.)	Funds
				I _m					1.602				1 502
					Appointment ond Contribu				1,693 2,882	(3,539)	280		1,693
				Social Secu		tion			130	(3,339)	280		(377) 130
				Mass Trans					(895)	(411)			(1,306)
				Vacancy Sa					(17,219)				(41,352)
				vacancy 50	tvings				(17,217)	(24,133)			(41,332)
Total Persona	al Services				I.		I.	-	(13,409)	(28,083)	280	-	(41,212)
SERVICES A	ND SUPPLIES												
Total Service	es and Supplies							-	-	-	-	-	-
CAPITALOU	ΙΤΙ Δ Υ												
CHITTE													
Total Capital	Outlay								-	-	-	-	-
appears to be													
SPECIAL PA	YMENTS											ı ı	
Total Special	Payments							-	-	-	-	-	-
TOTAL REC	MECTC							_	(\$13,409)	(\$28,083)	\$280	\$0	(\$41,212)
TOTAL POS				Pos		FTE		-	(\$13,409)	(\$20,003)	φ200	φU	(φ +1,414)
TOTALPOS	IIIONS/FIE			FUS		FIE							

Park Development

022 Phase out Program and One time Costs

Package Description

This package phases out limitation related to a Marine Board grant, a federal grant funded acquisition and a lottery funded acquisition.

		ES	SENTL	AL AN	D POL	ICY PA	ACKA(GE FIS	SCAL IMI	PACT SUN	/IMARY		
Package No.	022 Phase-o	ut Pgm & O	ne-time Cost	S						63400-300-10-00-	00000		
										Park Developme			
PERSONAL S		l			ı		1						
	Group by Classification	# of		ap.	Avg.	Avg.	Avg.	GE.		0.5	T-10		All
No.	Name	Pos.	FTE	SR	Step	Salary	OPE	GF	LF	OF	FF	OF (Non-Ltd.)	Funds
Total Persons	al Services							_	_	_		-	_
Total I CISON	ai Sei vices								_			_	-
SERVICES A	ND SUPPLIES												
4575	Agency Progr	am Related S	S and S						(970,000)	(405,000)	(980,000)		(2,355,000)
TD 4 1 C .	10 11								(050,000)	(407.000)	(000,000)		(2.255.000)
Total Service	es and Supplies							-	(970,000)	(405,000)	(980,000)	-	(2,355,000)
CAPITALOU	JTLAY												
Total Capital	l Outlay							-	-	-	-	-	-
SPECIAL PA	YMENTS												
Total Specia	l Payments							-	-	-	-	-	-
TOTAL REC	DIESTS							_	(\$970,000)	(\$405,000)	(\$980,000)	\$0	(\$2,355,000)
	ITIONS/FTE			Pos		FTE		-	(ψ270,000)	(ψτυσ,υυυ)	(ΨΣΟΟ,ΟΟΟ)	φυ	(Ψ 2 ,333,000)

Park Development

031 Standard Inflation Adjustments

Package Description

This package includes standard inflation of 3.7% for all Services and Supplies, Capital Outlay and Special Payments unless otherwise described below. In addition, Professional Services accounts are granted 4.1% inflation.

							90011						
		ES	SENTI	AL AN	D POL	ICY PA	ACKA(GE FIS	CAL IMP	ACT SUM	IMARY		
Package No.	031 Standar	d Inflation								53400-300-10-00-0			
									P	Park Developmen	t		
PERSONALS		1				1	_					T	
	Group by												
	Classification	# of			Avg.	Avg.	Avg.						All
No.	Name	Pos.	FTE	SR	Step	Salary	OPE	GF	LF	OF	FF	OF (Non-Ltd.)	Funds
Total Person	al Services							-	-	-	-	- 1	-
SERVICES A	ND SUPPLIES											1	
4100	Instate Travel								1,875				1,875
4125	Out of State T							1	146				146
4150	Employee Trai								1,529				1,529
4175	Office Expense	es							3,872				3,872
4200	Telecommunic								4,288				4,288
4275	Publicity and l	Publications							273				273
4300	Professional S	ervices							29,983		13,190		43,173
4315	IT Professiona	l Services							7				7
4375	Employee Rec	ruitment and	Develop						182				182
4400	Dues and Sub	scriptions							91				91
4425	Facilities Rent								1,035				1,035
4450	Fuels and Util								846				846
4475	Facilities Main								20,260				20,260
4575	Agency Progr								426,293	98,336	50,226		574,855
4650	Other Services								79,795				79,795
4700	Expendable Pr)						2,731				2,731
4715	IT Expendable	Property							2,003				2,003
Total Servic	es and Supplies							-	575,209	98,336	63,416	-	736,961
CADITAL OF	TEN A SZ												
CAPITALOU	JILAY							ΙΙ	T			Т	
								1					
Total Capita	l Outlay							-	-	-	-	-	-
SPECIAL PA	YMENTS												
J. Lenter A	111111111111111111111111111111111111111												
Total Specia	l Poyments								_				
Total Specia	птаункніз							-	-	-		-	-
TOTAL REC								- 1	\$575,209	\$98,336	\$63,416	\$0	\$736,961
TOTAL POS	SITIONS/FTE			Pos		FTE							

Park Development

106 Invest in New & Expanded Parks for Oregonians

Package Description

Purpose:

The purpose of this package is to invest additional funds in the acquisition of state park property.

How Achieved:

Acquisition funds allow the Department to protect iconic sites in Oregon by purchasing the property and then protecting the site and allowing Oregonians to enjoy the site. Additionally, acquisition funds allow for select purchases to expand current park properties allowing a larger number of Oregonians to enjoy the site. The Department works with willing sellers to acquire property.

Staffing Impact:

None.

Quantifying Results:

This action supports the agency's mission of providing quality park experiences for Oregonians and other visitors to the Department's recreation and heritage sites.

Revenue Source:

\$0 Lottery Funds

This package was not approved as part of the Legislatively Adopted Budget.

Park Development

107 Invest to Maintain Parks

Package Description

The purpose of this package is to invest additional Lottery funds in the maintenance of park facilities.

How Achieved:

OPRD has park property and facilities spread across the state of Oregon. Many of the facilities (buildings, utility systems, and infrastructure) are aging and in need of maintenance, repair or replacement. It is necessary for the Department to fund routine and preventive maintenance along with attempting to catch up on a growing accumulation of deferred maintenance.

The Department has a Facilities Investment Program (FIP) that is guided by the following strategy for facilities investment decisions:

- Make overdue priority repairs and replacements from deferred maintenance,
- Use value added facility designs that use fixtures and techniques that are durable and energy efficient,
- Improve and expand parks for the future,

Maintenance needs are tracked and prioritized in the agency's computerized asset management system. Each biennium, priority projects are funded based on the funding available for investment in facilities maintenance. Prioritization is based on the following criteria:

- Imminence of a critical system failure;
- Regulatory compliance need;
- Customer service visitor impact;
- Cost to agency / loss of revenue;
- ADA / universal access impact;
- Efficiency; and
- Resource management need.

Additional funds will allow the Department to complete more priority projects from the list.

Staffing Impact:

None.

Quantifying Results:

If this investment is made, the amount of deferred maintenance will be reduced, more projects will be handled as routine and preventive maintenance and park visitors will have better experiences with maintained facilities.

Revenue Source:

\$992,811 Lottery Funds

	ESSE	ENTL	AL AN	ND POL	ICY P	ACKA	GE FI	SCAL	IMPAC	T SUMN	IARY		
Package No. PERSONAL SI	107 Invest to Maintain	Parks_								63400-300-10- Park Develop			
Classification No.		# of Pos.	FTE	Base Rate	Avg. Step	Avg. Salary	Avg. OPE	GF	LF	OF	FF	OF (Non-Ltd.)	All Funds
Total Persona	l Services							-	-	-	-	-	-
SERVICES AN	ID SUPPLIES									· 			
4575	Agency Program Related	S and S							992,811				992,811
Total Service	s and Supplies							-	992,811	-	-	-	992,811
CAPITAL OU	TLAY												
Total Capital	Outlay							-	-	-	-	-	-
SPECIAL PAY	MENTS												
Total Special	Payments							-	-	-	-	-	-
TOTAL REQ	UESTS							-	\$992,811	\$0	\$0	\$0	\$992,811
TOTAL POSI	TIONS/FTE			Pos		FTE							

Park Development

810 Statewide Adjustment

Package Description

Purpose:

The purpose of this package is to account for statewide adjustments.

How Achieved:

The cost containment bill reduced in state and out of state travel budgets by 10%. In addition, the budget was reduced by 4.65% of salaries for a legislatively mandated "hiring slowdown"; in essence, this is an increase in the agency's projected vacancy saving.

Staffing Impact:

None.

Quantifying Results:

With reductions to travel, more funding is available for operating the state park system or to accumulate in the Department's ending cash balance.

Revenue Source:

<\$77,833> Lottery Funds, <\$16,293> Other Funds

		ES	SENTI	AL AN	D POL	ICY PA	ACKA(SE FIS	SCAL IMP	PACT SUN	MMARY		
Package No.	810 Statewid	le Adjustme	ents_							63400-300-10-00- Park Developme			
PERSONAL S	SERVICES									rum 20 vers pine	···		
Classification No.	Group by Classification Name	# of Pos.	FTE	SR	Avg. Step	Avg. Salary	Avg. OPE	GF	LF	OF	FF	OF (Non-Ltd.)	All Funds
				Vacancy Sa	avings				(72,168)	(16,293)			(88,461)
Total Persona	al Services							_	(72,168)	(16,293)	-	-	(88,461)
SERVICES AN	ND SUPPLIES												
4100	Instate Travel								(5,257)				(5,257)
4125	Out of State Tr	ravel							(408)				(408)
Total Service	es and Supplies							-	(5,665)	-	-	-	(5,665)
CAPITAL OU	JTLAY												
Total Capital	l Outlay							-	-	-	-	-	-
SPECIAL PA	YMENTS												
Total Carachil	l Dormo-t-												
Total Special	rayments							-	-	-	-	-	-
TOTAL REQ	QUESTS							-	(\$77,833)	(\$16,293)	\$0	\$0	(\$94,126)
TOTAL POS	ITIONS/FTE			Pos		FTE							

DETAIL OF LOTTERY FUNDS, OTHER FUNDS, AND FEDERAL FUNDS REVENUE

Parks & Recreation Dept 2017-19 Biennium

Agency Number: 63400 Cross Reference Number: 63400-300-10-00-00000

2017-19 Biennium	2013-15 Actuals	2015-17 Leg Adopted Budget	2015-17 Leg Approved Budget	2017-19 Agency Request Budget	2017-19 Governor's Budget	2017-19 Leg Adopted Budget
Source						
Lottery Funds			67,774	<u>-</u>	-	-
Transfer In - Intrafund		- 17,565,020	17,565,020	20,457,511	20,450,322	19,372,489
Tsfr From Administrative Svcs	19,068,532			\$20,457,511		\$19,372,489
Total Lottery Funds	\$19,068,532	\$17,565,020	\$17,032,734	V20 , 10., 10.	<u> </u>	
Other Funds	050	557,644	557,644	-	. -	-
Park User Fees	1,720,356	997,044	301,011			-
Grants (Non-Fed)	349,951	4 027 004	1,937,094	2,047,705	2,047,705	2,031,412
Other Revenues	165,292	1,937,094	14,845	_,_ ,		-
Transfer In - Intrafund		-	(4,040		-	
Tsfr From Marine Bd, Or State	21,963		1,180,892	1,243,044	1,243,044	1,243,044
Tsfr From Transportation, Dept		1,180,892				\$3,274,456
Total Other Funds	\$2,257,562	\$3,675,630	\$3,690,475		, , , , , , , , , , , , , , , , , , , ,	
Federal Funds		0.050.450	2,668,181	1,742,574	4 1,742,574	. 1,742,574
Federal Funds	1,390,943					
Total Federal Funds	\$1,390,943	\$2,659,158	\$2,668,181	Ψ1,1 4 2 ,01-	* ******	

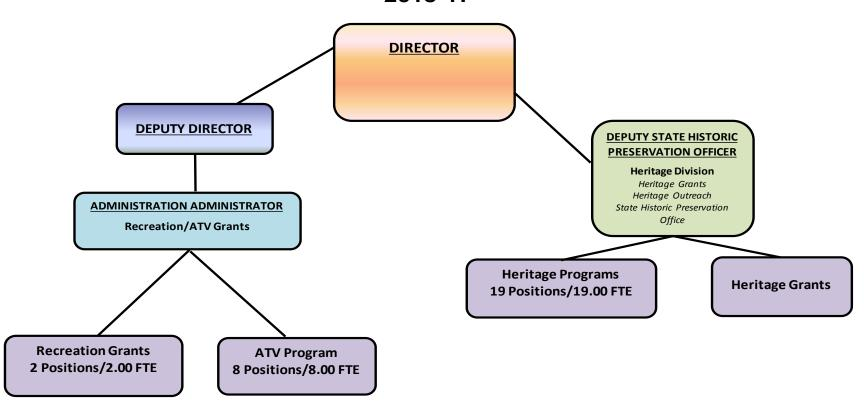
Agency Request 2017-19 Biennium Governor's Budget

Legislatively Adopted
Detail of LF, OF, and FF Revenues - BPR012

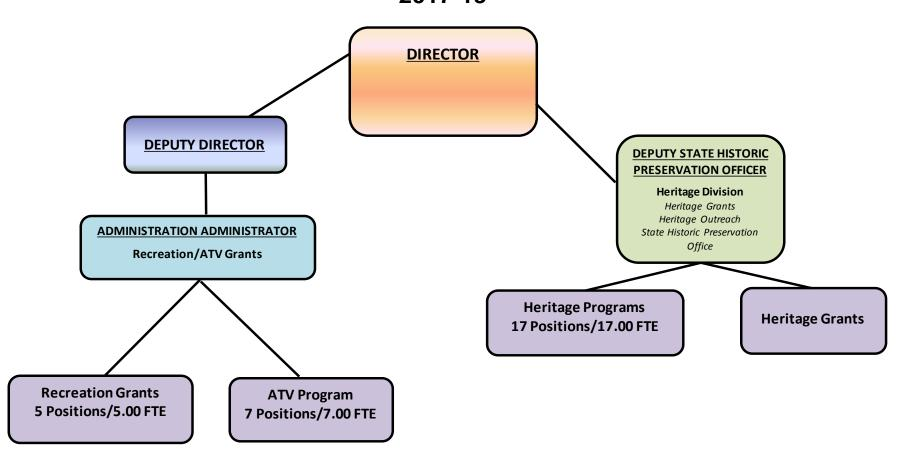
Community Support and Grants

Program Description

Oregon Parks and Recreation Department <u>Community Support and Grants</u> 2015-17



Oregon Parks and Recreation Department <u>Community Support and Grants</u> 2017-19



Community Support and Grants

Executive Summary

The Community Support and Grants program serves Oregon property owners, local governments and organizations, and land managers by assisting them to navigate state and federal laws related to historical and archaeological resources, and by providing matching grants to fund citizen needs. This program is funded with constitutionally-dedicated Lottery Funds, Federal Funds, and Other Funds (such as Oregon ATV funds).

Program Description

Services in the Community Support and Grants program are grouped into four main areas. The first two—recreation grants and heritage grants—support communities and other service providers to provide a range of competitive grants and federal pass-through dollars. Local communities meet criteria, then use the money to directly serve their citizens' needs.

The *all-terrain vehicle* program manages a statewide safety certification service and dispenses funding for education, law enforcement and safety, and riding area improvements on federal, state, county and other public-use lands (these riding areas exist entirely outside the state park system).

The *heritage program* assists private and public entities improve their historic resources, successfully navigate federal and state laws, and tap the expertise of historic and archaeological professionals to protect Oregon's cultural identity. This program manages Oregon's presence in the federal National Register of Historic Places program.

Program Justification and Link to 10-Year Outcome

The *recreation grants* and *heritage grants* programs—a suite of 10 programs funded by federal, Oregon Lottery, recreational vehicle license and other monies—deliver crucial funding to county, regional and city governments. These matching funds are fast, efficient and in strong demand by government jurisdictions hard-pressed to fund services demanded by their constituents. Recreation grants:

- Local Government (Lottery Funds)
- Recreation Trails (Federal Funds)
- County Opportunity (Other Funds a share of recreational vehicle licenses)
- All-Terrain Vehicles (Other Funds gas tax refunds)

Heritage grants:

- Certified Local Government (Federal Funds)
- Heritage (Lottery Funds)
- Historic Cemetery (Lottery Funds)
- Museum (Lottery Funds)
- Preserving Oregon (Lottery Funds)
- Oregon Main Street Revitalization (Other Funds)

Both heritage and recreation programs drive an increasing amount of tourism traffic, producing economic benefits in rural areas. The recreation grants and heritage grants programs fulfill both Healthy Environment and Job strategies:

- Increases access and availability to transit, rail, bicycle, and pedestrian travel; and
- Balances ecological and economic interests to improve the health of watersheds, and fish and wildlife habitat.
- Supports regional solutions and align local, regional, and state economic development priorities.

The *all-terrain vehicle* program is at the forefront of a national effort to improve safety, protect public lands and serve people engaged in a growing outdoor sport. It addresses the overarching goal of the "Healthy Environment" outcome by helping communities and businesses create places where people want to live, work and play, and that Oregon will be proud to pass on to the next generation."

The *heritage program* is a service unique to OPRD, and it serves two main functions. First, it bridges the gap between property owners and the several state and federal requirements which protect historic and archaeological resources. Land owners (public and private) must be careful to protect historically-valuable landscapes, buildings, and prehistoric cultural artifacts, and they need friendly professionals who can assist in finding solutions by interpreting the law. Second, the heritage program helps extend the usable life of historic buildings and downtown districts. The first, best way to reduce resource consumption and prevent urban sprawl is to use existing buildings which have not only stood the test of time but are located where infrastructure already exists. This program directly fulfills the Jobs and Innovation outcome by:

• Supporting regional solutions and align local, regional, and state economic development priorities.

Program Performance

Community Support staff work constantly to assist local communities, and that includes encouraging them to apply for grant opportunities and service programs that may be new to them.

Enabling Legislation/Program Authorization

Under authority of the Federal Historic Preservation Act of 1966 [54 U.S.C. 300101 et seq.] and federal rule [36 CFR Parts 60 and 61], Oregon cooperates with the federal government on a program that encompasses survey, planning, registration activities, grants-in-aid, tax benefits, and federal project review. Oregon also has a parallel program through ORS 358 and ORS 390, and the Community Support program implements a wide range of statutes related to its *heritage program*:

ORS 97.774 (Oregon Commission on Historic Cemeteries)

ORS 358.475 (Special Assessment of Historic Property)

ORS 358.570 (Oregon Heritage Commission)

ORS 358.622 (State Advisory Committee on Historic Preservation)

ORS 358.612 (Authorities of State Historic Preservation Officer)

ORS 358.653 (Preservation of state-owned historic property)

ORS 358.680 (Oregon Property Management Program)

ORS 358.905 (General Archaeology)

ORS 390.235 (Issuance of Archeological Permits)

Executive Order 98-16 (Oregon Historic Trails Advisory Council)

Federal establishment of the *Land and Water Conservation Fund* is found in 16 U.S.C. 460: "providing funds for and authorizing Federal assistance to the States in planning, acquisition, and development of needed land and water areas and facilities".

The federal *Recreation Trails Program* fund is established through the Federal Highways Administration in 23 U.S.C. 104(h): "the [Transportation] Secretary, in consultation with the Secretary of the Interior and the Secretary of Agriculture, shall carry out a program to provide and maintain recreational trails ... the Governor of the State shall designate the State agency or agencies that will be responsible for administering apportionments made to the State."

ORS 390.134 State Parks and Recreation Department Fund; sources; uses; advisory committee; rules; subaccounts. ... 12% of the amount transferred to the State Parks and Recreation Department Fund from the Parks Subaccount shall be used only to carry out the purposes and achievements described in ORS 390.135 (2) and (3) through the awarding of grants to regional or local government entities to acquire property for public parks, natural areas or outdoor recreation areas or to develop or improve public parks, natural areas or outdoor recreation areas ... Forty-five percent of the amount transferred to the State Parks and Recreation Department under ORS 366.512 from the registration of travel trailers, campers and motor homes and under ORS 803.601 from recreational vehicle trip permits must be deposited in a separate subaccount within the fund to be distributed for the acquisition, development, maintenance, care and use of county park and recreation sites.

ORS 390.565 All-Terrain Vehicle Advisory Committee; appointment; term; duties. The All-Terrain Vehicle Advisory Committee is established ... The committee shall ... make recommendations to the State Parks and Recreation Commission ... [and] recommend appropriate safety requirements to protect child operators and riders of off-highway vehicles to the commission ... [and] Advise the State Parks and Recreation Department on the allocation of moneys in the All-Terrain Vehicle Account established by ORS 390.555; and review grant proposals and make recommendations to the commission as to which projects should receive grant funding.

Funding Streams

Community Support and Grants are funded by dedicated and non-dedicated Oregon Lottery funds (for heritage grants and Main Street grants, respectively), Federal Funds (for heritage and recreation grants, see 16 USC and 23 USC references above), and Other Funds (all-terrain vehicle, private donations, and the Oregon Cultural Trust).

Oregon Constitution, Article XV, Section 4a, Use of net proceeds from state lottery for parks and recreation areas: In each biennium the Legislative Assembly shall appropriate all of the moneys in the parks subaccount of the parks and natural resources fund ... to achieve all of the following:

Provide additional public parks, natural areas or outdoor recreational areas to meet the needs of current and future residents of the State of Oregon; Protect natural, cultural, historic and outdoor recreational resources of state or regional significance; Manage public parks, natural areas and outdoor recreation areas to ensure their long-term ecological health and provide for the enjoyment of current and future residents of the State of Oregon; and Provide diverse and equitable opportunities for residents of the State of Oregon to experience nature and participate in outdoor recreational activities in state, regional, local or neighborhood public parks and recreation areas. ... In each biennium the Legislative Assembly shall appropriate no less than twelve percent of the moneys in the parks subaccount for local and regional grants

Significant Proposed Program Changes from 2015-2017

The *heritage grants* program will begin administering the Oregon Main Street Revitalization Grant in the spring of 2017. Authorized in 2015 by HB 3526, the program will offer grants funded by non-dedicated Lottery dollars for acquisition, rehabilitation, and construction within designated historic downtown areas. Program will include grants administration, database, and customer service workloads in *heritage programs*.

Purpose, customers, and source of funding

The *recreation grants* program provides local governments and organizations funds to develop or enhance outdoor recreation facilities, such as parks, trails, campgrounds, and memorials. Funding sources include Federal, State (Lottery), and Other funds (RV registration fees).

The *heritage grants* program provides funds to local governments, organizations, and historic property owners to preserve and restore historic buildings, sites, records, and artifacts so they can benefit their communities. Funding sources include Federal, State (Lottery), and Other funds (private donations, non-dedicated lottery bond revenue, and Oregon Cultural Trust).

The *all-terrain vehicle* program manages a statewide safety certification service and dispenses funding for education, law enforcement and safety, and riding area improvements on federal, state, county and other public-use lands. The program is funded by Other funds, specifically gas tax refunds and ATV registration fees.

The *heritage program* assists private and public entities in preserving and enhancing their historic resources and successfully navigating federal and state laws. Training and assisting local heritage organizations is a major part of this effort. Funding sources include Federal, State (Lottery), and Other funds (private donations and Oregon Cultural Trust funds).

Expenditures by fund type, positions and full-time equivalents

Community Support and Gran	nts:						
	General	Lottery	Other	Federal	Total Funds	Positions	FTE
Heritage Programs		2,770,000	298,530	1,262,988	4,331,518	17	17.00
Heritage Grants		644,868	230,214	786,320	1,661,402		
Land & Water Conservation		0	0	2,899,253	2,899,253		
Recreation Trails Program		0	0	7,114,509	7,114,509		
Natural Heritage Grants		0	0	461,080	461,080		
Local Government Grants		11,215,560	0	0	11,215,560		
RV County Oppurtunity Grants		0	1,569,214	0	1,569,214		
Main Street Grant Program		0	7,611,682	0	7,611,682		
Grant Administration		853,569	574,423	0	1,427,992	5	5.00
ATV Program		0	9,696,163	0	9,696,163	7	7.00
Total	0	15,483,997	19,980,226	12,524,150	47,988,373	29	29.00

Activities, programs, and issues in the program unit base budget

Recreation Grants: General duties include grant administration, assistance and guidance to grant applicants and recipients, project inspections, and processing reimbursement payments for the following grant programs:

- Local Government: Acquire, develop, or upgrade city, county, or regional parks.
- Land and Water Conservation Fund (federal): Acquire, develop, or upgrade outdoor recreation facilities.
- Recreation Trails Program (federal): Acquire, develop, and maintain both motorized and non-motorized trails.
- County Opportunity: Acquire, develop, plan, or upgrade county-owned campgrounds.

- All-Terrain Vehicles: Acquire, develop, or maintain ATV recreational areas, and support local law enforcement and emergency medical services related to ATV activities.
- Veterans and War Memorials: Construct and maintain memorials honoring military veterans.

Heritage Grants: General duties include grant administration, assistance and guidance to grant applicants and recipients, project inspections, and processing reimbursement payments for the following grant programs:

- Certified Local Government (federal): Support city or county historic preservation programs, including historic register designations, building rehabilitation, landmark commission reviews, and public education.
- Heritage: Support a broad range of local history and heritage activities.
- Historic Cemetery: Stabilize and upgrade officially designated historic cemeteries.
- Museum: Support projects related to history museum collections and operations.
- Preserving Oregon: Rehabilitation work on historic buildings and archaeological site documentation.
- Oregon Main Street Revitalization: Acquisition, rehabilitation, and construction in designated downtown areas.

All-Terrain Vehicle Program:

- Issue biennial permits required of all ATVs ridden on public land.
- Manage a statewide safety certification program for ATV riders.
- Coordinate and conduct education and training related to ATV use.

Heritage Program: General duties include administering a variety of programs for historic building and archaeological site preservation, local historical museums, historical societies, and other providers of heritage services and activities.

- Maintain records of all known historic structures and archaeological sites in Oregon.
- Administer the National Register of Historic Places program.
- Issue permits required by state law for archaeological site excavation and testing.
- Coordinate statewide heritage-related commemorations, events, and activities, including the annual Heritage Conference.
- Administer state and federal tax incentive programs for historic building rehabilitation.
- Conduct or oversee surveys to identify historic and archaeological sites throughout the state.
- Provide staff support for several heritage boards: Historic Trails Advisory Council, Commission on Historic Cemeteries, Heritage Commission, and the State Advisory Committee on Historic Preservation.
- Prepare and implement the Historic Preservation Plan and the Heritage Plan (5 year cycle for each).
- Train and assist local heritage partner organizations so they can succeed with their projects and programs.
- Assist government agencies and others in complying with state and federal cultural resource laws and regulations.

Important background for decision makers. Include trends in caseload and workload

All of the programs in Community Support and Grants are on a fairly steady track in terms of caseload and workload. The grant programs and the outreach programs to local partners remain very popular and effective. The grants provide critical funding for local governments, who are especially strapped financially in the current economic climate. The agency's staff expertise is also very valuable to grant recipients and local partners, given that they do not typically have heritage, grant, or recreation specialists on their staffs. Federally funded programs are being watched carefully, given the potential volatility (mostly on the reduction side) in federal funding, but for now they are relatively stable.

Expected results from the 2017-19 budget for the program unit.

Recreation Grants and Heritage Grants:

- Assist communities and other partners in improving the array of parks, outdoor recreation facilities, and heritage offerings throughout the state.
- Develop more streamlined, but still effective, grant administration processes that make it easier for applicants to apply for and manage their grants, and more efficient for staff to administer.
- Maintain a high level of local government participation in the grant programs. The agency's Key Performance Measure #3 has a goal of 50% participation (44% in FY 2014).

ATV Program:

 Promote partnerships with riders and land managers both public and private, clubs and organizations, the OHV industry, which is based on mutual respect and minimizes conflicts among various public land uses. Maintained or improved the number and quality of training and education programs related to ATV activities.

Heritage Program:

- Continued increase in both the number of local heritage partner organizations and their effectiveness in preserving and putting to useful purpose the state's heritage resources.
- Continued increase in the number of historic properties listed in the National Register of Historic Places (approximately 20-25 per year), as reported in the agency's Key Performance Measure #2.
- Improved methods for tracking the economic benefits of heritage-related activities, especially in the areas of heritage tourism and historic downtown revitalization, and actual improvement in those numbers.

Revenue sources and proposed revenue changes

The budget in Community Support and Grants is funded by a mixture of Lottery, Other and Federal funds.

Lottery Funds are used by the Heritage Program, Heritage Grants and the Local Government Grant Program. The Lottery funds are from the Department's constitutionally dedicated share of the Parks and Natural Resource Fund. The constitution requires 12% of the Department's lottery funds be dedicated to the Local Government Grant program. Lottery fund forecasts are provided by the Office of Economic Analysis.

Other Funds are provided by the Department of Transportation (ODOT) for the ATV Program (unrefunded fuel tax), RV registrations for transfer to Oregon Counties, and for the RV County Opportunity Grant Program.

Other funds are deposited in the Oregon Property Management Account primarily from Special Assessment Program fees; the account also contains various donations for historic preservation. The Department forecasts this revenue based on historical information.

Other funds are received from the Cultural Trust of Oregon via the Oregon Business Development Department (Business Oregon). Estimated amounts are provided by the sending agency.

Other funds are deposited in the Oregon Main Street Revitalization Grant Program fund from the sale of lottery backed bonds.

Interest income is earned on funds in the Department's bank account. The Department forecasts this revenue based on historical average earnings.

Federal Funds are used by the following programs:

- State Historic Preservation Office (funds from the National Parks Service)
- Land and Water Conservation Fund (funds from the National Parks Service)
- Recreation Trails Program (funds from Federal Highway Administration)
- Natural Heritage Grants (funds from US Fish and Wildlife Service)

The Department forecasts federal revenue based on historical information and the assumption that the most current federal fiscal year award is representative of future years.

Proposed new laws that apply to the program unit

No new laws are proposed for any of the programs in this unit

Summary of 2017-19 Budget

Oregon Parks and Recreation Department

Community Support and Grants		TOTAL	S			FUND	TYPE		-
	POS	FTE	ALL	General	Lottery	Other	Federal	Nonli	mited
			FUNDS	Fund	Funds	Funds	Funds	Other	Federal
2015-17 LEGISLATIVELY ADOPTED BUDGET	29	29.00	37,025,928		13,860,030	15,744,786	7,421,112		
Emergency Board Actions (through 3/2016)			205,564		136,004	69,560			
2015-17 Legislatively Approved Budget	29	29.00	37,231,492		13,996,034	15,814,346	7,421,112		
Base Budget Adjustments:									
Net Cost of 2015-17 Position Actions:									
Administrative, Biennialized E-Board, Phase-Out			247,572		66,744	109,512	71,316		
Estimated Cost of 2017-19 Merit Increase									
Base Debt Service Adjustment									
Base Nonlimited Adjustment									
Capital Construction Adjustment									
Capital Construction Adjustment									
Subtotal: 2017-19 Base Budget	29	29.00	37,479,064		14,062,778	15,923,858	7,492,428		
Essential Packages:									
Package No. 010									
Vacancy Factor (Increase)/Decrease			(27,568)		(13,784)	(13,784)			
Non-PICS Personal Service Increase/(Decrease)			19,281		10,363	8,194	724		
Subtotal			(8,287)		(3,421)	(5,590)	724		
Package No. 021/022									
021 - Phased-In Programs Excl. One-Time Costs									
022 - Phase-Out Programs and One-Time Costs			(4,168,292)			(2,500,000)	(1,668,292)		
Subtotal			(4,168,292)			(2,500,000)	(1,668,292)		
Package No. 031/032/033									
Cost of Goods & Services Increase/(Decrease)			1,671,504		1,073,772	417,022	180,710		
State Govt Service Charges Increase/(Decrease)									
Subtotal			1,671,504		1,073,772	417,022	180,710		
Package No. 040									
Mandated Caseload Increase/(Decrease)									
Package No. 050									
Fund Shifts									
Package No. 060									
Technical Adjustments									
Subtotal: 2017-19 Current Service Level Budget	29	29.00	34,973,989		15,133,129	13,835,290	6,005,570		
2017-19 Current Service Level - Page 1 Subtotal	29	29.00	34,973,989		15,133,129	13,835,290	6,005,570		
Package No. 070									
Revenue Shortfalls			(1,045,273)			(1,045,273)			
Subtotal: 2017-19 Modified Current Service Level	29	29.00	33,928,716		15,133,129	12,790,017	6,005,570		

Community Support and Grants		TOTAL	S			FUND	TYPE		
	POS	FTE	ALL	General	Lottery	Other	Federal	Nonli	imited
			FUNDS	Fund	Funds	Funds	Funds	Other	Federal
C D 1D 1									
Emergency Board Packages:									
(List ORBITS Package number and title)									
Subtotal Emergency Board Packages									
Policy Packages:									
090 Analyst Adjustments									
091 Statewide Adjustment DAS Chngs									
092 Statewide AG Adjustments									
101 Standard Operational Needs									
102 Honor Grant Award Obligations			9,130,659			2,604,154	6,526,505		
103 Update Camping Rates									
104 Flex Fees in Limited Way to Earn Average Rates									
105 Invest in People Who Serve					460,555	(460,555)			
106 Invest in New & Expanded Parks for Oregonians									
107 Invest to Maintain Parks									
108 Support Salmonberry Trail									
801 LFO Analyst Adjustments			4,617		4,617				
810 Statewide Adjustments			(187,301)		(114,304)	(65,072)	(7,925)		
811 Budget Reconciliation Adjustments (HB 5006)			5,111,682			5,111,682			
812 Vacant Position Elimination									
813 Policy Bills									
Subtotal Policy Packages			14,059,657		350,868	7,190,209	6,518,580		
Total: 2017-19 Budget	29	29.00	47,988,373		15,483,997	19,980,226	12,524,150		
Percent Change From 2015-17 Leg. Approved	0.0%	0.0%	28.9%	0.0%	10.6%	26.3%	68.8%	0.0%	0.0%
r etcent Change From 2013-17 Leg. Approved	0.0%	0.0%	28.9%	0.0%	10.0%	20.3%	00.0%	0.0%	0.0%
Percent Change From Current Service Level Budget	0.0%	0.0%	37.2%	0.0%	2.3%	44.4%	108.5%	0.0%	0.0%

DETAIL OF LOTTERY FUNDS, OTHER FUNDS AND FEDERAL FUNDS REVENUES

		ORBITS		2015-17		·	2017-19	
		Revenue	2013-15	Legislatively	2015-17	Agency	Governor's	Legislatively
Source	Fund	Acct	Actual	Approved	Estimated	Request	Budget	Adopted
Lottery Funds		_						
Interest Earnings	Lot	0605						
Transfers-In								
Intrafund	Lot	1010		136.004				
From Dept. Adminst Serv (Dedicated Lottery - Measure 76)	Lot	1107	12,756,383	14,346,449		15,593,684	15,472,638	15,760,297
From Dept. Adminst Serv (Non-Dedicated Lottery - Non-Measure 76)	Lot	1107	12,100,000	11,010,110		10,000,001	10, 17 2,000	10,100,201
From Department of Forestry	Lot	1107						
Transfers-Out								
Intrafund	Lot	2010						
Administrative Services	Lot	2107						
Dept. of Forestry	Lot	2629						
To Oregon Department of Transportation	Lot	2730	(20,000)					
To Oregon Department of Transportation	LOI	2/30	(20,000)					
Total Lottery Funds	Lot		12,736,383	14,482,453	-	15,593,684	15,472,638	15,760,297
Other Funds (Limited)								
Park User Fees	Oth	0255	320,798	295,804		588,420	588,420	574,423
Other Nonbusiness Lic & Fees	Oth	0210	1,582,043	1,560,569	1,587,696	1,531,121	1,531,121	1,531,121
Charges for Services	Oth	0410	19,431					
Rents and Royalties	Oth	0510						
Interest Earnings	Oth	0605	64,740	71,195	78,946	72,152	72,152	72,152
Sales Income	Oth	0705						
Donations	Oth	0905	65,534	-				
Grants (Non-Fed)	Oth	0910						
Other Revenues	Oth	0975	86,148	556,627	150,000	189,859	189,859	188,530
Lottery Bonds Proceeds	Oth	0565		2,500,000	2,500,000	·		5,111,682
Transfers-In								
Intrafund	Oth	1010		17,882				
From Dept. Adminst Serv	Oth	1107		·				
Oregon Military Department	Oth	1248						
From Marine Board	Oth	1250						
Oregon Dept of Energy	Oth	1330						
OR Business Development	Oth	1123	203,072	250,000	250,000	260,000	260,000	260,000
From Oregon Dept of State Lands	Oth	1141	,	,	,	, -	,	,
From Oregon Department of Forestry	Oth	1629						
From Oregon Department of Transportation	Oth	1730	22,965,559	24,005,982	12,656,664	25,336,299	25,336,299	25,336,299
From Dept of Fish/Wildlife	Oth	1635						

DETAIL OF LOTTERY FUNDS, OTHER FUNDS AND FEDERAL FUNDS REVENUES

		ORBITS		2015-17			2017-19	
		Revenue	2013-15	Legislatively	2015-17	Agency	Governor's	Legislatively
Source	Fund		Actual	Approved	Estimated	Request	Budget	Adopted
							J	
Transfers-Out								
Intrafund	Oth	2010						
To Counties	Oth	2080	(11,403,841)	(12,695,384)		(13,475,069)	(13,475,069)	(13,475,069)
To Oregon Department of Transportation	Oth	2730	(551,206)	(546,000)	(552,865)	(538,928)	(538,928)	(538,928)
To OR Business Development	Oth	2123						
To Dept. of Agriculture	Oth	2603						
To Dept. of Forestry	Oth	2629	(1,179,357)	(1,187,543)	(1,187,543)	(1,111,531)	(1,111,531)	(1,111,531)
To Oregon State Police	Oth	2257	(557,033)	(559,760)	(559,760)	(567,353)	(567,353)	(567,353)
Total Other Funds	Oth		11,615,888	14,269,372	14,923,138	12,284,970	12,284,970	17,381,326
Federal Funds (Limited)								
Federal Funds	Fed	0995	7,343,493	7,421,112	8,068,690	12,532,075	12,532,075	12,524,150
Oregon Department of Transportation	Fed	1730						
Oregon Military Dept	Fed	1248						
Total Federal Funds - Limited	Fed		7,343,493	7,421,112	8,068,690	12,532,075	12,532,075	12,524,150
TOTAL LIMITED			31,695,764	36,172,937	22,991,828	40,410,729	40,289,683	45,665,773
Lottery, Other, and Federal Funds			31,695,764	36,172,937	22,991,828	40,410,729	40,289,683	45,665,773

Community Support and Grants

010 Non-PICS Psnl Svc / Vacancy Factor

Package Description

This package includes standard inflation of 3.7% on non PICS generated accounts unless otherwise described below:

- Mass Transit adjustment to .6% of subject salary and wages.
- Pension Obligation Bonds amount required for payment of bonds as calculated by the Department of Administrative Services (DAS).
- Vacancy Savings an amount calculated based on the previous biennium's turnover rate.

	ESS	ENTL	AL AN	ND POL	ICY P	ACKA	GE FI	SCAL]	IMPAC ⁷	SUMM	ARY		
D 1 N	010 N DIGG D 10	7.7	F .							2400 500 10 0	0.00000		
Package No.	010 Non-PICS Psnl S	Svc/ Vacan	cy Factor							53400-500-10-00		0.040	
PERSONAL S	FRVICES									Community Su	pport and Gr	ants	
Classification		# of			Avg.	Avg.	Avg.					OF	All
No.	Classification Name	Pos.	FTE	Base Rate	Step	Salary	OPE	GF	LF	OF	FF	(Non-Ltd.)	Funds
				Temporary A	nnointme	nts			759	12			771
				Overtime Pay					142	177	29		348
				Public Emplo		e Cont			27	34	6		67
				Pension Bon					8,096	7,436	687		16,219
				Social Secur	ity Taxes				69	14	2		85
				Mass Transi	it Tax				1,270	521			1,791
	i e		1	Vacancy Sav	ings				(13,784)	(13,784)			(27,568)
Total Persona	 Services							_	(3,421)	(5,590)	724	_	(8,287)
104411015014	Ser nees								(0,121)	(0,000)			(0,207)
SERVICES AN	ID SUPPLIES												
Total Service	s and Supplies							-	-	-		-	_
CAPITAL OU	TLAY												
Total Capital	Outlay							-	-	-	-	-	-
SPECIAL PAY	MENTS												
LCIIIII I	110												
Total Special	Payments							-	-	-	-	-	-
TOTAL REQ	UESTS								(\$3,421)	(\$5,590)	\$724	\$0	(\$8,287)
	TIONS/FTE			Pos		FTE							

Community Support and Grants

022 Phase out Program and One time Costs

Package Description

This package phases out limitation related to grant program funds carried over to pay awarded grants not yet fully paid out (Institute of Museum and Library Science, Native American Graves Protection and Repatriation Act, Land and Water Conservation Fund, Recreation Trails Program, Maritime Grants). In addition, phases out limitation associated with bond proceeds for the Main Street grant program.

	E	SSEN	TIAL	AND PO	DLICY	PACE	KAGE]	FISCA	L IMPA(CT SUMM	ARY		
Package No.	022 Phase-out Pgm &	2- On a time	Coata							63400-500-10-00-	00000		
rackage No.	022 Filase-out Fgill 8	X OHE-UIII	COSIS							Community Supp			
PERSONAL	SERVICES									, , , , , , , , , , , , , , , , , , ,			
Classification	n Group by Classification Name	# of Pos.	FTE	Base Rate	Avg.	Avg. Salary	Avg. OPE	GF	LF	OF	FF	OF (Non-Ltd.)	All Funds
NO.	Classification Name	Pos.	FIE	base Rate	Step	Salary	UPE	Gr	LF	Or	ГГ	(Non-Liu.)	runus
Total Person	nal Services							-	-	-	-	-	-
SERVICES A	ND SUPPLIES												
4575	Agency Program Relate	ed S and S	5								(55,000)		(55,000)
Total Service	ces and Supplies							-	-	-	(55,000)	-	(55,000)
CAPITALO	UTLAY												
Total Capita	al Outlay							-	-	-	-	-	-
SPECIAL PA	YMENTS												
6015	Dist to Cities										(721,753)		(721,753)
6020	Dist to Counties										(821,114)		(821,114)
6025	Dist to Other Gov Unit Dist to Non-Gov Units									(2,500,000)	(70,425)		(2,500,000)
Total Specia								-		(2,500,000)	(1,613,292)		(4,113,292)
									* ^				
TOTAL POS	QUESTS SITIONS/FTE			Pos		FTE		-	\$0	(\$2,500,000)	(\$1,668,292)	\$0	(\$4,168,292)
TOTALPOS	DITIONS/FIE			rus		FIE							

Community Support and Grants

031 Standard Inflation Adjustments

Package Description

This package includes standard inflation of 3.7% for all Services and Supplies, Capital Outlay and Special Payments unless otherwise described below. In addition, Professional Services accounts are granted 4.1% inflation.

	ESSE	ENTL	AL AN	ND POL	ICY P	ACKA	GE FI	SCAL	IMPAC'	Г SUMIV	IARY		
Package No.	031 Standard Inflation									63400-500-10- Community St		ants	
PERSONAL S	ERVICES										11		
Classification No.	Group by Classification Name	# of Pos.	FTE	Base Rate	Avg. Step	Avg. Salary	Avg. OPE	GF	LF	OF	FF	OF (Non-Ltd.)	All Funds
					210	~						(
Total Persona	al Convince							_	_	_			_
Total Fersona	ii Sei vices								-	-	-	-	-
SERVICES AN	ND SUPPLIES												
4100	Instate Travel								249	3,617	2,114		5,980
4125	Out of State Travel								42		713		755
4150	Employee Training								168	1,828	837		2,833
4175	Office Expenses								237	3,372	2,318		5,927
4200	Telecommunications									494	120		614
4250	Data Processing									20	796		816
4275	Publicity and Publication	S							129	2,033	241		2,403
4300	Professional Services								94	29,597	12,203		41,894
4315	IT Professional Services									19,541			19,541
4375	Employee Recruitment an	id Devel	ор							43	298	-	341
4400	Dues and Subscriptions										36	-	36
4425	Facilities Rental and Taxe	es							22	010	524	<u> </u>	524
4450	Fuels and Utilities								33	918	66		1,017
4475	Facilities Maintenance	G 1.0							1 227	225	827		1,052
4575 4650	Agency Program Related Other Services and Supp								1,237 893	30,228 4,643	40,056 206	-	71,521 5,742
4700	Expendable Prop 250 - 50								47	72	934		1,053
Total Service	es and Supplies							-	3,129	96,631	62,289	-	162,049
CAPITALOU	TLAY												
Total Capital	Outlos							_	_	-		_	
Total Capital	Outlay							_	-	-	-	-	-
SPECIAL PAY	YMENTS												
BI BOILIBITI	TIVIE (ID									I			
6015	Dist to Cities								139,469	4,155	50,624		194,248
6020	Dist to Counties								156,500	67,662	47,334		271,496
6025	Dist to Other Gov Unit								92,541	227,769	18,532		338,842
6030	Dist to Non-Gov Units								10,542	20,805	249		31,596
6035	Dist to Individuals										1,682		1,682
Total Special	Payments							-	399,052	320,391	118,421	-	837,864
TOTAL REQ	DUFSTS							_	\$402,181	\$417,022	\$180,710	\$0	\$999,913
TOTAL POS				Pos		FTE			Ψ.υ	Ψ-1/90 22	Ψ200,110	Ψ0	49-10
101712105	1101.071112			2 00									
L													

Community Support and Grants

032 Above Standard Inflation

Package Description

Ballot Measure 76, approved by Oregon voters, requires that 12% of OPRD's share of Lottery funds are given out as grants to local governments. In order to comply, an increase above standard inflation is included in this package.

	ESSI	ENTL	AL Al	ND POL	ICY P	ACKA	GE FI	SCAL	IMPAC'	ΓSUMN	IARY			
Package No.	032 Above Standard I	nflation								63400-500-10-00-00000 Community Support and Grants				
PERSONAL SI	ERVICES							<u> </u>						
Classification No.	Group by Classification Name	# of Pos.	FTE	Base Rate	Avg. Step	Avg. Salary	Avg. OPE	GF	LF	OF	FF	OF (Non-Ltd.)	All Funds	
Total Persona	l Services							-	-	-	-	-	-	
SERVICES AN	ID SUPPLIES													
4300 4315	Professional Services IT Professional Services												- - -	
	s and Supplies							-	-	-	-	-	-	
CAPITAL OU	TLAY													
Total Capital	Outlay							-	-	-	-	-	-	
SPECIAL PAY	MENTS													
6015 6020	Dist to Cities Dist to Counties								239,422 277,972				239,422 277,972	
6025	Dist to Other Gov Unit								154,197				154,197	
Total Special Payments				-	671,591	-	-	-	671,591					
TOTAL REQ	UESTS							-	\$671,591	\$0	\$0	\$0	\$671,591	
TOTAL POSI				Pos		FTE							,	

Community Support and Grants

070 Revenue Shortfalls

Package Description

The purpose of this package is to reduce Other Fund expenditures to match available revenues while maintaining an appropriate ending balance.

How Achieved:

While the ATV program is projected to have an increase over last biennium in the fuels tax, other revenues are flat or declining; the beginning balance is lower than in previous biennia. Expenditures continue to increase due to inflation and the cost of staff.

Reductions are necessary to keep expenditures matched up with available revenues and to maintain an appropriate ending cash balance. Services and Supplies were reduced as were the transfers to the Oregon State Police and the Department of Forestry. Both agencies are aware of the reduced transfer amount.

Staffing Impact:

None.

Quantifying Results:

While this action runs counter to the agency's mission to provide quality experiences for Oregonians and other visitors to the Department's recreation and heritages sites and those of our partner's statewide, it will provide a level of financial security to the program.

Revenue Source:

<\$1,045,273> Other Funds (ATV).

ESSENTIAL AND POLICY PACKAGE FISCAL IMPACT SUMMARY													
	050 5 61 0	11								52400 500 40	00.0000		
Package No.	070 Revenue Shortfa	<u>llls</u>								63400-500-10-			
PERSONAL S	EDVICES									Community S	upport and G	rants	
TERSONALS	ERVICES			T						1			
Classification	Group by	# of			Avg.	Avg.	Avg.					OF	All
No.	Classification Name	Pos.	FTE	Base Rate	Step	Salary	OPE	GF	LF	OF	FF	(Non-Ltd.)	Funds
Total Persona	al Services							-	-	-	-	-	-
SERVICES AN	ND SUPPLIES												
4200	Telecommunications									(8,037)			(8,037)
4200	Data Processing									(529)			(529)
4300	Professional Services									(500,527)			(500,527)
4315	IT Professional Service	es.								(296,216)			(296,216)
4375	Employee Recruitment		elop							(1,199)			(1,199)
4475	Facilities Maintenance									(6,307)			(6,307)
4575	Agency Program Relate		S							(232,458)			(232,458)
Total Services and Supplies							-	-	(1,045,273)	-	-	(1,045,273)	
G. DVT. I CV													
CAPITALOU	TLAY												
Total Capital	Outlay							-	-	_	-	_	
SPECIAL PAY	YMENTS												
6015	Dist to Cities								-				
6020	Dist to Cities Dist to Counties												
6025	Dist to Other Gov Unit								-				
Total Special	Payments							_		_		_	
Total Special	i i ajiikiito							<u> </u>		-			-
TOTAL REQUESTS							-	\$0	(\$1,045,273)	\$0	\$0	(\$1,045,273)	
TOTAL POS				Pos		FTE			·				

Community Support and Grants

090 Analyst Adjustments

Package Description

The purpose of this package is to adjust for the increase in the Lottery Forecast between the September and November 2016 forecasts.

How Achieved:

The Special Payments budget is increased to equal 12% of OPRD's constitutionally dedicated Lottery Funds. The budget had been reduced to adjust for the decrease in the Lottery forecast between June and September 2016.

Staffing Impact:

None.

Quantifying Results:

With this action, the agency will be able to grant additional funds to local governments to enhance the park experience for Oregonians.

Revenue Source:

\$0 Lottery Funds (Local Government Grant Program).

This Package was not approved as part of the Legislatively Adopted Budget.

Community Support and Grants

102 Honor Grant Award Obligations

Package Description

Purpose:

The purpose of this package is to request additional federal and other fund limitation for the Land and Water Conservation Fund, Recreation Trails Program, County Opportunity Grant program, Oregon Main Street Grant program and Maritime Grant program.

How Achieved:

As the program administrator, the Department awards grants to various applicants for heritage preservation, acquisition, development and maintenance of park properties and trails. Once grantees spend the funds, OPRD provides reimbursement. However, the Department has little control over when reimbursement is requested by the grantee.

In the case of the Maritime grant program, applicants apply directly to the federal program and if grants are awarded, OPRD becomes the entity to receive and pass along the funds. Once again, OPRD has little control of when the grantee spends the funds and requests reimbursement.

This request provides limitation to allow payment of already awarded grants; these grants would have been awarded during the 2015-17 biennium.

Staffing Impact:

None.

Quantifying Results:

This package will result in smooth payment of reimbursement requests from those entities awarded grants. Grantees that are slow to seek reimbursement will be paid timely as will those grantees that immediately accomplish their projects and seek reimbursement.

Revenue Source:

\$2,604,154 Other Funds (\$2,500,000 Main Street, \$104,154 County Opportunity), \$6,526,505 Federal Funds (\$84,165 Maritime, \$1,449,078 Land and Water, \$4,993,262 Recreation Trails)

22 Honor Grant Awa	rd Obliga	tions_										
									63400-500-10-00-0			
oup by									Community Supp	ort and Grants		
assification Name	# of Pos.	FTE	Base Rate	Avg. Step	Avg. Salary	Avg. OPE	GF	LF	OF	FF	OF (Non-Ltd.)	All Funds
ervices							-	-	-	-	-	-
SUPPLIES												
nd Supplies							-	-	-	-	-	-
AY												
itlay							-	-	-	-	-	-
ENTS												
ist to Cities									104.154	3,013,727		3,013,727
ist to Other Gov Unit									2,500,000			3,532,767 2,500,000
									2 (04 174	·		84,165
yments							-	-	2,004,154	0,520,505	-	9,130,659
STS DNS/FTE			Pos		FTE		-	\$0	\$2,604,154	\$6,526,505	\$0	\$9,130,659
	supplies AY tlay ENTS st to Cities st to Counties st to Other Gov Unit st to Non-Gov Units yments	SUPPLIES and Supplies AY tlay ENTS st to Cities st to Counties st to Other Gov Unit st to Non-Gov Units yments	SUPPLIES and Supplies AY tlay ENTS st to Cities st to Counties st to Other Gov Unit st to Non-Gov Units yments STS	SUPPLIES and Supplies AY tlay ENTS st to Cities st to Counties st to Other Gov Unit st to Non-Gov Units yments STS	SUPPLIES and Supplies AY tlay ENTS st to Cities st to Counties st to Other Gov Unit st to Non-Gov Units yments STS	SUPPLIES Ind Supplies AY Itlay ENTS St to Cities st to Counties st to Other Gov Unit st to Non-Gov Units STS	SUPPLIES Ind Supplies AY Itlay SINTS SI to Cities st to Counties st to Other Gov Unit st to Non-Gov Units STS	SUPPLIES and Supplies tlay tlay st to Cities st to Counties st to Other Gov Unit st to Non-Gov Units yments - STS -	SUPPLIES and Supplies AY tlay ENTS st to Cities st to Counties st to Other Gov Unit st to Non-Gov Units yments STS - \$0	SUPPLIES and Supplies	SUPPLIES and Supplies	SUPPLIES AY At thay

Community Support and Grants

105 Invest in People Who Serve

Package Description

Purpose:

The purpose of this package is to maintain staffing to support the operation of the Oregon's heritage system.

How Achieved:

There are two permanent positions in this program unit that provide necessary services that are budgeted as "Other Funds". Below is a brief description of what the two positions provide:

- 1. Provides administration, board training delivery, technical assistance, and other preservation services to downtowns participating in the Oregon Main Street revitalization approach.
- 2. Provides environmental compliance review, agreement development, archeological permitting, and GIS mapping services to state and federal agencies and local governments.

Historically these positions have actually been paid with federal funds, lottery funds and various funds from other agencies. Currently, there are no "Other Funds" available to fund these positions. This package would change the budgeted funding from "Other" to "Lottery" funds.

Staffing Impact:

Change funding only on 1 Natural Resource Specialist 3 position (permanent full time) and on 1 Program Analyst 3 position (permanent full time) from Other to Lottery Funds.

Quantifying Results:

Maintaining staffing will support the agency's mission of providing quality park experiences for Oregonians and other visitors to the Department's recreation and heritage sites.

Revenue	Source:
---------	---------

\$460,555 Lottery Funds, \$<460,555> Other Funds

	ESS	ENTI	AL A	ND POL	ICY P	ACKA	GE FI	SCAL	IMPAC'	T SUMM	IARY		
Package No.	105 Invest in People	Who Som	110							63400-500-10-0	00 00000		
I ackage Ivo.	105 invest in reopie	W IIO SCIV	<u>ve</u>							Community Su		ants	
PERSONAL SI	ERVICES												
Classification		# of	EXEC	D D-4-	Avg.	Avg.	Avg. OPE	CE	IE	OF	EE	OF	All
No.	Classification Name	Pos.	FTE	Base Rate	Step	Salary	OPE	GF	LF	OF	FF	(Non-Ltd.)	Funds
				Salaries & W	Vages				326,016	(326,016)			-
				Empl Rel Bd	-	nts			114	(114)			-
				Public Emple	oyees Retir	e Cont			42,675	(42,675)			-
				Social Secur					24,940	(24,940)			-
				Workers Co		ments			138	(138)			-
				Flexible Ben	efits				66,672	(66,672)			-
T / 1 D	10								450	(450)			
Total Persona	l Services							-	460,555	(460,555)	-	-	-
SERVICES AN	ID SUPPLIES												
Total Service	s and Supplies							-	-	-	-	-	-
CAPITAL OU	TIAV												
CAFITALOU	ILAI												
Total Capital	Outlay							-	-	-	-	-	-
SPECIAL PAY	MENTS												
Total Special	Payments							-	-	-	-	-	-
TOTAL REQ	UESTS								\$460,555	(\$460,555)	\$0	\$0	\$0
TOTAL DOSI	TIONS/FTE			Pos		FTE							

Community Support and Grants

801 LFO Analyst Adjustments

Package Description

Purpose:

The purpose of this package is to adjust for the increase in the Lottery Forecast between the June 2016 and May 2017 forecasts.

How Achieved:

The Special Payments budget is increased to equal 12% of OPRD's constitutionally dedicated Lottery Funds based on the May 2017 Lottery forecast.

Staffing Impact:

None.

Quantifying Results:

With this action, the agency will be able to grant additional funds to local governments to enhance the park experience for Oregonians.

Revenue Source:

\$4,617 Lottery Funds

	ESS	ENTL	AL AN	ND POL	ICY P	ACKA	GE FI	SCAL	IMPAC	T SUMN	IARY		
Package No.	801 LFO Analyst Ad	justments								63400-500-10-0 Community Su		ants	
PERSONAL S	ERVICES												
Classification No.	Group by Classification Name	# of Pos.	FTE	Base Rate	Avg. Step	Avg. Salary	Avg. OPE	GF	LF	OF	FF	OF (Non-Ltd.)	All Funds
Total Persona	al Services							-	-	-	-	-	-
SERVICES AN	ND SUPPLIES												
Total Service	es and Supplies							-	-	-	-	-	-
CAPITALOU	TLAY												
Total Capital	Outlay							-	-	-	-	-	-
SPECIAL PAY	YMENTS												
6015 6020	Dist to Cities Dist to Counties								1,646 1,911				
6025	Dist to Other Gov Unit								1,060				
Total Special								-	4,617	-	-	-	-
TOTAL REQ				D.		EVEE		-	\$4,617	\$0	\$0	\$0	\$0
TOTAL POSI	ITIONS/FTE			Pos		FTE							

Community Support and Grants

810 Statewide Adjustment

Package Description

Purpose:

The purpose of this package is to account for statewide adjustments.

How Achieved:

The cost containment bill reduced in state and out of state travel budgets by 10%. In addition, the budget was reduced by 4.65% of salaries for a legislatively mandated "hiring slowdown"; in essence, this is an increase in the agency's projected vacancy saving.

Staffing Impact:

None.

Quantifying Results:

With reductions to travel, more funding is available for operating the state park system or to accumulate in the Department's ending cash balance.

Revenue Source:

<\$114,304> Lottery Funds, <\$65,072> Other Funds, <\$7,925> Federal Funds

	ESS	ENTL	AL Al	ND POL	ICY P	ACKA	GE FI	SCAL	IMPAC'	T SUMM	IARY		
Package No. PERSONAL SI	810 Statewide Adjus	tments_								63400-500-10- Community Su		ants	
Classification No.		# of Pos.	FTE	Base Rate	Avg. Step	Avg. Salary	Avg. OPE	GF	LF	OF	FF	OF (Non-Ltd.)	All Funds
				Vacancy Sav	vings				(113,490)	(54,934)			(168,424)
Total Persona	l Services							-	(113,490)	(54,934)	-	-	(168,424)
SERVICES AN	D SUPPLIES												
4100 4125	Instate Travel Out of State Travel								(697) (117)	(10,138)	(5,927) (1,998)		(16,762) (2,115)
Total Service	s and Supplies							-	(814)	(10,138)	(7,925)	-	(18,877)
CAPITAL OU'	ΓLΑΥ												
Total Capital	Outlay							-	-	-	-	-	-
SPECIAL PAY	MENTS												
Total Special	Payments							-	-	-	-	-	-
TOTAL REQ	UESTS							-	(\$114,304)	(\$65,072)	(\$7,925)	\$0	(\$187,301)
TOTAL POSI				Pos		FTE			. , ,	· / /	, - ,		. , , ,

Community Support and Grants

811 Budget Reconciliation Adjustments (HB 5006)

Package Description

Purpose:

The purpose of this package is to adjust the budget for items not previously included in the original budget bill.

How Achieved:

This package includes limitation for bond proceeds for the Main Street Program. This program was started during the 2 15-17 biennium and these additional fund will extend the program into the 2019-21 biennium.

Staffing Impact:

None.

Quantifying Results:

This action supports the agency's mission of providing support to the Department's partners statewide in preservation of heritage sites.

Revenue Source:

\$5,111,682 Other Funds (Bond Proceeds)

	ESS	ENTL	AL AN	ND POL	ICY P	ACKA	GE FI	SCAL	IMPAC	T SUMN	IARY		
Package No.	811 Budget Reconcil	iation Adj	ustments	(HB5006)						63400-500-10-			
										Community S	upport and Gr	ants	
PERSONAL S	ERVICES					T						1	
Classification	Group by	# of			Avg.	Avg.	Avg.					OF	All
No.	Classification Name	Pos.	FTE	Base Rate	Step	Salary	OPE	GF	LF	OF	FF	(Non-Ltd.)	Funds
					<u> </u>								
Total Persona	l Services							-	-	-	-	-	-
CEDATOEC AN	ID GLIDDI IEG												
SERVICES AN	ID SUPPLIES					1		<u> </u>					
4625	Other COI Costs									111,682			111,682
4023	other cor costs									111,002			111,002
Total Service	s and Supplies							-	-	111,682	-	-	111,682
CAPITAL OU	TLAY												
T . 1 C . 1 . 1	0.4												
Total Capital	Outlay							-	-	-	-	-	•
SPECIAL PAY	MENTS												
DI ECIALTA I	IVILATIO												
6025	Dist to Other Gov Unit									5,000,000			5,000,000
										, , ,			, , , , , , , , , , , , , , , , , , , ,
Total Special	Payments							-	-	5,000,000	-	-	5,000,000
TOTAL REQ	UESTS							-	\$0	\$5,111,682	\$0	\$0	\$5,111,682
TOTAL POSI				Pos		FTE			Ψ.	1 - 7 7 - 0 -	Ψ.	7.0	,,

	Budget Narrative
2017-19 Legislatively Adopted Budget	Page E-38

DETAIL OF LOTTERY FUNDS, OTHER FUNDS, AND FEDERAL FUNDS REVENUE

Parks & Recreation Dept 2017-19 Biennium

Agency Number: 63400 Cross Reference Number: 63400-500-10-00-00000

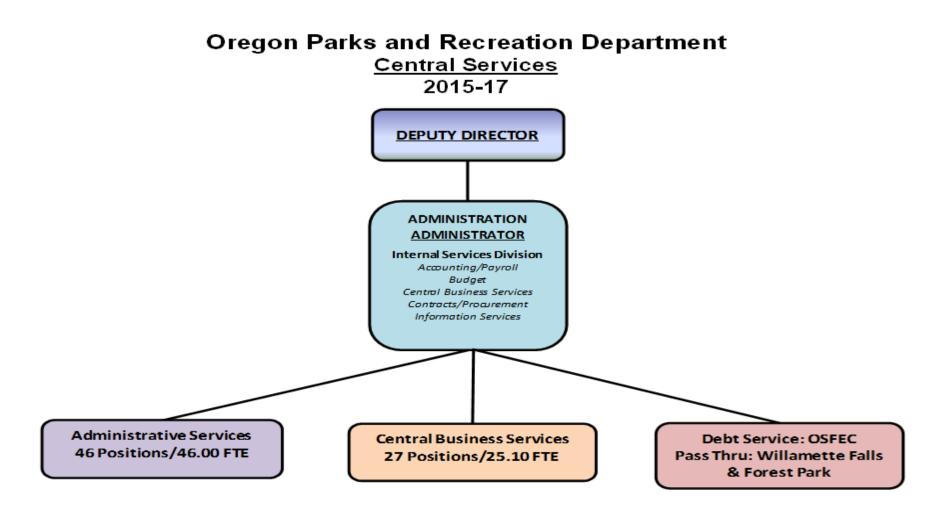
2017-19 Biennium Source	2013-15 Actuals	2015-17 Leg Adopted Budget	2015-17 Leg Approved Budget	2017-19 Agency Request Budget	2017-19 Governor's Budget	2017-19 Leg Adopted Budget
Lottery Funds			136,004		-	-
Transfer In - Intrafund	-	-	14,346,449	15,593,684	15,472,638	15,760,297
Tsfr From Administrative Svcs	12,756,383	13,848,543	14,340,449	10,000,001	-	-
Tsfr To Transportation, Dept	(20,000)	<u>-</u>		\$15,593,684	\$15,472,638	\$15,760,297
Total Lottery Funds	\$12,736,383	\$13,848,543	\$14,482,453	\$15,595,004	ψ10, 11 <u>2,000</u>	, , , , , , , , , , , , , , , , , , ,
Other Funds			4 500 500	1,531,121	1,531,121	1,531,121
Non-business Lic. and Fees	1,582,043	1,560,569	1,560,569	588,420	,	574,423
Park User Fees	320,798	295,804	295,804	366,420	-	-
Charges for Services	19,431	-		-	_	5,111,682
Lottery Bonds	-	2,500,000	2,500,000	70 150	72,152	
Interest Income	64,740	71,195	71,195	72,152	. , , , , ,	-
Donations	65,534	-		400.050	189,859	188,530
Other Revenues	86,148	556,627		189,859	100,000	
Transfer In - Intrafund	-	-	17,882	200.000	260,000	260,000
Tsfr From OR Business Development	203,072	250,000		260,000	·	
Tsfr From Transportation, Dept	22,965,559			25,336,299		
Transfer to Counties	(11,403,841)			(13,475,069)		·
Tsfr To Police, Dept of State	(557,033)				·	`
Tsfr To Forestry, Dept of	(1,179,357)				,	,
Tsfr To Transportation, Dept	(551,206)	(546,000			<u></u>	
Total Other Funds	\$11,615,888	\$14,251,490	\$14,269,372	\$12,284,970	312,204,370	, 411,001,020
Federal Funds			7,421,112	12,532,07	5 12,532,075	12,524,150
Federal Funds	7,343,493			<u> </u>		
Total Federal Funds	\$7,343,493	\$7,421,112	\$7,421,112	\$12,532,07	5 \$12,532,613	, 4.2,02.1,10

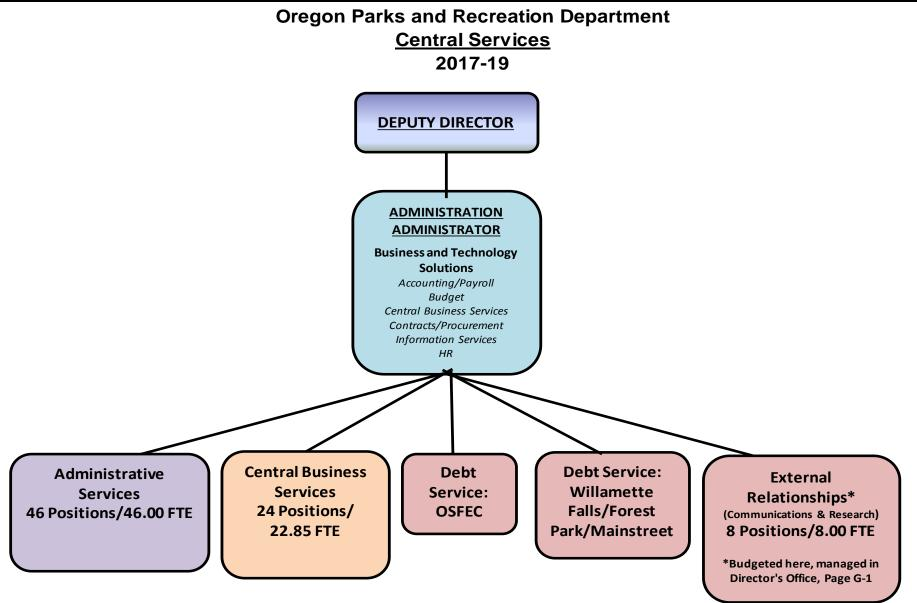
Agency Request 2017-19 Biennium _ Governor's Budget

Legislatively Adopted
Detail of LF, OF, and FF Revenues - BPR012

Central Services

Program Description





Central Services

Executive Summary

The Central Services program provides the legally-necessary administrative support—budgeting, accounting, contracting, human resources, information technology—so all other agency programs can serve their constituents efficiently, accurately and effectively. This program is funded with revenue from park visitors and constitutionally-dedicated Lottery Funds.

Program Description

Many aspects of the Oregon Parks and Recreation Department are decentralized to allow each of the agency's public services to tailor itself to the needs of its customers, but every unit needs a basic set of professional support functions. The Central Services program includes this core back-office support: accounting and payroll, budget, contracts and procurement, human resources, and information technology services. The Central Services program's direct customers are OPRD employees, other state agencies, and the Legislature. The Central Services budget includes the department Communications and Research Division and Human Resources, though these services are managed by the Director's Office. A more complete description of these functions is included in the Director's Office section of this document. Costs are driven by the labor market, inflation and the increased expense of complying with laws related to privacy and data security.

Administrative practices required by state and federal law generally fall into this program, including record management, performance measurements, and purchasing practices, including the SPOTS program.

Program Justification and Link to 10-Year Outcome

The root purpose of these Central Services is to improve the effectiveness and efficiency of OPRD's other functions (Direct Services, Park Development Exposition Center, Director's Office, and Community Support and Grants). In conjunction with the Director's office, Central Services is home to key professional staff responsible for four 10-Year Outcomes:

- 1. Invest in **Operational Efficiency** Initiatives
- 2. Develop Flexible Service Delivery Models
- 3. Enhance Overall **Online Service** Delivery
- 4. **Measure Performance** with State Agency Scorecards

Program Performance

Central support services make it possible for staff to serve their customers in a timely, efficient, helpful manner. This program also directly serves the bulk of OPRD's constituents by operating key information and reservation functions. More than 90% of agency customers continue to rate their service experience as "Good" or "Excellent":

Central services also provides key training and orientation to the Oregon State Parks and Recreation Commission on budget, ethics, and other best practices. The Commission has sustained a perfect record, meeting 100% of recommended Oregon best practices since it began measuring this performance measure in 2007.

Enabling Legislation/Program Authorization

ORS 390.131 Duties of director: The State Parks and Recreation Director is the executive head of the State Parks and Recreation Department and shall ... Be responsible to the State Parks and Recreation Commission for administration and enforcement of the duties, functions and powers imposed by law upon the commission and the department ... [and] Establish such administrative divisions as are necessary to carry out properly the commission's functions and activities.

Funding Streams

The Central Services is funded by a roughly equal split of dedicated Lottery Funds and Other Funds (primarily revenue from park visitors).

Oregon Constitution, Article XV, Section 4a, Use of net proceeds from state lottery for parks and recreation areas: In each biennium the Legislative Assembly shall appropriate all of the moneys in the parks subaccount of the parks and natural resources fund ... to achieve all of the following:

- Provide additional public parks, natural areas or outdoor recreational areas to meet the needs of current and future residents of the State of Oregon;
- Protect natural, cultural, historic and outdoor recreational resources of state or regional significance;
- Manage public parks, natural areas and outdoor recreation areas to ensure their long-term ecological health and provide for the enjoyment of current and future residents of the State of Oregon;
- Provide diverse and equitable opportunities for residents of the State of Oregon to experience nature and participate in outdoor recreational activities in state, regional, local or neighborhood public parks and recreation areas.

Significant Proposed Program Changes from 2015-17

None.

Purpose, customers, and source of funding

The purpose of the Central Services program is to provide the administrative functions and support to operate and maintain the parks system. The Central Services program customers are agency staff, partners/stakeholders and other agencies. The funding for the Central Services program comes from Park User Fees (Other Funds) and Parks and Natural Resources Funds (Lottery).

Expenditures by fund type, positions and full-time equivalents

Central Services:							
	General	Lottery	Other	Federal	Total Funds	Positions	FTE
Administrative Services		9,263,299	9,795,826	0	19,059,125	46	46.00
External Relationships		1,549,205	1,643,030	0	3,192,235	8	8.00
Business Services		3,172,728	3,354,292	0	6,527,020	24	22.85
Debt Service - OSFEC		834,165	0	0	834,165		
Debt Service - Willamette Falls		1,318,425	0	0	1,318,425		
Total	0	16,137,822	14,793,148	0	30,930,970	78	76.85

Activities, programs, and issues in the program unit base budget

The Central Services Program consists of the following agency-wide programs: Accounting, Budget, Payroll, Human Resources, Contracts and Procurement, Information Services, Safety and Risk; Debt Service and the Internal Services Administrator who oversees the program activities, provides oversight and direction for the agency-wide, centralized business functions. OPRD is highly decentralized. Administration coordinates and maintains various Department-wide programs including, record management, performance measurements, and purchasing practices, including the SPOTS program. This program budgets for Communications and Research Division and Human Resources/Safety and Risk, but those functions are managed by the Director's Office

Important background for decision makers. Include trends in caseload and workload

There are not trends in caseload or workload that are applicable for the Central Services program.

Expected results from the 2017-19 budget for the program unit.

The administrative functions of the Central Services Program Area help provide the support needed to effectively advance the goals of OPRD and the Centennial Horizon Plan.

Centennial Horizon Principle 7 – Prioritize Based on the Vision by routinely demonstrating creative, collaborative solutions to business challenges:

- Develop additional technology-based tools for park staff to provide exceptional services to their patrons;
- Improve the methods and efficiency of receiving payment for fees and services;
- Create and maintain collaborative processes with private vendors that expand services to state park visitors without increasing state costs over the long run; and
- Begin process to contract for a reservation system provider to replace OPRD's contract with the current provider which expires in April 2020.

Revenue sources and proposed revenue changes

In Central Services, Administrative Services and Business Services are funded by a standard mixture of Lottery Funds and Other Funds (Park User Fees, Interest Income).

The Lottery funds are the Department's constitutionally dedicated share of the Parks and Natural Resource Fund. Lottery fund forecasts are provided by the Office of Economic Analysis.

Park User Fees are generated by Day Use and Overnight camping fees charged to park visitors. The Department forecasts this revenue source based on historical and future reservation data.

Interest income is earned on funds in the Department's bank account. The Department forecasts this revenue based on historical average earnings.

The Debt Service for the Oregon Exposition Center is funded by Lottery Funds. The Lottery funds are the Department's constitutionally dedicated share of the Parks and Natural Resource Fund. Lottery fund forecasts are provided by the Office of Economic Analysis.

The Debt Service for Willamette Falls, Forest Park and Oregon Main Street is funded by non dedicated Lottery Funds from the Economic Development Fund.

Proposed new laws that apply to the program unit

There are no new laws proposed that apply to the Central Services program.

Summary of 2017-19 Budget

Oregon Parks and Recreation Department

Central Services		TOTAL	S		•	FUND T	YPE	-	•
	POS	FTE	ALL	General	Lottery	Other	Federal	Nonli	mited
			FUNDS	Fund	Funds	Funds	Funds	Other	Federal
2015-17 LEGIS LATIVELY ADOPTED BUDGET	73	71.10	36,062,053		11,587,947	24,474,106			
Emergency Board Actions (through 3/2016)			528,711		207,443	321,268			
2015-17 Legislatively Approved Budget	73	71.10	36,590,764		11,795,390	24,795,374			
Base Budget Adjustments:									
Net Cost of 2015-17 Position Actions:									
Administrative, Biennialized E-Board, Phase-Out			663,759		260,658	403,101			
Estimated Cost of 2017-19 Merit Increase									
Base Debt Service Adjustment			1,365,253		1,365,253				
Base Nonlimited Adjustment									
Capital Construction Adjustment									
Subtotal: 2017-19 Base Budget	73	71.10	38,619,776		13,421,301	25,198,475			
Essential Packages:									
Package No. 010									
Vacancy Factor (Increase)/Decrease			(65,640)		(27,395)	(38,245)			
Non-PICS Personal Service Increase/(Decrease)			65,254		25,602	39,652			
Subtotal			(386)		(1,793)	1,407			
Package No. 021/022									
021 - Phased-In Programs Excl. One-Time Costs									
022 - Phase-Out Programs and One-Time Costs			(9,216,804)			(9,216,804)			
Subtotal Substitution of the substitution of t			(9,216,804)			(9,216,804)			
Package No. 031/032/033									
Cost of Goods & Services Increase/(Decrease)			285,034		116,313	168,721			
State Govt Service Charges Increase/(Decrease)			374,195		139,088	235,107			
Subtotal Parks on No. 040			659,229		255,401	403,828			
Package No. 040									
Mandated Caseload Increase/(Decrease) Package No. 050									
Fund Shifts					2,505,334	(2,505,334)			
Package No. 060					2,505,554	(2,303,334)			
Technical Adjustments	8	8.00	3,270,112		1,587,194	1,682,918			
Subtotal: 2017-19 Current Service Level Budget	81	79.10	33,331,927		17,767,437	15,564,490			
2017-19 Current Service Level - Page 1 Subtotal	81	79.10	33,331,927		17,767,437	15,564,490			
Package No. 070									
Revenue Shortfalls									
Subtotal: 2017-19 Modified Current Service Level	81	79.10	33,331,927		17,767,437	15,564,490			

Central Services		TOTAL	S			FUND T	YPE		
	POS	FTE	ALL	General	Lottery	Other	Federal	Nonli	mited
			FUNDS	Fund	Funds	Funds	Funds	Other	Federal
Emergency Board Packages:									
(List ORBITS Package number and title)									
Subtotal Emergency Board Packages									
Policy Packages:									
·									
090 Analyst Adjustments									
091 Statewide Adjustment DAS Chngs									
092 Statewide AG Adjustments									
101 Standard Operational Needs									
102 Honor Grant Award Obligations									
103 Update Camping Rates									
104 Flex Fees in Limited Way to Earn Average Rates									
105 Invest in People Who Serve									
106 Invest in New & Expanded Parks for Oregonians									
107 Invest to Maintain Parks									
108 Support Salmonberry Trail									
801 LFO Analyst Adjustments									
810 Statewide Adjustments			(2,115,248)		(1,490,247)	(625,001)			
811 Budget Reconciliation Adjustments (HB 5006)									
812 Vacant Position Elimination	(3)	(2.25)	(285,709)		(139,368)	(146,341)			
813 Policy Bills									
Subtotal Policy Packages	(3)	(2.25)	(2,400,957)		(1,629,615)	(771,342)			
Total: 2017-19 Budget	78	76.85	30,930,970		16,137,822	14,793,148			
Percent Change From 2015-17 Leg. Approved	6.8%	8.1%	-15.5%	0.0%	36.8%	-40.3%	0.0%	0.0%	0.0%
Percent Change From Current Service Level Budget	-3.7%	-2.8%	-7.2%	0.0%	-9.2%	-5.0%	0.0%	0.0%	0.0%

DETAIL OF LOTTERY FUNDS, OTHER FUNDS AND FEDERAL FUNDS REVENUES

		ORBITS		2015-17			2017-19		
		Revenue	2013-15	Legislatively	2015-17	Agency	Governor's	Legislatively	
Source	Fund		Actual	Approved	Estimated	Request	Budget	Adopted	
							Ţ.	•	
Lotterv Funds									
Interest Earnings	Lot	0605	229,265	163,176		144,964	144,964	144,964	
· ·			,	,		,	,	,	
Transfers-In									
Intrafund	Lot	1010		56,428			546,738	546,738	
From Dept. Adminst Serv (Dedicated Lottery - Measure 76)	Lot	1107	11,732,108	19,805,977		5,956,422	5,080,614	11,986,884	
From Dept. Adminst Serv (Non-Dedicated Lottery - Non-Measure 76)	Lot	1107				2,213,444	2,213,444	1,318,425	
From Department of Forestry	Lot								
Transfers-Out									
Intrafund	Lot	2010	-	(1,359,390)		(762,690)	(1,309,428)	(1,309,428)	
Administrative Services	Lot	2107	-	(1,559,590)		(702,090)	(1,309,420)	(1,309,420)	
Dept. of Forestry	Lot	2629							
To Oregon Department of Transportation	Lot	2730							
To Oregon Department of Transportation	LOI	2730							
Total Lottery Funds	Lot		11,961,373	18,666,191	-	7,552,140	6,676,332	12,687,583	
Other Funds (Limited)									
Park User Fees	Oth	0255	15,141,877	9,654,052	10,803,767	18,035,653	18,035,653	21,321,543	
Other Nonbusiness Lic & Fees	Oth	0210							
Charges for Services	Oth	0410							
Rents and Royalties	Oth	0510							
Interest Earnings	Oth	0605	301,371	257,508	329,742	370,376	370,376	370,376	
Sales Income	Oth	0705							
Donations	Oth	0905							
Grants (Non-Fed)	Oth	0910							
Other Revenues	Oth	0975							
Lottery Bonds Proceeds	Oth	0565	-	9,216,804	9,216,804				
Transfers-In									
Intrafund	Oth	1010	-	87,622					
From Dept. Adminst Serv	Oth	1107	5,000,000	-					
Oregon Military Department	Oth	1248	-,,						
From Marine Board	Oth	1250							
Oregon Dept of Energy	Oth	1330							
OR Business Development	Oth	1123							
From Oregon Dept of State Lands	Oth	1141							
From Oregon Department of Forestry	Oth	1629							
From Oregon Department of Transportation	Oth	1730							
From Dept of Fish/Wildlife	Oth	1635							

DETAIL OF LOTTERY FUNDS, OTHER FUNDS AND FEDERAL FUNDS REVENUES

		ORBITS		2015-17			2017-19	
		Revenue	2013-15	Legislatively	2015-17	Agency	Governor's	Legislatively
Source	Fund	Acct	Actual	Approved	Estimated	Request	Budget	Adopted
Transfers-Out								
Intrafund	Oth	2010	-	(1,845,739)				
To Counties	Oth	2080						
To Oregon Department of Transportation	Oth	2730						
To OR Business Development	Oth	2123						
To Dept. of Agriculture	Oth	2603						
To Dept. of Forestry	Oth	2629						
To Oregon State Police	Oth	2257						
Total Other Funds	Oth		20,443,248	17,370,247	20,350,313	18,406,029	18,406,029	21,691,919
Federal Funds (Limited)								
Federal Funds	Fed	0995						
Oregon Department of Transportation	Fed	1730						
Oregon Military Dept	Fed	1248						
Total Federal Funds - Limited	Fed							
TOTAL LIMITED			32,404,621	36,036,438	20,350,313	25,958,169	25,082,361	34,379,502
Lottery, Other, and Federal Funds			32,404,621	36,036,438	20,350,313	25,958,169	25,082,361	34,379,502

Central Services

010 Non-PICS Psnl Svc / Vacancy Factor

Package Description

This package includes standard inflation of 3.7% on non PICS generated accounts unless otherwise described below:

- Mass Transit adjustment to .6% of subject salary and wages.
- Pension Obligation Bonds amount required for payment of bonds as calculated by the Department of Administrative Services (DAS).
- Vacancy Savings an amount calculated based on the previous biennium's turnover rate.

	Ess	SENTI	AL A	ND POI	LICY P	PACKA	GE F	SCAL	IMPAC'	T SUMN	IARY		
Package No.	010 Non-PICS Psnl S	Svc/Vacano	cy Factor							53400-200-10-0			
									(Central Service	es		
PERSONAL S	ERVICES	1	ı	_	T .	1	T	1 1		T			
Classification	Group by	# of			Avg.	Avg.	Avg.					OF (Non-	All
No.	Classification Name	Pos.	FTE	Base Rate	Step	Salary	OPE	GF	LF	OF	FF	Ltd.)	Funds
												,	
				Temporary A	Appointme	nts			2,831	4,403			7,234
				Overtime Pa					2,706	4,214			6,920
				Shift Differe	ntial				27	41			68
				All Other Di	fferential				946	1,471			2,417
				Public Emple					701	1,093			1,794
				Pension Bor		ition			17,088	26,412			43,500
				Social Secur					498	776			1,274
				Mass Trans					805	1,242			2,047
				Vacancy Sav	vings				(27,395)	(38,245)			(65,640)
Total Persona	al Services							-	(1,793)	1,407	-	-	(386)
SERVICES AN	ND SUPPLIES		1				1						
T-4-1 C	es and Supplies												
Total Service	es and Suppries							-	-	-	-	-	-
CAPITAL OU	TTI A XZ												
CAPITALOU	ILAY									I		Т	
Total Capital	Outley							_	_ +	_		_	
Total Capital	Outlay									- 1		-	
SPECIAL PAY	YMENTS												
BI LCI (LI III								ΙΙΙ				П	
									+			†	
Total Special	Payments							-	-	-	_	-	-
~ F	J												
TOTAL REQ	OUESTS							-	(\$1,793)	\$1,407	\$0	\$0	(\$386)
TOTAL POSI				Pos		FTE			(1 -97	, -,	+ 0	+ -	(+0)
1 1 1 1 1 1 1													

Central Services

022 Phase Out Program & One Time Costs

Package Description

This package phases out limitation related to bond issuance cost and bond proceeds passed through to Forest Park and Willamette Falls issued in the spring of 2017 and included in the Department's budget.

	ESS	ENTL	AL AN	ND POL	ICY P	ACKA	GE FI	SCAL	IMPAC	T SUMN	IARY		
Package No.	022 Phase-Out Progr	am & One	-time Cost	ts.						63400-200-10- Central Service			
PERSONAL SI	ERVICES 		l I	T 1		1	1	1		<u> </u>		1	<u> </u>
Classification No.	Group by Classification Name	# of Pos.	FTE	Base Rate	Avg. Step	Avg. Salary	Avg. OPE	GF	LF	OF	FF	OF (Non-Ltd.)	All Funds
Total Persona	l Services							-	-	-	-	-	-
SERVICES AN	ID SUPPLIES												
4625	Other COI Costs									(216,804)			(216,804)
Total Service	s and Supplies							-	-	(216,804)	-	-	(216,804)
CAPITAL OU	TLAY												
T 4 1 C 24 1	0.4												
Total Capital	Outray							-	-	-	-	-	-
SPECIAL PAY	MENTS												
6025	Dist to Other Gov Unit									(9,000,000)			(9,000,000)
Total Special	Payments							-	-	(9,000,000)	-	-	(9,000,000)
TOTAL REQ	UESTS							-	\$0	(\$9,216,804)	\$0	\$0	(\$9,216,804)
TOTAL POSI				Pos		FTE							

Central Services

031 Standard Inflation Adjustments

Package Description

This package includes standard inflation of 3.7% for all Services and Supplies, Capital Outlay and Special Payments unless otherwise described below. In addition, Professional Services accounts are granted 4.1% inflation.

This package includes adjustment to State Government Services Charges based on the DAS Price List published as part of the budget instructions. Changes included are in assessment based charges and standard inflation.

Rent for Headquarters was increased by 6.9% based on Uniform Rent rates.

	ESSI	ENTL	AL AN	ND POL	ICY P	ACKA	GE FI	SCAL	IMPAC'	T SUMN	IARY		
Package No.	031 Standard Inflation	<u>1</u>								63400-200-10- Central Servic			
PERSONAL S	SERVICES		1			 	1	1	T			 	
Classification No.	Group by Classification Name	# of Pos.	FTE	Base Rate	Avg. Step	Avg. Salary	Avg. OPE	GF	LF	OF	FF	OF (Non-Ltd.)	All Funds
Total Person	al Services								-	-	-	-	-
SERVICES A1	ND SUPPLIES												
4100	Instate Travel								1,357	2,110			3,467
4150 4175	Employee Training Office Expenses								1,244 3,659	1,975 7,183			3,219 10,842
4200 4225	Telecommunications State Gov. Service Char	ges							11,961 139,088	18,602 235,107			30,563 374,195
4250 4300	Data Processing Professional Services								17,491 22,214	19,040 34,906			36,531 57,120
4315 4425	IT Professional Services Facilities Rental and Ta								5,440 35,256	8,458 54,846			13,898 90,102
4475	Facilities Maintenance								314	489			803
4575 4650	Agency Program Relate Other Services and Sup	plies) 						2,693 5,004	3,187 3,805			5,880 8,809
4700 4715	Expendable Prop 250 - 5 IT Expendable Property	000							1,782 2,907	2,595 3,968			4,377 6,875
Total Service	es and Supplies							-	250,410	396,271	-	-	646,681
CAPITALOU	UTLAY												
5600	Data Processing Hardw	are							1,281	1,991			3,272
Total Capital	l Outlay							-	1,281	1,991	_	-	3,272
SPECIAL PA	YMENTS												
Total Specia	l Payments							-	-	-	-	-	-
TOTAL REC				D		EFF		-	\$251,691	\$398,262	\$0	\$0	\$649,953
TOTALPOS	SITIONS/FTE			Pos		FTE							

Central Services

032 Above Standard Inflation

Package Description

This package includes additional inflation allowed for DAS charges related to Financial Business Services.

	ESSI	ENTL	AL AN	ND POL	ICY P	ACKA	GE FI	SCAL	IMPAC'	T SUMN	IARY		
Package No.	032 Above Standard	<u>Inflation</u>								63400-200-10- Central Servic			
Classification No.		# of Pos.	FTE	Base Rate	Avg. Step	Avg. Salary	Avg. OPE	GF	LF	OF	FF	OF (Non-Ltd.)	All Funds
Total Persona	l Services							-	-	-	-	-	-
SERVICES AN	ID SUPPLIES												
4650	Other Services and Sup	plies							3,710	5,566			9,276
Total Service	s and Supplies							-	3,710	5,566	-	-	9,276
CAPITAL OU	TLAY												
Total Capital	Outlay							-	-	-	-	-	-
SPECIAL PAY	MENTS												
Total Special	Payments								-	-	-	-	-
TOTAL REQ	UESTS							-	\$3,710	\$5,566	\$0	\$0	\$9,276
TOTAL POSI	TIONS/FTE			Pos		FTE							

Central Services

050 Fund Shifts

Package Description

The Department uses a standard mix of Other and Lottery funds on positions and other expenditures considered part of general operations. The current split, 39.14% Lottery and 60.86% Other, was established for the 2011-13 biennium. After three bienniums, there is a need to adjust the split. This change does not change total funds, just the mix of Other and Lottery Funds. The new split is 48.78% Lottery and 51.22% Other Funds.

	ESS	ENTL	AL AI	ND POL	ICY P	ACKA	GE FI	SCAL	IMPAC	T SUMN	IARY		
Package No.	050 Fund Shifts									63400-200-10-0	20,00000		
rackage No.	030 Fund Smits									Central Servic			
PERSONAL SI	ERVICES									Central Servic	CS		
								1					
Classification	Group by	# of			Avg.	Avg.	Avg.					OF	All
No.	Classification Name	Pos.	FTE	Base Rate	Step	Salary	OPE	GF	LF	OF	FF	(Non-Ltd.)	Funds
				G 1 : 0 XX	<u> </u>				967.264	(967.264)			
				Salaries & V		1.			867,264 19,547	(867,264) (19,547)			-
				Temporary A Overtime Pa		nts			19,547	(19,347)			
				Shift Differe					182	(18,771)			
				All Other Di					6,532	(6,532)			
				Empl Rel Bd		nts			420	(420)			
				Public Emple					136,928	(136,928)			_
				Social Secur		1			69,805	(69,805)			_
				Workers Co		ments			490	(490)			-
				Mass Trans					5,474	(5,474)			-
				Flexible Ben	efits				226,586	(226,586)			_
													-
Total Personal	l Services							_	1,351,999	(1,351,999)	-	-	-
ı													
SERVICES AN	D SUPPLIES					,	1						
													
4100	Instate Travel								9,370	(9,370)			-
4150	Employee Training								9,141	(9,141)			-
4175	Office Expenses							1	45,676	(45,676)			-
4200	Telecommunications							ļ	82,618	(82,618)			-
4225 4250	State Gov. Service Char Data Processing	rges						+	655,916 9,220	(655,916) (9,220)		-	-
4250	Professional Services							1	143,441	(143,441)			-
4315	IT Professional Service								34,021	(34,021)			
4425	Facilities Rental and Ta							1	144,587	(144,587)			
4475	Facilities Maintenance							Ì	2,171	(2,171)			_
4575	Agency Program Relate		<u> </u>						4,903	(4,903)			_
4650	Other Services and Sur								(18,996)	18,996			-
4700	Expendable Prop 250 - :								9,909	(9,909)			_
4715	IT Expendable Property								12,519	(12,519)			_
Total Service	s and Supplies							-	1,144,496	(1,144,496)	-	-	-
ı													
CAPITALOU	TLAY						1	1	_	1			
7.500				-		-		 	0.000	(0.000			
5600	Data Processing Hardw	vare						 	8,839	(8,839)			-
Total Carit-1	Outloy			-		+		 	8,839	(8,839)		-	
Total Capital	Outray							-	8,839	(8,839)	-	-	-
SPECIAL PAY	MENITS												
SI ECIAL PA Y	IVIENIS							1					
				-				<u> </u>					
Total Special	Payments			-		-		-	_	_	-	-	-
Total Special	i ujiikiito							-	-	-		-	
TOTAL REQ	UESTS			+		+		-	\$2,505.334	(\$2,505,334)	\$0	\$0	\$0
				_					ψ=,000,00 0	(42,000,007)	φυ	ΨΨ	φ 0
TOTAL POSI	TIONS/FTE			Pos		FTE							

Central Services

060 Technical Adjustments

Package Description

This package moves the Communications and Research Division (CARD) from the Director's Office to Central Services. As the Department evaluates the best way to provide reservation services to customers and how to best market State Parks to the general public, it became apparent that CARD should be part of Central Services.

In addition, this package includes the movement of two positions. One position from CARD is moved to Direct Services since the duties more closely align with park planning. One position from Direct Services is moved to CARD in Central Services since the duties move closely align with communications.

Package No. 060 Technical Adjustments Cassification Coup by FPESONAL SERVICES		Ess	ENTI	AL AN	ND POL	ICY P	ACKA	GE FI	SCAL	IMPAC	T SUMN	IARY		
Classification Coup by For FTE Base Rate Step Salary OPE CF LF OF FFE CNon-11d.)	Package No	060 Technical Adius	stments								63400-200-10-0	00-00000		
Classification Croup by # of Pos. FTE Base Rate Avg. Avg. Avg. OPE CF LF OF PF (Non-Ltd.)	r delage rvo.	<u> </u>	- Tributto											
No. Classification Name Pos. FTE Base Rate Step Salary OPE CF LF OF FF (Non-Ltd.)	PERSONAL S	ERVICES												
No. Classification Name Pos. FTE Base Rate Step Salary OPE GF LF OF FF (Non-Ltd.)	Classification	Group by	# of			Ava	Ava	Ava					OF	All
Salaries & Wages C29,110 660,578 Temporary Appointments 10,896 11,441 Coverine Payments 1,348 1,416 Empl Rel Bd Assessments 224 222 Public Employees Retire Cont 105,562 110,629 Public Employees Retire Cont 105,562 110,629 Public Employees Retire Cont 10,560 110,629 Public Employees Retire Cont 10,600 Public Employees 13,000 13,000 13,000 13,000 Public Employees 13,000 13,600 Public Employee Training 13,000 13,000 13,600 Public Employee Training 18,405 19,326 14,125 Public Employees 16,178 16,087 14,100 Public Employees 16,178 16,087 14,100 Public Employees 16,178 16,087 14,100 Public Employees Retire Cont 17,18 1,804 14,200 Public Employees Retire Employees 16,178 1,000 1,178		1 7		FTE	Base Rate				GF	LF	OF	FF		Funds
Temporary Appointments													ĺ	
Overtime Payments					Salaries & V	Vages					,			1,289,688
Empl Rel Bit Assessments							its							22,337
Public Employees Retire Cont 105,362 110,629						•								2,764
Pension Bond Contribution 32,121 50,066														456
Social Security Taxes 49,063 51,518														215,991
Workers Comp Assessments							tion							82,187 100,581
Mass Transi Tax 3,850							ments		1				1	552
Fiexible Benefits 130,088 136,600							Henris							7,894
Total Personal Services - 962,334 1,026,804													1	266,688
SERVICES AND SUPPLIES					Tieraeie Ben	UTIES			Ì	150,000	120,000			200,000
4100 Instate Travel 32,312 33,928 4150 Employee Training 18,405 19,326 4175 Office Expenses 16,178 16,987 4200 Telecommunications 1,718 1,804 4250 Data Processing 5,658 5,941 4275 Publicity and Publications 343,991 361,198 4300 Professional Services 44,500 Fuch said Utilities 44,500 Fuch said Said Said Said Said Said Said Said S	Total Persona	l Services							-	962,334	1,026,804	-	-	1,989,138
4100 Instate Travel 32,312 33,928 4150 Employee Training 18,405 19,326 4175 Office Expenses 16,178 16,987 4200 Telecommunications 1,718 1,804 4250 Data Processing 5,658 5,941 4275 Publicity and Publications 343,991 361,198 4300 Professional Services 44,500 Fuch said Utilities 44,500 Fuch said Said Said Said Said Said Said Said S														
4150 Employee Training 18,405 19,326 19,326 14175 Office Expenses 16,178 16,987 16,178 16,987 17,18 14,804 17,18 14,804 17,18 14,804 17,18 14,804 17,18 14,804 17,18 14,804 17,18 14,804 17,18 14,804 17,18 14,804 17,18 14,804 17,18 14,804 17,18 14,804 17,18 17,1	SERVICES AN	ID SUPPLIES												
4150 Employee Training 18,405 19,326 19,326 14175 Office Expenses 16,178 16,987 16,178 16,987 17,18 14,804 17,18 14,804 17,18 14,804 17,18 14,804 17,18 14,804 17,18 14,804 17,18 14,804 17,18 14,804 17,18 14,804 17,18 14,804 17,18 14,804 17,18 14,804 17,18 17,1														
4175 Office Expenses 16,178 16,987														66,240
1,718														37,731
4250 Data Processing 5,658 5,941									1					33,165
4275 Publicity and Publications 343,991 361,198 4300 Professional Services 46,687 49,022 4450 Fuels and Utilities 135 141 1475 Facilities Maintenance 2,467 2,590 4475 Agency Program Related S and S 152,833 160,477 4650 Other Services and Supplies 2,603 2,734 4700 Expendable Prop 250 - 5000 1,873 1,966 1,973 1,966 1,973 1,966 1,973 1,966 1,973									1					3,522
4300 Professional Services 46,687 49,022 4450 Fuels and Utilities 135 141 4475 Facilities Maintenance 2,467 2,590 4575 Agency Program Related S and S 152,833 160,477 4650 Other Services and Supplies 2,603 2,734 4700 Expendable Prop 250 - 5000 1,873 1,966 Total Services and Supplies - 624,860 656,114 CAPITAL OUTLAY														11,599
4450 Fuels and Utilities 135 141			ons						1				 	705,189 95,709
4475 Facilities Maintenance 2,467 2,590 4575 Agency Program Related S and S 152,833 160,477 4650 Other Services and Supplies 2,603 2,734 4700 Expendable Prop 250 - 5000 1,873 1,966 Total Services and Supplies - 624,860 656,114 CAPITAL OUTLAY									1					93,709 276
4575 Agency Program Related S and S 152,833 160,477														5,057
4650 Other Services and Supplies 2,603 2,734			•	Š					Ì					313,310
4700 Expendable Prop 250 - 5000 1,873 1,966														5,337
CAPITAL OUTLAY Total Capital Outlay SPECIAL PAYMENTS Total Special Payments	4700									1,873	1,966			3,839
CAPITAL OUTLAY Total Capital Outlay SPECIAL PAYMENTS Total Special Payments														
Total Capital Outlay SPECIAL PAYMENTS Total Special Payments	Total Service	s and Supplies							_	624,860	656,114	-	-	1,280,974
Total Capital Outlay SPECIAL PAYMENTS Total Special Payments														
SPECIAL PAYMENTS Total Special Payments	CAPITALOU	TLAY	•	1				ì	1	1	1			
SPECIAL PAYMENTS Total Special Payments														
SPECIAL PAYMENTS Total Special Payments	Total Carital	Ontlon												
Total Special Payments	Total Capital	Outlay							_	-	-		- 1	<u>-</u>
Total Special Payments	SPECIAL PAN	ZMENTS												
	SILCIALIA	117111111111111111111111111111111111111								1	П		T	
	Total Special	Payments							_	-	- 1	_	- 1	-
TOTAL REQUESTS - \$1,587,194 \$1,682,918 \$0 \$0 \$	•	-												
	TOTAL REQ	UESTS							_	\$1,587,194	\$1,682,918	\$0	\$0	\$3,270,112
TOTAL POSITIONS/FTE 8 Pos 8.00 FTE				8	Pos	8.00	FTE							

Central Services

091 Statewide Adjustment DAS Charges

Package Description

Purpose:

The purpose of this package is to account for statewide adjustments.

How Achieved:

The agency's assessments from the Department of Administrative Services (DAS) were reduced based on changes made to DAS's budget during the Governor's Budget phase. In addition, DAS charges for services were also reduced based on changes made to DAS's budget.

Staffing Impact:

None.

Quantifying Results:

With reductions to charges from DAS, more funding is available for operating the state park system.

Revenue Source:

<\$0> Lottery funds, <\$0> Other Funds

This package was not approved as part of the Legislatively Adopted Budget.

Central Services

105 Invest in People Who Serve

Package Description

Purpose:

The purpose of this package is to increase staffing to support the operation of the Oregon park system.

How Achieved:

Since the 2007-09 biennium, OPRD has been very carefully managing the Department's staffing to manage increasing workloads without asking for new staff. The Department has reviewed vacancies to determine that resources are deployed in the best way possible. However, the time has come where resources can no longer continue to be stretched to cover all of the agency's responsibilities.

Additional staff will allow the Department to add staff to assist visitors, to maintain park properties, to increase safety of park staff and visitors. Over the years, OPRD has added a number of new state parks (Park A Year program) without adding new staff; this has stretched resources very thin. In addition, Oregon weather is allowing for a longer camping season.

Staffing Impact:

None.

Quantifying Results:

Increased staffing will support the agency's mission of providing quality park experiences for Oregonians and other visitors to the Department's recreation and heritage sites.

Revenue	Source:
---------	---------

\$0 Lottery Funds, \$0 Other Funds

This package was not approved as part of the Legislatively Adopted Budget.

Central Services

801 LFO Analyst Adjustments

Package Description

Purpose:

The purpose of this package is to adjust for the increase in the Lottery Forecast between the June 2016 and May 2017 forecasts.

How Achieved:

The Beginning Balance was adjusted for the increase in the Lottery forecast for the 2015-17 biennium since the budget was built.

Staffing Impact:

None.

Quantifying Results:

With this action, the cash position of the agency will be more accurately reflected in the budget.

Revenue Source:

No expenditure limitation impact.

Central Services

810 Statewide Adjustment

Package Description

Purpose:

The purpose of this package is to account for statewide adjustments.

How Achieved:

The agency's assessment s from the Department of Administrative Services (DAS) were reduced based on changes made to DAS's budget during the Legislatively Adopted Budget phase and DAS charges for services were also reduced based on changes made to DAS's budget. The cost containment bill reduced in state and out of state travel budgets by 10%. Adjustments were made to reduce Debt Service related to the bonds for Main Street, Willamette Falls and Forest Park. Finally, the budget was reduced by 4.65% of salaries for a legislatively mandated "hiring slowdown"; in essence, this is an increase in the agency's projected vacancy saving.

Staffing Impact:

None.

Quantifying Results:

With reductions to charges from DAS and to travel, more funding is available for operating the state park system or to accumulate in the Department's ending cash balance or to accumulate in the Department's ending cash balance.

Revenue Source:

<\$595,228> Lottery funds, <\$625,001> Other Funds, <\$895,019> Lottery Fund Debt Service (Non Measure 76 funds)

	ESS	ENTI	AL A	ND POL	ICY P	ACKA	GE FI	SCAL	IMPAC	T SUMN	IARY		
Package No.	810 Statewide Adjus	stments								63400-200-10-	00-00000		
PERSONAL S	EDVICES									Central Servic	es		
PERSUNAL S	ERVICES					1							
Classification No.	Group by Classification Name	# of Pos.	FTE	Base Rate	Avg. Step	Avg. Salary	Avg. OPE	GF	LF	OF	FF	OF (Non-Ltd.)	All Funds
	1	1		Vacancy Sav	vings				(234,808)	(246,552)			(481,360)
Total Persona	l Services							_	(234,808)	(246,552)		_	(481,360)
SERVICES AN	ND SUPPLIES												
4100	Instate Travel								(7,971)	(8,370)			(16,341
4200	Telecommunications								(6,177)	(6,485)			(12,662
4225	State Gov. Service Cha	arges							(218,175)	(229,088)			(447,263)
4250	Data Processing								(16,700)	(17,535)			(34,235
4275	Publicity and Publicati	ions							(5,438)	(5,709)			(11,147)
4425	Facilities Rental and T	`axes							(45,997)	(48,297)			(94,294)
4650	Other Services and Su	pplies							(59,962)	(62,965)			(122,927)
Total Service	s and Supplies							_	(360,420)	(378,449)	-	-	(738,869)
DEBT SERVIC	LE CE												
7100	Principal - Bonds								(330,035)				(330,035)
7150	Interest - Bonds								(564,984)				(564,984)
Total Capital	Outlay								(895,019)	-	-	-	(895,019)
SPECIAL PAY	MENTS												
											-		-
Total Special	Payments							-	-	-	-	-	
TOTAL REQ	UESTS							_	(\$1,490,247)	(\$625,001)	\$0	\$0	(\$2,115,248)
TOTAL POSI				Pos		FTE			(4±91209#47)	(ψυΞυ,υυΙ)	φ0	ψθ	(##9±±29#+0)

Central Services

812 Vacant Position Elimination

Package Description

Purpose:

The purpose of this package is to eliminate long term vacant positions statewide.

How Achieved:

The agency's vacant positions were reviewed by the Legislative Fiscal Office (LFO) and with assistance from the Department's management staff, determined which positions to eliminate. Positions had been vacant for a minimum of 12 months; agency will determine how to accomplish necessary work with reduced staff.

Staffing Impact:

Eliminate 3 seasonal Public Service Representative 3 positions, 2.25 FTE

Quantifying Results:

This action reduces the agency's flexibility to adjust business practices and then wait to see impacts before filling positions.

Revenue Source:

<\$139,368> Lottery Funds, <\$146,341> Other Funds

	ESS	ENTL	AL AN	ND POL	ICY P	ACKA	GE FI	SCAL	IMPAC'	T SUMM	IARY		
Package No.	812 Vacant Position	Elimin atio								63400-200-10-0	00000		
Package No.	812 Vacant Position	<u>Emmination</u>	1							Central Service			
PERSONAL SI	ERVICES												
Classification	Group by	# of			Avg.	Avg.	Avg.					OF	All
No.	Classification Name	Pos.	FTE	Base Rate	Step	Salary	OPE	GF	LF	OF	FF	(Non-Ltd.)	Funds
				Salaries & W	Vages				(68,212)	(106,064)			(174,276
				Empl Rel Bd		nts			(51)	(78)			(129)
				Public Emple					(8,929)	(13,884)			(22,813
				Social Secur	ity Taxes				(5,217)	(8,114)			(13,331
				Workers Co					(60)	(93)			(153)
				Reconciliation		ent			(27,541)	27,540			(1)
				Flexible Ben	efits				(29,358)	(45,648)			(75,006)
Total Persona	l Continue							_	(139,368)	(146,341)		_	(285,709)
Total Fersona	i Sei vices							-	(139,300)	(140,341)	-	-	(205,709)
SERVICES AN	ID SUPPLIES												
SERVICES III	D S CI I ELES												
												1	
Total Service	s and Supplies							-	-	-	-	-	-
CAPITAL OU	TLAY												
CHITITIE GC													
5600	Data Processing Hardy	vare											-
Total Capital	Outlav							_	_	_	_	_	
SPECIAL PAY	MENTS									·			
Total Special	Payments							-	-	-	-	-	-
TOTAL REQ	UESTS							-	(\$139,368)	(\$146,341)	\$0	\$0	(\$285,709
TOTAL POSI			(3)	Pos	(2.25)	FTE			(1 2 2 92 0 0)	(, ,,,,,,,,,,,,,,,,,,,,,,,,,,,,,,,,,,,,	70	7 *	(1 2-3-32)

DETAIL OF LOTTERY FUNDS, OTHER FUNDS, AND FEDERAL FUNDS REVENUE

Parks & Recreation Dept 2017-19 Biennium

Agency Number: 63400 Cross Reference Number: 63400-200-10-00-00000

Source	2013-15 Actuals	2015-17 Leg Adopted Budget	2015-17 Leg Approved Budget	2017-19 Agency Request Budget	2017-19 Governor's Budget	2017-19 Leg Adopted Budget
300700						
Lottery Funds	•					
Interest Income	229,265	163,176	163,176	144,964		144,964
Transfer In - Intrafund	-	-	56,428	-	546,738	546,738
Tsfr From Administrative Svcs	11,732,108	16,154,669	19,805,977	8,169,866	7,294,058	13,305,309
Transfer Out - Intrafund	-	-	(1,359,390)	(762,690)	(1,309,428)	(1,309,428)
Total Lottery Funds	\$11,961,373	\$16,317,845	\$18,666,191	\$7,552,140	\$6,676,332	\$12,687,583
Other Funds						
Park User Fees	15,141,877	9,654,052	9,654,052	18,035,653	18,035,653	21,321,543
Lottery Bonds	-	9,216,804	9,216,804	-	. -	•
Interest Income	301,371	257,508	257,508	370,376	370,376	370,376
Transfer In - Intrafund	-	-	87,622		. -	-
Tsfr From Administrative Svcs	5,000,000	-	•	-	-	-
Transfer Out - Intrafund		_	(1,845,739)	-	-	
Total Other Funds	\$20,443,248	\$19,128,364	\$17,370,247	\$18,406,029	\$18,406,029	\$21,691,919

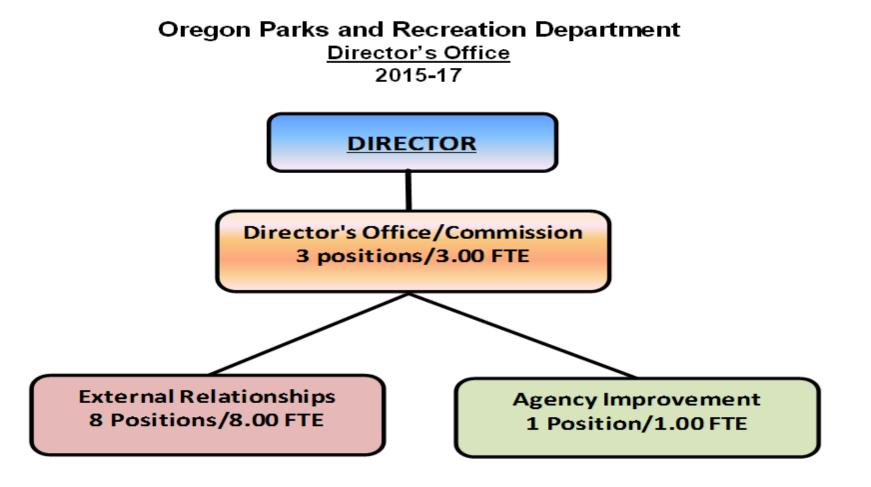
Agency Request 2017-19 Biennium

Governor's Budget

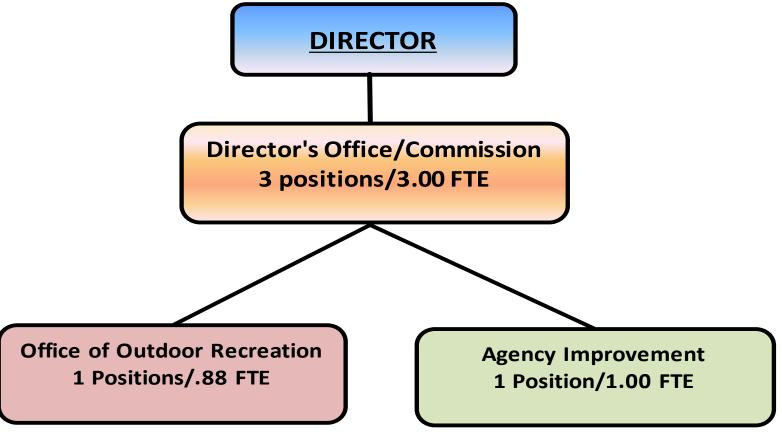
Legislatively Adopted
Detail of LF, OF, and FF Revenues - BPR012

Director's Office

Program Description



Oregon Parks and Recreation Department <u>Director's Office</u> 2017-19



Note: Communications and Research Division and Human Resources Division managed here but are included in the Central Services budget starting on Page F-1.

Director's Office

Executive Summary

The Director's Office is responsible for *executive leadership*, the proper functioning of various official *commissions*, overall evaluation and internal auditing of the agency's performance through a *quality assurance* function, *human resources* management, and essential agency *communications*.

Program Description

The Director's Office oversees agency operations and provides *executive leadership* and strategic direction to department programs and operations. The Director also represents the Department with the Governor and the Governor's Policy Advisors, before the Oregon Legislature, in cooperative efforts with other state natural resource agencies. The Director administers several official commissions, including the governor-appointed Oregon State Parks and Recreation Commission, created by the State Legislature in 1989 to establish policies, adopt rules necessary to execute the duties of the Department, set fees, acquire property, promote the state's outdoor recreation policy, and appoint the OPRD Director. The Director's Office leads the agency to accomplish a three-pronged purpose:

- 1) Protect Oregon's special places ...
- 2) Deliver great experiences, and ...
- 3) Do both in a sustainable way ...

The Director's Office is guiding the agency to intentionally rethink its approach to providing and promoting outdoor recreation and historic programs and services so they intentionally include the broadest possible swath of Oregonians, regardless of background or experience.

The *quality assurance* program reviews agency programs and conducts annual internal audits.

The *communications program* manages media and public communications, state park interpretation, marketing and e-commerce, customer information services, and customer research. The unit works in coordination with the quality assurance program to coordinate agency policies, procedures and rules and to improve agency rulemaking and policy development.

The *human resources* program manages and provides agency-wide guidance on employee recruitment, training and development, retention, and discipline. Safety Services provides statewide oversight to the Department's safety program.

Both Communications and Human Resources are managed in the Director's Office but included in the Central Services budget starting on Page F-1.

Program Justification and Link to 10-Year Outcome

The agency's other four programs—Direct Services, Central Services, Community Support and Grants, Park Development—are united under the leadership of the Director's Office. Together with the Oregon State Parks and Recreation Commission, the Director's Office coordinates all other agency programs to accomplish four of the "Improving Government" goals:

- 1. Invest in Operational Efficiency Initiatives
- 2. Develop Flexible Service Delivery Models
- 3. Enhance Overall Online Service Delivery
- 4. Measure Performance with State Agency Scorecards

Program Performance

The effectiveness of the Director's Office is reflected in the performance of the agency's other five programs. The Oregon State Parks and Recreation Commission has sustained a perfect record, meeting 100% of the recommended Oregon best practices since it began measuring this performance measure in 2007.

Enabling Legislation/Program Authorization

ORS 390.131 Duties of director: The State Parks and Recreation Director is the executive head of the State Parks and Recreation Department and shall ... Be responsible to the State Parks and Recreation Commission for administration and enforcement of the duties, functions and powers imposed by law upon the commission and the department ... [and] Establish such administrative divisions as are necessary to carry out properly the commission's functions and activities.

Funding Streams

More than half the Director's Office budget is funded by Other Funds (mostly park visitor revenue), and slightly less than half is funded by constitutionally dedicated Lottery Funds.

Oregon Constitution, Article XV, Section 4a, Use of net proceeds from state lottery for parks and recreation areas: In each biennium the Legislative Assembly shall appropriate all of the moneys in the parks subaccount of the parks and natural resources fund ... to achieve all of the following:

Provide additional public parks, natural areas or outdoor recreational areas to meet the needs of current and future residents of the State of Oregon; Protect natural, cultural, historic and outdoor recreational resources of state or regional significance; Manage public parks, natural areas and outdoor recreation areas to ensure their long-term ecological health and provide for the enjoyment of current and future residents of the State of Oregon; and Provide diverse and equitable opportunities for residents of the State of Oregon to experience nature and participate in outdoor recreational activities in state, regional, local or neighborhood public parks and recreation areas.

New in this budget, from HB3350 which establishes the Office of Outdoor Recreation, is a General Fund appropriation.

Significant Proposed Program Changes from 2015-17

None.

Purpose, customers, and source of funding

The OPRD Commission and OPRD Director oversee Department operations and provide leadership to the Department's programs. The Communications and Research program provide information to the Department's customers, internal and external, via the Web and printed documents. The Quality Assurance program provides reviews and advice to various parts of the Department to assure that policy and procedure are being followed.

Expenditures by fund type, positions and full-time equivalents

Director's Office:							
	General	Lottery	Other	Federal	Total Funds	Positions	FTE
Director's Office/Commission		770,174	798,225	0	1,568,399	3	3.00
Agency Improvement		134,270	143,022	0	277,292	1	1.00
Offic eof Outdoor Recreation	218,894	0	0	0	218,894	1	0.88
Total	218,894	904,444	941,247	0	2,064,585	5	4.88

Activities, programs, and issues in the program unit base budget

The Director's Office consists of the following agency-wide programs:

Director's Office/Commission

The Oregon Parks and Recreation Commission was created by the State Legislature in 1989 to establish policies, adopt rules
necessary to execute the duties of the Department, set fees, acquire property, promote the state's outdoor recreation policy, and
appoint the OPRD Director. Commissioners serve four-year terms. They are appointed by the Governor and confirmed by the
State Senate.

 The agency Director oversees agency operations and provides leadership and strategic direction to Department programs and operations. The Director also represents the Department with the Governor and the Governor's Policy Advisors, before the Oregon Legislature, in cooperative efforts with other state natural resource agencies.

Quality Assurance

- Through the Audit Committee the Quality Assurance Coordinator is responsible to:
 - o Conduct agency wide risk assessment
 - Create annual audit plan
 - Complete adopted audit plan
 - Conduct agency program reviews
 - o Report audit/review findings and management actions to Audit Committee

Communications and Research Division

- The Communication section aims to provide information that is useful and helpful for people who use parks and also to inspire others to go outside and play in a state or local outdoor recreation setting.
 - o External and internal communications
 - o E-commerce
 - Branding and marketing
 - Live customer information services by phone and online
 - Website content
 - o Public and media relations
 - o Statewide special event management
 - Graphic design and production
 - o Publications
 - Map production
 - o Exhibit creation and fabrication
 - Statewide interpretive coordination, including training, interpretive panel development, and visual identity standards.
 - Manage policy, procedure and rule coordination
- Outdoor recreation is central to the Oregon experience. Research is revealing that major segments of Oregon's population are not participating in outdoor recreation.
 - o Researching trends in outdoor recreation

o Analysis of market behavior as affected by services, fees, demographic and social shifts, and other factors.

Human Resources Division

- Recruitment
- Training
- Management advice
- Safety and risk management
- Succession planning
- Classification and organizational reviews

Office of Outdoor Recreation

• New program established by HB3350. See Policy Package 813 for further details.

Important background for decision makers. Include trends in caseload and workload

The ongoing development of online social media combined with greater mobility and accessibility increases the communications workload and pace of this unit. Increasing rate of retirement and other reasons for turnover affect the workload and pace in human resources. Changes in state and federal law, and greater levels of interest in unusual partnerships and business relationships, increase the workload for the Quality assurance program.

Expected results from the 2017-19 budget for the program unit.

The Director's Office helps to ensure that the Centennial Horizon principles and strategies come alive.

Centennial Horizon Principle 5 – Build the State Park System with Purpose and Vision

- Examine the department's public services, especially the world-famous state park system, to make sure it is equipped to serve the entire breadth of Oregon's population, regardless of age, ethnicity, income, education, or previous experience with outdoor recreation and heritage experiences.
- Use strategic, long-range changes to revise public services and internal hiring and retention practices, and introduce new targeted branding and marketing methods, to reach previously-underserved Oregonians.

Revenue sources and proposed revenue changes

The Director's Office is funded by a General Fund appropriation plus a standard mixture of Lottery funds and Other Funds (Park User Fees).

The Lottery funds are the Department's constitutionally dedicated share of the Parks and Natural Resource Fund. Lottery fund forecasts are provided by the Office of Economic Analysis.

Park User Fees are generated by Day Use and Overnight camping fees charged to park visitors. The Department forecasts this revenue source based on historical and future reservation data.

Proposed new laws that apply to the program unit

There are no new laws proposed that apply to the Director's Office.

Summary of 2017-19 Budget

Oregon Parks and Recreation Department

Director's Office		TOTAL	S			FUND T	YPE		
	POS	FTE	ALL	General	Lottery	Other	Federal	Nonli	mited
			FUNDS	Fund	Funds	Funds	Funds	Other	Federal
2015-17 LEGISLATIVELY ADOPTED BUDGET	12	12.00	4,783,671		1,898,832	2,884,839			
Emergency Board Actions (through 3/2016)			100,310		39,522	60,788			
2015-17 Legislatively Approved Budget	12	12.00	4,883,981		1,938,354	2,945,627			
Base Budget Adjustments:									
Net Cost of 2015-17 Position Actions:									
Administrative, Biennialized E-Board, Phase-Out			173,941		67,789	106,152			
Estimated Cost of 2017-19 Merit Increase									
Base Debt Service Adjustment									
Base Nonlimited Adjustment									
Capital Construction Adjustment									
Subtotal: 2017-19 Base Budget	12	12.00	5,057,922		2,006,143	3,051,779			
Essential Packages:									
Package No. 010									
Vacancy Factor (Increase)/Decrease									
Non-PICS Personal Service Increase/(Decrease)			11,291		4,410	6,881			
Subtotal			11,291		4,410	6,881			
Package No. 021/022									
021 - Phased-In Programs Excl. One-Time Costs									
022 - Phase-Out Programs and One-Time Costs									
Subtotal									
Package No. 031/032/033									
Cost of Goods & Services Increase/(Decrease)			75,666		30,192	45,474			
State Govt Service Charges Increase/(Decrease)									
Subtotal			75,666		30,192	45,474			
Package No. 040									
Mandated Caseload Increase/(Decrease)									
Package No. 050									
Fund Shifts					283,719	(283,719)			
Package No. 060									
Technical Adjustments	(8)	(8.00)	(3,279,842)		(1,410,583)	(1,869,259)			
Subtotal: 2017-19 Current Service Level Budget	4	4.00	1,865,037		913,881	951,156			
2017-19 Current Service Level - Page 1 Subtotal	4	4.00	1,865,037		913,881	951,156			
Package No. 070									
Revenue Shortfalls									
Subtotal: 2017-19 Modified Current Service Level	4	4.00	1,865,037		913,881	951,156			

Director's Office		TOTAL	s I			FUND T	YPE		
	POS	FTE	ALL	General	Lottery	Other	Federal	Nonli	mited
			FUNDS	Fund	Funds	Funds	Funds	Other	Federal
Emergency Board Packages:									
(List ORBITS Package number and title)									
Subtotal Emergency Board Packages									
Policy Packages:									
I oriej Tuchugesi									
090 Analyst Adjustments									
091 Statewide Adjustment DAS Chngs									
092 Statewide AG Adjustments									
101 Standard Operational Needs									
102 Honor Grant Award Obligations									
103 Update Camping Rates									
104 Flex Fees in Limited Way to Earn Average Rates									
105 Invest in People Who Serve									
106 Invest in New & Expanded Parks for Oregonians									
107 Invest to Maintain Parks									
108 Support Salmonberry Trail									
801 LFO Analyst Adjustments									
810 Statewide Adjustments			(19,346)		(9,437)	(9,909)			
811 Budget Reconciliation Adjustments (HB 5006)									
812 Vacant Position Elimination									
813 Policy Bills	1	0.88	218,894	218,894					
Subtotal Policy Packages	1	0.88	199,548	218,894	(9,437)	(9,909)			
Total: 2017-19 Budget	5	4.88	2,064,585	218,894	904,444	941,247			
Percent Change From 2015-17 Leg. Approved	-58.3%	-59.3%	-57.7%	0.0%	-53.3%	-68.0%	0.0%	0.0%	0.0%
Percent Change From Current Service Level Budget	25.0%	22.0%	10.7%	0.0%	-1.0%	-1.0%	0.0%	0.0%	0.0%

DETAIL OF LOTTERY FUNDS, OTHER FUNDS AND FEDERAL FUNDS REVENUES ORBITS 2017-19 2015-17 Revenue 2013-15 Legislatively 2015-17 Agency Governor's Legislatively Fund Source Acct Actual Approved Estimated Request Budget Adopted Lottery Funds Interest Earnings 0605 Lot Transfers-In Intrafund Lot 1010 39.522 From Dept. Adminst Serv (Dedicated Lottery - Measure 76) Lot 1107 1.592.517 1.888.069 913.881 909.211 904.444 From Dept. Adminst Serv (Non-Dedicated Lottery - Non-Measure 76) Lot 1107 From Department of Forestry Lot Transfers-Out 2010 Intrafund Lot Administrative Services 2107 Lot Dept. of Forestry Lot 2629 To Oregon Department of Transportation Lot 2730 Total Lottery Funds Lot 1,592,517 1,927,591 913,881 909,211 904,444 Other Funds (Limited) Park User Fees Oth 0255 2,420,244 2,884,839 3,228,399 951,156 951,156 941,247 Other Nonbusiness Lic & Fees Oth 0210 Charges for Services Oth 0410 Rents and Royalties Oth 0510 Interest Earnings Oth 0605 Sales Income Oth 0705 Donations Oth 0905 Grants (Non-Fed) Oth 0910 Oth Other Revenues 0975 Lottery Bonds Proceeds Oth 0565 Transfers-In Oth Intrafund 1010 60,788 From Dept. Adminst Serv Oth 1107 Oregon Military Department Oth 1248 From Marine Board Oth 1250 Oregon Dept of Energy Oth 1330 OR Business Development Oth 1123 From Oregon Dept of State Lands Oth 1141 From Oregon Department of Forestry Oth 1629 From Oregon Department of Transportation Oth 1730 From Dept of Fish/Wildlife Oth 1635

DETAIL OF LOTTERY FUNDS, OTHER FUNDS AND FEDERAL FUNDS REVENUES

		ORBITS		2015-17			2017-19	
		Revenue	2013-15	Legislatively	2015-17	Agency	Governor's	Legislatively
Source	Fund		Actual	Approved	Estimated	Request	Budget	Adopted
Transfers-Out		_						
Intrafund	Oth	2010						
To Counties	Oth	2080						
To Oregon Department of Transportation	Oth	2730						
To OR Business Development	Oth	2123						
To Dept. of Agriculture	Oth	2603						
To Dept. of Forestry	Oth	2629						
To Oregon State Police	Oth	2257						
Total Other Funds	Oth		2,420,244	2,945,627	3,228,399	951,156	951,156	941,247
Federal Funds (Limited)								
Federal Funds	Fed	0995						
Oregon Department of Transportation	Fed	1730						
Oregon Military Dept	Fed	1248						
Total Federal Funds - Limited	Fed							
TOTAL LIMITED			4,012,761	4,873,218	3,228,399	1,865,037	1,860,367	1,845,691
Lattern City of the state of	and Francis		4.040.704	4.070.040	2 222 222	4.005.007	4 000 007	4.045.004
Lottery, Other, and Fed	erai Funds		4,012,761	4,873,218	3,228,399	1,865,037	1,860,367	1,845,691

Director's Office

010 Non-PICS Psnl Svc / Vacancy Factor

Package Description

This package includes standard inflation of 3.7% on non PICS generated accounts unless otherwise described below:

- Mass Transit adjustment to .6% of subject salary and wages.
- Pension Obligation Bonds amount required for payment of bonds as calculated by the Department of Administrative Services (DAS).
- Vacancy Savings an amount calculated based on the previous biennium's turnover rate.

	ESS	ENTL	AL AN	ND POL	ICY P	ACKA	GE FI	SCAL	IMPAC'	r Sumn	IARY		
Package No.	010 Non-PICS Psnl S	Svc/Vacan	cy Factor							63400-100-10-			
DEDCOMALCI	EDVICES									Directors Office	ce		
PERSONAL S	EKVICES 												
Classification	Group by	# of			Avg.	Avg.	Avg.					OF	All
No.	Classification Name	Pos.	FTE	Base Rate	Step	Salary	OPE	GF	LF	OF	FF	(Non-Ltd.)	Funds
				-					212	40.7			
				Temporary A		nts			312	485			797
				Overtime Pa					39 593	60 922			99 1,515
				Public Emplo		e Cont			120	187			307
				Pension Bor					2,863	4,470			7,333
				Social Secur					72	113			185
				Mass Trans	it Tax				411	644			1,055
				Vacancy Sav	vings								-
Total Persona	l Services							-	4,410	6,881	-	-	11,291
GEDY#GEG + N	ID GLIDDI HEG												
SERVICES AN	ID SUPPLIES	1						<u> </u>	T			T I	
Total Service	s and Supplies							_	_	_	_	_	_
1044 501 1100	у ини в ирригев												
CAPITAL OU	TLAY												
Total Capital	Outlay							-	-	-	-	-	-
annari v ni v	n cen una												
SPECIAL PAY	MENTS	1						<u> </u>				<u> </u>	
Total Special	Payments							 _ 		_		_	
Total Special	i ujiidiis								-	-		-	-
TOTAL REQ	UESTS							-	\$4,410	\$6,881	\$0	\$0	\$11,291
TOTAL POSI				Pos		FTE			. , -	,			. , . =

Director's Office

031 Standard Inflation Adjustments

Package Description

This package includes standard inflation of 3.7% for all Services and Supplies, Capital Outlay and Special Payments unless otherwise described below. In addition, Professional Services accounts are granted 4.1% inflation.

Attorney General account was inflated by the approved rate of 13.14%.

	ESS	ENTL	AL A	ND POL	ICY P	ACKA	GE FI	SCAL	IMPAC	ΓSUMM	IARY	-	
Package No.	031 Standard Inflatio	<u>n</u>								63400-100-10- Directors Offic			
PERSONAL S	SERVICES	l	1			1	1	1 1				<u> </u>	
Classification No.	Group by Classification Name	# of Pos.	FTE	Base Rate	Avg. Step	Avg. Salary	Avg. OPE	GF	LF	OF	FF	OF (Non-Ltd.)	All Funds
Total Persona	al Services							-	-	-	-	-	-
SERVICES AT	ND SUPPLIES												
4100	Instate Travel								1,782	2,923			4,705
4125 4150	Out of State Travel Employee Training								141 878	220 1,250			361 2,128
4175	Office Expenses								728	1,104			1,832
4200	Telecommunications								63	99			162
4250	Data Processing								162	252			414
4275 4300	Publicity and Publication Professional Services	ons							9,978 2,095	15,364 3,257			25,342 5,352
4325	Attorney General								6,589	10,334			16,923
4375	Employee Recruitment	and Deve	lop						282	439			721
4450 4475	Fuels and Utilities Facilities Maintenance								4 71	6 110			10 181
4575	Agency Program Relat		5						7,029	9,505			16,534
4650	Other Services and Su	pplies							195	308			503
4700	Expendable Prop 250 -	5000							195	303			498
Total Service	es and Supplies							-	30,192	45,474	-	-	75,666
CAPITAL OU	JTLAY												
Total Capital	l Outlay							-	-	-	-	-	-
SPECIAL PA	YMENTS												
Total Specia	l Payments							-	-	-	-	-	-
TOTAL REC	UESTS							- 1	\$30,192	\$45,474	\$0	\$0	\$75,666
	ITIONS/FTE			Pos		FTE			. /	. ,			

Director's Office

050 Fund Shifts

Package Description

The Department uses a standard mix of Other and Lottery funds on positions and other expenditures considered part of general operations. The current split, 39.14% Lottery and 60.86% Other, was established for the 2011-13 biennium. After three bienniums, there is a need to adjust the split. This change does not change total funds, just the mix of Other and Lottery Funds. The new split is 48.78% Lottery and 51.22% Other Funds.

Package No. 050 Fund Shifts PERSONAL SERVICES Classification No. Classification Name Pos. Total Personal Services SERVICES AND SUPPLIES 4100 Instate Travel 4125 Out of State Travel 4150 Employee Training 4175 Office Expenses 4200 Telecommunications 4250 Data Processing 4275 Publicity and Publications 4300 Professional Services 4325 Attorney General 4375 Employee Recruitment and De 4450 Fuels and Utilities 4475 Facilities Maintenance 4575 Agency Program Related S and 4650 Other Services and Supplies 4700 Expendable Prop 250 - 5000 Total Services and Supplies CAPITAL OUTLAY Total Capital Outlay SPECIAL PAYMENTS	TAL A	L AND	POLI	CY P	ACKA	GE FI	SCAL	IMPAC	T SUMN	IARY		
Classification No. Classification Name Pos. Total Personal Services SERVICES AND SUPPLIES 4100 Instate Travel 4125 Out of State Travel 4126 Employee Training 4175 Office Expenses 4200 Telecommunications 4250 Data Processing 4275 Publicity and Publications 4300 Professional Services 4325 Attorney General 4375 Employee Recruitment and De 4450 Fuels and Utilities 4475 Facilities Maintenance 4575 Agency Program Related S and 4650 Other Services and Supplies 4700 Expendable Prop 250 - 5000 Total Services and Supplies CAPITAL OUTLAY Total Capital Outlay SPECIAL PAYMENTS									63400-100-10-0	00-00000		
Classification No. Classification Name Pos. Total Personal Services SERVICES AND SUPPLIES 4100 Instate Travel 4125 Out of State Travel 4150 Employee Training 4175 Office Expenses 4200 Telecommunications 4250 Data Processing 4275 Publicity and Publications 4300 Professional Services 4300 Professional Services 4325 Attorney General 4375 Employee Recruitment and De 4450 Fuels and Utilities 4475 Facilities Maintenance 4575 Agency Program Related S and 4650 Other Services and Supplies 4700 Expendable Prop 250 - 5000 Total Services and Supplies CAPITAL OUTLAY Total Capital Outlay SPECIAL PAYMENTS									Directors Office	ce		
Total Personal Services SERVICES AND SUPPLIES 4100 Instate Travel 4125 Out of State Travel 4150 Employee Training 4175 Office Expenses 4200 Telecommunications 4250 Data Processing 4275 Publicity and Publications 4300 Professional Services 4325 Attorney General 4375 Employee Recruitment and De 4450 Fuels and Utilities 4475 Facilities Maintenance 4575 Agency Program Related S and 4650 Other Services and Supplies 4700 Expendable Prop 250 - 5000 Total Services and Supplies CAPITAL OUTLAY Total Capital Outlay SPECIAL PAYMENTS	_											
Total Personal Services SERVICES AND SUPPLIES 4100 Instate Travel 4125 Out of State Travel 4150 Employee Training 4175 Office Expenses 4200 Telecommunications 4250 Data Processing 4275 Publicity and Publications 4300 Professional Services 4325 Attorney General 4375 Employee Recruitment and De 4450 Fuels and Utilities 4475 Facilities Maintenance 4575 Agency Program Related S and 4650 Other Services and Supplies 4700 Expendable Prop 250 - 5000 Total Services and Supplies CAPITAL OUTLA Y Total Capital Outlay SPECIAL PA YMENTS				Avg.	Avg.	Avg.					OF	All
SERVICES AND SUPPLIES 4100 Instate Travel 4125 Out of State Travel 4150 Employee Training 4175 Office Expenses 4200 Telecommunications 4250 Data Processing 4275 Publicity and Publications 4300 Professional Services 4325 Attorney General 4375 Employee Recruitment and De 4450 Fuels and Utilities 4475 Facilities Maintenance 4575 Agency Program Related S and 4650 Other Services and Supplies 4700 Expendable Prop 250 - 5000 Total Services and Supplies CAPITAL OUTLAY Total Capital Outlay SPECIAL PAYMENTS	FTE	FTE Base	e Rate	Step	Salary	OPE	GF	LF	OF	FF	(Non-Ltd.)	Funds
SERVICES AND SUPPLIES 4100 Instate Travel 4125 Out of State Travel 4150 Employee Training 4175 Office Expenses 4200 Telecommunications 4250 Data Processing 4275 Publicity and Publications 4300 Professional Services 4325 Attorney General 4375 Employee Recruitment and De 4450 Fuels and Utilities 4475 Facilities Maintenance 4575 Agency Program Related S and 4650 Other Services and Supplies 4700 Expendable Prop 250 - 5000 Total Services and Supplies CAPITAL OUTLAY Total Capital Outlay SPECIAL PAYMENTS												
SERVICES AND SUPPLIES 4100 Instate Travel 4125 Out of State Travel 4150 Employee Training 4175 Office Expenses 4200 Telecommunications 4250 Data Processing 4275 Publicity and Publications 4300 Professional Services 4325 Attorney General 4375 Employee Recruitment and De 4450 Fuels and Utilities 4475 Facilities Maintenance 4575 Agency Program Related S and 4650 Other Services and Supplies 4700 Expendable Prop 250 - 5000 Total Services and Supplies CAPITAL OUTLAY Total Capital Outlay SPECIAL PAYMENTS			ries & Wa	-				84,842	(84,842)			-
SERVICES AND SUPPLIES 4100 Instate Travel 4125 Out of State Travel 4150 Employee Training 4175 Office Expenses 4200 Telecommunications 4250 Data Processing 4275 Publicity and Publications 4300 Professional Services 4325 Attorney General 4375 Employee Recruitment and De 4450 Fuels and Utilities 4475 Facilities Maintenance 4575 Agency Program Related S and 4650 Other Services and Supplies 4700 Expendable Prop 250 - 5000 Total Services and Supplies CAPITAL OUTLAY Total Capital Outlay SPECIAL PAYMENTS				ppointmen	nts			2,154	(2,154)		-	_
SERVICES AND SUPPLIES 4100 Instate Travel 4125 Out of State Travel 4150 Employee Training 4175 Office Expenses 4200 Telecommunications 4250 Data Processing 4275 Publicity and Publications 4300 Professional Services 4325 Attorney General 4375 Employee Recruitment and De 4450 Fuels and Utilities 4475 Facilities Maintenance 4575 Agency Program Related S and 4650 Other Services and Supplies 4700 Expendable Prop 250 - 5000 Total Services and Supplies CAPITAL OUTLAY Total Capital Outlay SPECIAL PAYMENTS			rtime Payr					266	(266)		1	
SERVICES AND SUPPLIES 4100 Instate Travel 4125 Out of State Travel 4150 Employee Training 4175 Office Expenses 4200 Telecommunications 4250 Data Processing 4275 Publicity and Publications 4300 Professional Services 4325 Attorney General 4375 Employee Recruitment and De 4450 Fuels and Utilities 4475 Facilities Maintenance 4575 Agency Program Related S and 4650 Other Services and Supplies 4700 Expendable Prop 250 - 5000 Total Services and Supplies CAPITAL OUTLAY Total Capital Outlay SPECIAL PAYMENTS			Other Diffe					4,094	(4,094)			-
SERVICES AND SUPPLIES 4100 Instate Travel 4125 Out of State Travel 4150 Employee Training 4175 Office Expenses 4200 Telecommunications 4250 Data Processing 4275 Publicity and Publications 4300 Professional Services 4325 Attorney General 4375 Employee Recruitment and De 4450 Fuels and Utilities 4475 Facilities Maintenance 4575 Agency Program Related S and 4650 Other Services and Supplies 4700 Expendable Prop 250 - 5000 Total Services and Supplies CAPITAL OUTLAY Total Capital Outlay SPECIAL PAYMENTS				ssessmer				18 17,029	(18) (17,029)			
SERVICES AND SUPPLIES 4100 Instate Travel 4125 Out of State Travel 4150 Employee Training 4175 Office Expenses 4200 Telecommunications 4250 Data Processing 4275 Publicity and Publications 4300 Professional Services 4325 Attorney General 4375 Employee Recruitment and De 4450 Fuels and Utilities 4475 Facilities Maintenance 4575 Agency Program Related S and 4650 Other Services and Supplies 4700 Expendable Prop 250 - 5000 Total Services and Supplies CAPITAL OUTLAY Total Capital Outlay SPECIAL PAYMENTS			al Security	ees Retire	Cont			6,630	(6,630)		+	
SERVICES AND SUPPLIES 4100 Instate Travel 4125 Out of State Travel 4150 Employee Training 4175 Office Expenses 4200 Telecommunications 4250 Data Processing 4275 Publicity and Publications 4300 Professional Services 4325 Attorney General 4375 Employee Recruitment and De 4450 Fuels and Utilities 4475 Facilities Maintenance 4575 Agency Program Related S and 4650 Other Services and Supplies 4700 Expendable Prop 250 - 5000 Total Services and Supplies CAPITAL OUTLAY Total Capital Outlay SPECIAL PAYMENTS				y raxes p Assessi	ments			28	(28)			
SERVICES AND SUPPLIES 4100 Instate Travel 4125 Out of State Travel 4150 Employee Training 4175 Office Expenses 4200 Telecommunications 4250 Data Processing 4275 Publicity and Publications 4300 Professional Services 4325 Attorney General 4375 Employee Recruitment and De 4450 Fuels and Utilities 4475 Facilities Maintenance 4575 Agency Program Related S and 4650 Other Services and Supplies 4700 Expendable Prop 250 - 5000 Total Services and Supplies CAPITAL OUTLAY Total Capital Outlay SPECIAL PAYMENTS			s Transit					1,250	(1,250)		 	
SERVICES AND SUPPLIES 4100 Instate Travel 4125 Out of State Travel 4150 Employee Training 4175 Office Expenses 4200 Telecommunications 4250 Data Processing 4275 Publicity and Publications 4300 Professional Services 4325 Attorney General 4375 Employee Recruitment and De 4450 Fuels and Utilities 4475 Facilities Maintenance 4575 Agency Program Related S and 4650 Other Services and Supplies 4700 Expendable Prop 250 - 5000 Total Services and Supplies CAPITAL OUTLAY Total Capital Outlay SPECIAL PAYMENTS			ble Benef					12,852	(12,852)		1	
SERVICES AND SUPPLIES 4100 Instate Travel 4125 Out of State Travel 4150 Employee Training 4175 Office Expenses 4200 Telecommunications 4250 Data Processing 4275 Publicity and Publications 4300 Professional Services 4325 Attorney General 4375 Employee Recruitment and De 4450 Fuels and Utilities 4475 Facilities Maintenance 4575 Agency Program Related S and 4650 Other Services and Supplies 4700 Expendable Prop 250 - 5000 Total Services and Supplies CAPITAL OUTLAY Total Capital Outlay SPECIAL PAYMENTS								,	, , ,			
4100 Instate Travel 4125 Out of State Travel 4150 Employee Training 4175 Office Expenses 4200 Telecommunications 4250 Data Processing 4275 Publicity and Publications 4300 Professional Services 4325 Attorney General 4375 Employee Recruitment and De 4450 Fuels and Utilities 4475 Facilities Maintenance 4575 Agency Program Related S and 4650 Other Services and Supplies 4700 Expendable Prop 250 - 5000 Total Services and Supplies CAPITAL OUTLAY Total Capital Outlay SPECIAL PAYMENTS							-	129,163	(129,163)	_	-	_
4100 Instate Travel 4125 Out of State Travel 4150 Employee Training 4175 Office Expenses 4200 Telecommunications 4250 Data Processing 4275 Publicity and Publications 4300 Professional Services 4325 Attorney General 4375 Employee Recruitment and De 4450 Fuels and Utilities 4475 Facilities Maintenance 4575 Agency Program Related S and 4650 Other Services and Supplies 4700 Expendable Prop 250 - 5000 Total Services and Supplies CAPITAL OUTLAY Total Capital Outlay SPECIAL PAYMENTS												
4125 Out of State Travel 4150 Employee Training 4175 Office Expenses 4200 Telecommunications 4250 Data Processing 4275 Publicity and Publications 4300 Professional Services 4325 Attorney General 4375 Employee Recruitment and De 4450 Fuels and Utilities 4475 Facilities Maintenance 4575 Agency Program Related S and 4650 Other Services and Supplies 4700 Expendable Prop 250 - 5000 Total Services and Supplies CAPITAL OUTLAY Total Capital Outlay SPECIAL PAYMENTS												
4125 Out of State Travel 4150 Employee Training 4175 Office Expenses 4200 Telecommunications 4250 Data Processing 4275 Publicity and Publications 4300 Professional Services 4325 Attorney General 4375 Employee Recruitment and De 4450 Fuels and Utilities 4475 Facilities Maintenance 4575 Agency Program Related S and 4650 Other Services and Supplies 4700 Expendable Prop 250 - 5000 Total Services and Supplies CAPITAL OUTLAY Total Capital Outlay SPECIAL PAYMENTS												
4150 Employee Training 4175 Office Expenses 4200 Telecommunications 4250 Data Processing 4275 Publicity and Publications 4300 Professional Services 4325 Attorney General 4375 Employee Recruitment and De 4450 Fuels and Utilities 4475 Facilities Maintenance 4575 Agency Program Related S and 4650 Other Services and Supplies 4700 Expendable Prop 250 - 5000 Total Services and Supplies CAPITAL OUTLAY Total Capital Outlay SPECIAL PAYMENTS								14,370	(14,370)			-
4175 Office Expenses 4200 Telecommunications 4250 Data Processing 4275 Publicity and Publications 4300 Professional Services 4325 Attorney General 4375 Employee Recruitment and De 4450 Fuels and Utilities 4475 Facilities Maintenance 4575 Agency Program Related S and 4650 Other Services and Supplies 4700 Expendable Prop 250 - 5000 Total Services and Supplies CAPITAL OUTLAY Total Capital Outlay SPECIAL PAYMENTS								976	(976)			-
4200 Telecommunications 4250 Data Processing 4275 Publicity and Publications 4300 Professional Services 4325 Attorney General 4375 Employee Recruitment and De 4450 Fuels and Utilities 4475 Facilities Maintenance 4575 Agency Program Related S and 4650 Other Services and Supplies 4700 Expendable Prop 250 - 5000 Total Services and Supplies CAPITAL OUTLAY Total Capital Outlay SPECIAL PAYMENTS Total Special Payments								4,488	(4,488)			
4250 Data Processing 4275 Publicity and Publications 4300 Professional Services 4325 Attorney General 4375 Employee Recruitment and De 4450 Fuels and Utilities 4475 Facilities Maintenance 4575 Agency Program Related S and 4650 Other Services and Supplies 4700 Expendable Prop 250 - 5000 Total Services and Supplies CAPITAL OUTLAY Total Capital Outlay SPECIAL PAYMENTS Total Special Payments								4,643	(4,643)		-	-
4275 Publicity and Publications 4300 Professional Services 4325 Attorney General 4375 Employee Recruitment and De 4450 Fuels and Utilities 4475 Facilities Maintenance 4575 Agency Program Related S and 4650 Other Services and Supplies 4700 Expendable Prop 250 - 5000 Total Services and Supplies CAPITAL OUTLAY Total Capital Outlay SPECIAL PAYMENTS Total Special Payments							1	438	(438)			-
4300 Professional Services 4325 Attorney General 4375 Employee Recruitment and De 4450 Fuels and Utilities 4475 Facilities Maintenance 4575 Agency Program Related S and 4650 Other Services and Supplies 4700 Expendable Prop 250 - 5000 Total Services and Supplies CAPITAL OUTLAY Total Capital Outlay SPECIAL PAYMENTS Total Special Payments							-	1,118	(1,118) (66,810)		-	-
4325 Attorney General 4375 Employee Recruitment and De 4450 Fuels and Utilities 4475 Facilities Maintenance 4575 Agency Program Related S and 4650 Other Services and Supplies 4700 Expendable Prop 250 - 5000 Total Services and Supplies CAPITAL OUTLAY Total Capital Outlay SPECIAL PAYMENTS Total Special Payments								66,810 13,101	(13,101)		+	
4375 Employee Recruitment and De 4450 Fuels and Utilities 4475 Facilities Maintenance 4575 Agency Program Related S and 4650 Other Services and Supplies 4700 Expendable Prop 250 - 5000 Total Services and Supplies CAPITAL OUTLAY Total Capital Outlay SPECIAL PAYMENTS Total Special Payments							ł	14,342	(14,342)		+	
4450 Fuels and Utilities 4475 Facilities Maintenance 4575 Agency Program Related S and 4650 Other Services and Supplies 4700 Expendable Prop 250 - 5000 Total Services and Supplies CAPITAL OUTLAY Total Capital Outlay SPECIAL PAYMENTS Total Special Payments	velon	n						1,949	(1,949)			
4475 Facilities Maintenance 4575 Agency Program Related S and 4650 Other Services and Supplies 4700 Expendable Prop 250 - 5000 Total Services and Supplies CAPITAL OUTLAY Total Capital Outlay SPECIAL PAYMENTS Total Special Payments	velop	P					1	27	(27)			_
4650 Other Services and Supplies 4700 Expendable Prop 250 - 5000 Total Services and Supplies CAPITAL OUTLAY Total Capital Outlay SPECIAL PAYMENTS Total Special Payments								488	(488)			-
4700 Expendable Prop 250 - 5000 Total Services and Supplies CAPITAL OUTLAY Total Capital Outlay SPECIAL PAYMENTS Total Special Payments	1 S							29,049	(29,049)			-
Total Services and Supplies CAPITAL OUTLAY Total Capital Outlay SPECIAL PAYMENTS Total Special Payments								1,411	(1,411)			_
CAPITAL OUTLAY Total Capital Outlay SPECIAL PAYMENTS Total Special Payments								1,346	(1,346)			-
CAPITAL OUTLAY Total Capital Outlay SPECIAL PAYMENTS Total Special Payments												
Total Capital Outlay SPECIAL PAYMENTS Total Special Payments							-	154,556	(154,556)	-	- 1	-
Total Capital Outlay SPECIAL PAYMENTS Total Special Payments												
SPECIAL PAYMENTS Total Special Payments							•	<u> </u>				
SPECIAL PAYMENTS Total Special Payments							 				 	
SPECIAL PAYMENTS Total Special Payments		-			1		_	_	_		_	
Total Special Payments							-	-	-	-	- 1	-
Total Special Payments												
					1		1				1	
							1				† †	
							_	_	_	_		_
TOTAL REQUESTS							_	\$283,719	(\$283,719)	\$0	\$0	\$0
TOTAL POSITIONS/FTE		Pos			FTE			+,-	(,,,,,,,,,,,,,,,,,,,,,,,,,,,,,,,,,,,,,,	Ψ.0	+ 0	Ψ-0
		- 00										

Director's Office

060 Technical Adjustments

Package Description

This package moves the Communications and Research Division (CARD) from the Director's Office to Central Services. As the Department evaluates the best way to provide reservation services to customers and how to best market State Parks to the general public, it became apparent that CARD should be part of Central Services.

	ESS	ENTI	AL A	ND POL	ICY P	ACKA	GE FI	SCAL	IMPAC	T SUMN	IARY		
D I N	060 T. I. I. I. I.									62400 100 10	20,00000		
Package No.	060 Technical Adjus	tments								63400-100-10-0 Directors Office			
PERSONAL SI	ERVICES									Directors Office	J.E		
Classification	Crown by	# of			Avg.	Avg.	Avg.					OF	All
No.	Classification Name	Pos.	FTE	Base Rate	Step	Salary	OPE	GF	LF	OF	FF	(Non-Ltd.)	Funds
110.	Classification Name	105.	1.112	Base Rate	зієр	Salary	OLE	GI.	1-1:	OI*	1.1.	(NOII-Ltd.)	Tunus
				Salaries & V	Vages				(505,047)	(785,313)			(1,290,360
				Temporary A		nts			(10,896)	(11,441)			(22,33
				Overtime Pa	~ ~				(1,348)				(2,764
				Empl Rel Bd		nts			(176)				(456
				Public Emple					(88,114)	_ `			(224,998
				Pension Bor					(32,121)	(/ /			(82,187
				Social Secur					(39,571)				(100,632
				Workers Co		ments			(216)			1	(552
				Mass Trans					(3,850)			1	(7,894
				Flexible Ben					(104,384)	\ /- /		1	(266,688
Total Persona	Services						I	-	(785,723)	(1,213,145)	-	-	(1,998,868
SERVICES AN	D STIPPLIES												
SERVICES AN	DSCITEES												
4100	Instate Travel								(32,312)	(33,928)			(66,240
4150	Employee Training								(18,405)	(19,326)			(37,731
4175	Office Expenses								(16,178)	(16,987)			(33,165
4200	Telecommunications								(1,718)	(1,804)			(3,522
4250	Data Processing								(5,658)	(5,941)			(11,599
4275	Publicity and Publication	ons							(343,991)	(361,198)			(705,189
4300	Professional Services								(46,687)	(49,022)			(95,709
4450	Fuels and Utilities								(135)	(141)			(276
4475	Facilities Maintenance								(2,467)	(2,590)			(5,057
4575	Agency Program Relate	ed S and S	S						(152,833)	(160,477)			(313,310
4650	Other Services and Sur	oplies							(2,603)	(2,734)			(5,337
4700	Expendable Prop 250 - :	5000							(1,873)	(1,966)			(3,839
Total Sarvica	s and Supplies			-				_	(624,860)	(656,114)		_	(1,280,974
Total Sel vice	запизирися								(024,800)	(050,114)		_	(1,200,274
CAPITALOU	ΓLAY			<u> </u>									
Total Capital	Outlay							_		_		_	
SPECIAL PAY	MENTS							_	1	1		_	
				-					+			+	
Total Special	Payments							_	-	-	-	-	-
TOTAL REO	TIFSTS			-				_	(\$1,410,583)	(\$1 869 259)	\$0	\$0	(\$3,279,842
TO LAD NEQ			_	Pos					(Ψ1, Ψ10, 203)	(41,007,237)	φU	φυ	(Ψυομ119042
TOTAL POSI	TIONS/ETE		(0)			FTE							

Director's Office

092 Statewide AG Adjustment

Package Description

Purpose:

The purpose of this package is to account for statewide adjustments.

How Achieved:

The agency's hourly billing rate from the Department of Justice (DOJ) was reduced based on changes made to DOJ's budget during the Governor's Budget phase.

Staffing Impact:

None.

Quantifying Results:

With reductions to charges from DOJ, more funding is available for operating the state park system.

Revenue Source:

<\$0> Lottery Funds, <\$0> Other Funds

This Package was not approved as part of the Legislatively Adopted Budget.

Director's Office

810 Statewide Adjustment

Package Description

Purpose:

The purpose of this package is to account for statewide adjustments.

How Achieved:

The agency's hourly billing rate from the Department of Justice (DOJ) was reduced based on changes made to DOJ's budget during the Legislatively Adopted Budget phase. In addition, the cost containment bill reduced in state and out of state travel budgets by 10%. Finally, the budget was reduced by 4.65% of salaries for a legislatively mandated "hiring slowdown"; in essence, this is an increase in the agency's projected vacancy saving.

Staffing Impact:

None.

Quantifying Results:

With reductions to charges from DOJ and to travel, more funding is available for operating the state park system or to accumulate in the Department's ending cash balance.

Revenue Source:

<\$9,437> Lottery funds, <\$9,909> Other Funds

	ESS	ENTL	AL AN	ND POL	ICY P	ACKA	GE FI	SCAL	IMPAC'	T SUMN	IARY		
Package No.	810 Statewide Adjust	ments								63400-100-10- Directors Offic			
PERSONAL S	ERVICES												
Classification No.	Group by Classification Name	# of Pos.	FTE	Base Rate	Avg. Step	Avg. Salary	Avg. OPE	GF	LF	OF	FF	OF (Non-Ltd.)	All Funds
Total Persona	l Services							_	-	-	-	-	
SERVICES AN	ND SUPPLIES												
4100 4125 4325	Instate Travel Out of State Travel Attorney General								(3,201) (493) (5,743)	(3,360) (518) (6,031)			(6,561) (1,011) (11,774)
Total Service	es and Supplies							-	(9,437)	(9,909)	-	-	(19,346)
CAPITAL OU	TLAY												
Total Capital	Outlay							-	-	-	-	-	-
SPECIAL PAY	MENTS												
Total Special	Payments							-	-	-	-	-	-
TOTAL REQ	UESTS							-	(\$9,437)	(\$9,909)	\$0	\$0	(\$19,346)
TOTAL POSI				Pos		FTE			. , ,	. , ,	•		. , ,

Director's Office

813 Policy Bills

Package Description

Purpose:

The purpose of this package is to establish the Office of Outdoor Recreation.

How Achieved:

The agency will follow the direction of HB 3350 (2017) and establish an Office of Outdoor Recreation within the Director's Office. The office will be responsible for the following:

- Coordinate outdoor recreation policy.
- Assist in developing or updating the outdoor recreation management strategies of the department.
- Collaborate with Oregon Tourism Commission and Travel Information Council to create forums for communicating recreation based initiatives and for sharing best practices.
- Serve as a clearinghouse and information center for outdoor recreation stakeholders.
- Develop data on social, economic and resource impacts of outdoor recreation in this state.
- Promote the health and social benefits of outdoor recreation
- Report activities to the Oregon Parks and Recreation Department Commission.

Staffing Impact:

Establish 1 Principal Executive Manager E, phased in October 1, 2017.

Quantifying Results:

With the establishment of the Office of Outdoor Recreation, the state will see increased coordination across government agencies and corporations interested in outdoor recreation.

Revenue	Source:
---------	---------

\$218,894 General Fund

	Ess	SENT	IAL A	ND POI	LICY P	PACK	AGE F	ISCAL I	MPAC'	ΓSUMM	IARY		
D. I. M	012 P.I. D.II									62400 100 10	00,00000		
Package No.	813 Policy Bills									63400-100-10- Directors Off			
PERSONAL S	ERVICES									Directors on			
Classification	Group by	# of			Avg.	Avg.	Avg.					OF	All
No.	Classification Name	Pos.	FTE	Base Rate	Step	Salary	OPE	GF	LF	OF	FF	(Non-Ltd.)	Funds
				Salaries & W	/ages			127,176					127,176
				Empl Rel Bd		nts		50				1	50
				Public Emplo				24,278				1 1	24,278
				Social Secur	ity Taxes			9,729					9,729
				Workers Co		nents		60					60
				Flexible Ben				29,169				1	29,169
		1		Reconciliation	on Adjustm	ent		763				-	763
Total Persona	l Services							191,225	_	-	_	- 1	191,225
								ĺ					, ,
SERVICES AN	ND SUPPLIES												
												1	
4100	Instate Travel							1,575					1,575
4150	Employee Training							630				+	630
4175 4200	Office Expenses Telecommunications							394 1,969				+	394 1,969
4475	Facilities Maintenance							5,250				+ +	5,250
4575	Agency Program Relat		2					4,813					4,813
4650	Other Services and Su		<u>, </u>					6,519				1 1	6,519
4700	Expendable Prop 250 -							6,519					6,519
T 4 1 G	10 1							27.660					27.660
Total Service	es and Supplies							27,669	-	-	-	-	27,669
CAPITAL OU	TLAY												
Total Capital	Outlay							_		_	_	 _ 	_
25tti Cupitai													
SPECIAL PAY	YMENTS										1		
												+	
Total Special	Payments							-	-	-	-	-	-
TOTAL DEC	AT TEXTER							210 00 4	Φ.0	.	4.0	Φ.0	¢210.004
TOTAL REQ				D	0.00	EEE		218,894	\$0	\$0	\$0	\$0	\$218,894
TOTAL POSI	HIONS/FTE		1	Pos	0.88	FTE							

DETAIL OF LOTTERY FUNDS, OTHER FUNDS, AND FEDERAL FUNDS REVENUE

Parks & Recreation Dept 2017-19 Biennium Agency Number: 63400 Cross Reference Number: 63400-100-10-00-00000

Source	2013-15 Actuals	2015-17 Leg Adopted Budget	2015-17 Leg Approved Budget	2017-19 Agency Request Budget	2017-19 Governor's Budget	2017-19 Leg Adopted Budget
Lottery Funds						_
Transfer In - Intrafund	-	-	39,522	_		904,444
Tsfr From Administrative Svcs	1,592,517	1,888,069	1,888,069	913,881	909,211	
Total Lottery Funds	\$1,592,517	\$1,888,069	\$1,927,591	\$913,881	\$909,211	\$904,444
Other Funds	0.400.044	2 904 820	2,884,839	951,156	951,156	941,247
Park User Fees	2,420,244	2,884,839	, ,	-	·	
Transfer In - Intrafund		-	60,788	4054 450	\$951,156	\$941,247
Total Other Funds	\$2,420,244	\$2,884,839	\$2,945,627	\$951,156	\$951,150	\$341,241

Facilities Maintenance

Facility Plan - Facilities Planning Narrative 107BF02 2017-19 Biennium

Agency Name

Oregon Parks and Recreation Department

- 1. What are the key drivers for your agency's facility needs, and how do you measure space/facility demand?
- A) Park Visitation Increasing visitation due to longer summer season and population growth requires increased levels of preventive maintenance and accelerates the aging of our infrastructure. Facilities such as utilities struggle to keep up with the increased demand.
- B) Increases in space are not generally needed as increased visitation has not meant an increase to staffing levels or major infrastructure.
- 2. What are the key facility-related challenges over the next 10-years? (Please answer in order of priority)
- A) Aging infrastructure Key infrastructure such as utilities and restroom facilities that have far exceeded their useful lifespan.
- B) Emerging maintenance As the Backlog is bought down emerging maintenance has increased and is quickly exceeding backlog costs.
- C) As demand maintenance increases due to visitation staffing levels remain constant. Other areas such as preventive maintenance start to suffer.
- 3. What do you need to meet these challenges?
- A) Adequate funding as to meet the emergent maintenance needs Just because backlog has been significantly reduced doesn't mean the aging facility issue is cured.
- B) Staffing levels need to be increased as to meet increased usage due to longer seasons.

Facility Plan - Facility Summary Report 107BF16a 2017-19 Biennium

gency Name	Oregon Parks and Recreat	tion Department		
able A: Owned Assets Over \$1M CRV	FY 2016 DATA			
Total Number of Facilities Over \$1M	19			
Current Replacement Value \$ (CRV)	1 \$59,981,249	Source	4 Risk	Risk or FCA
Total Gross Square Feet (GSF)	98,389		<u> </u>	
Office/Administrative Usable Square Feet (USF)	2 1000	Estimate/Actual	5 0.010163738	% USF/GSF
,				* 1000 based on Rooster
				Rock and individual
Occupants Resition Count (RC)	3	Office/Admin USF/PC	6 66.6666667	sencedary office locations
Occupants Position Count (PC)	3 15		6 66.6666667	(desks)
		or Agency Measure	7	
able B: Owned facilities under \$1M CRV				
Number of Facilities Under \$1M	1			
CRV	1 \$0			
GSF	31,500			
ble C: Leased Facilities				
Total Rentable SF	8 3000			
Total 2017-2019Biennial Lease Cost	48000			
Additional 2015-2017 Costs for Lease Properties (O&M)	9 NA			•
Office/Administrative Usable Square Feet (USF)	2 3000	Estimate/Actual		% USF/GSF
Occupants Position Count (PC)	3 12	Office/Admin USF/PC	6 250	
Definitions				
Definitions	Current Replacement Valu	e Reported to Risk Managen	nent or Calculated Replacemen	t Value Reported from iPlan Facility
CRV	1 Conditions Assessment (,
5	•	<u> </u>	inistrative uses. Area of a floor o	ccupiable by a tenant where personnel or
I	furniture are normally hous	sea plus bullaing amenity are	as that are convertible to occuba	ill area and not required by code or for the
USF	furniture are normally hous poperations of a building. If		as that are convertible to occupa centage.	it area and not required by code or for the
USF Occupant Postion Count (PC)	2 operations of a building. If	not known, estimate the per	•	
	2 operations of a building. If	not known, estimate the pered Budget (LAB) Position Cou	centage.	
Occupant Postion Count (PC)	 2 operations of a building. If 3 Total Legislatively Approve 4 Enter Source of CRV as "F 5 Use actual USF % of USF 	not known, estimate the per ed Budget (LAB) Position Cou Risk" or "FCA" to GSF, if available. If not k	centage. unt within the buildings or leases nown, estimate the percentage.	as applicable.
Occupant Postion Count (PC) Source	 2 operations of a building. If 3 Total Legislatively Approve 4 Enter Source of CRV as "F 5 Use actual USF % of USF 	not known, estimate the per ed Budget (LAB) Position Cou Risk" or "FCA" to GSF, if available. If not k	centage. unt within the buildings or leases nown, estimate the percentage.	
Occupant Postion Count (PC) Source	 2 operations of a building. If 3 Total Legislatively Approve 4 Enter Source of CRV as "F 5 Use actual USF % of USF 	not known, estimate the per ed Budget (LAB) Position Cou Risk" or "FCA" to GSF, if available. If not k	centage. unt within the buildings or leases nown, estimate the percentage.	as applicable.
Occupant Postion Count (PC) Source Estimate/Actual	2 operations of a building. If 3 Total Legislatively Approve 4 Enter Source of CRV as "F 5 Use actual USF % of USF Divide your USF by your po	inot known, estimate the per d Budget (LAB) Position Cou Risk" or "FCA" to GSF, if available. If not k osition count. If office/admin	centage. unt within the buildings or leases nown, estimate the percentage. space is a less than 10% of you	as applicable.
Occupant Postion Count (PC) Source Estimate/Actual Office/Administrative USF/PC	 2 operations of a building. If 3 Total Legislatively Approve 4 Enter Source of CRV as "F 5 Use actual USF % of USF Divide your USF by your per "Agency Measure". 7 If not using USF/PC, insert 	inot known, estimate the per d Budget (LAB) Position Cou Risk" or "FCA" to GSF, if available. If not k osition count. If office/admin	centage. unt within the buildings or leases nown, estimate the percentage. space is a less than 10% of you d in 107BF02 question #1.	as applicable.

O&M

9 Total Operations and Maintenance Costs for facilities including all maintenance, utilities and janitorial

Facility Plan - Facility O&M/DM Report 107B16b 2017-19 Biennium

Agency Name

Facilities Operations and Maintenance (O&M) Budget excluding Capital Improvements and Deferred Maintenance

Personal Services (PS) Operations and Maintenance Services and Supplies (S&S) Operations and Maintenance Utilities not included in PS and S\$S above

> Total O&M O&M \$/SF

Oregon Parks & Recreation Department

1	2013-15 Actual	2015-17 LAB	2017-19 Budgeted	2019-21 Projected	
	\$47,165,618	\$52,487,770	\$60,392,811	\$66,994,037	
	\$20,468,888	\$15,787,357	\$17,785,349	\$18,461,192	
	\$1,678,860	\$979,673	\$1,024,955	\$1,063,903	
	\$69,313,366	\$69,254,800	\$79,203,115	\$86,519,132	
	\$704.48	\$703.89	\$805.00	\$879.36	

^{*} OPRD does not separate OEM by buildings alone, includes total asset maintenance

Total O&M SF

98,389

98,389 Include only the SF for which your agency provides O&M funding.

O&M Estimated Fund Split Percentage %

	General Fund	Lottery Fund	Other Funds	Federal Funds
2	0	39.14	60.86	0

Note: %'s vary by biennium

Total Short and Long Term Deferred Maintenance Plan for Facilities Value Over \$1M

Priorities 1-3 - Currently, Potentially and Not Yet Critical
Priority 4 - Seismic & Natural Hazard

Priority 5 - Modernization

Total Priority Need

Facility Condition Index (Priority 1-3 Needs/CRV)

3	Current Costs (2016)	Ten Year Projection	2017-19 Budgeted	2019-21 Projected
4,5,6	\$0	\$0	\$0	TBD
7	TBD	TBD	\$0	TBD
8	\$0	TBD	\$0	TBD
	\$0	\$0	\$0	TBD
9	0.000%	0.000%		

Assets Over \$1M CRV

\$59,981,249 Current Replacement Value Reported to Risk or Calculated Replacement Value

Reported from Facility Conditions Assessment (FCA)

Process/Software for routine maintenance (O&M)

Process/Software for deferred maintenance/renewal

Process for funding facilities maintenance

Oregon Parks and Recreation Information System (OPRIS). Maintenance Software	Provide narrative
Oregon Parks and Recreation Information System (OPRIS). Maintenance Software	Provide narrative
Field Investment Fund, Preventive Maintenance Fund, and Operations Funding	Provide narrative

Definitions

O&M Estimated Fund Split Percentage % 2 Show the fund split by percentage of fund source allocated to facility O&M for your agency Total Short and Long Term Maintenance and Deferred Maintenance Plan for Facilities Value Over \$1M 3 All Maintenance excluding routine O&M costs From the Budget Instruction: Priority One projects are conditions that require immediate action in order to address code and accessibility violations that affect life safety. Building emelope issues (roof, sides, windows and doors) 4 that pose immediate safety concerns should be included in this category. From the Budget Instruction: Priority Two projects are to be undertaken in the near future to maintain the integrity of the facility and accommodate current agency program requirements. Included are systems that are functioning improperly or at limited capacity, and if not addressed, will cause additional system deterioration and added repair costs. Also included are significant building envelope issues (roof, sides, windows and doors) that, if not seasoes, will cause additional system deterioration and added repair costs. From the Budget Instructions: Priority Three projects could be undertaken in the near to mid-term future to maintain the integrity of a building and to address building systems, building components and site work that have eached or exceeded their useful life based on industry standards, but are still functioning in some capacity. These projects may require attention currently to avoid deterioration, potential downtime and consequently higher costs if 6 corrective action is deferred. From the Budget instructions: Priority Four projects improve seismic performance of buildings constructed prior to 1995 building code changes to protect occupants, minimize building damage and speed recovery after a major of earthquake. Projects also include those that mitigate significant flood hazards. From the Budget Instructions: Priority Five projects are alterations or replacement of buildings components to the existing conditio	Dominions	
building (roof, siding, windows, etc.): interior systems (electrical, mechanical, interior walls, doors, etc.): roads and ground (groundskeeper, parking lots, sidewalks, etc.) and centrally operated systems (electrical, mechanical, etc.). Agencies with singlificant facilities may include support staff if directly associated with facilities maintenance of a city of the facilities. Do not include other overhead costs such as accounting, central government charges, etc. 2 Show the fund split by percentage of fund source allocated to facility O&M for your agency. 3 All Maintenance Plan for Facilities Value Over \$1M 3 All Maintenance excluding routine O&M costs From the Budget Instruction: Priority One projects are conditions that require immediate action in order to address code and accessibility oblidions that affect life safety. Building envelope issues (roof, sides, windows and doors) that pose immediate safety concerns should be included in this category. From the Budget Instruction: Priority Two projects are to be undertaken in the near future to maintain the integrity of the facility and accommodate current appropriate program requirements. Included are systems that are functioning improperty or at limited capacity, and if not addressed, will cause additional system deterioration and added repair costs. Also included are significant building envelope issues (roof, sides, windows and doors) that, if not addressed, will cause additional system deterioration and added repair costs. 4 Priority Three: Necessary - Not yet Critical 5 From the Budget Instructions: Priority Tiree projects could be undertaken in the near to mid-term future to maintain the integrity of a building and to address building systems, building components and site work that have earhed or exceeded their useful life based on industry standards, but are still functioning in some capacity. These projects may require attention currently to avoid deterioration, potential downtime and consequently higher costs if earthquake. Projects also inc		
and ground (groundskeeper, parking lots, sidewalks, etc.) and centrally operated systems (electrical, mechanical, etc.). Agencies with significant facilities may include support staff if directly associated with facilities maintenance activities. Do not include other overhead costs such as accounting, central government charges, etc. 2 Show the fund split by percentage of fund source allocated to facility O&M for your agency Total Short and Long Term Maintenance and Deferred Maintenance Plan for Facilities Value Over \$1M 3 All Maintenance excluding routine O&M costs From the Budget Instruction: Priority One projects are conditions that require immediate action in order to address code and accessibility violations that affect life safety. Building envelope issues (roof, sides, windows and doors) 4 that pose immediate safety concerns should be included in this category. From the Budget Instruction: Priority Proprojects are to be undertaken in the near future to maintain the integrity of the facility and accommodate current agency program requirements. Included are systems that are functioning improperly or at larginificant building envelope issues (roof, sides, windows and doors) that, if not saddressed, will cause additional system deterioration and added repair costs. Also included are significant building envelope issues (roof, sides, windows and doors) that, if not saddressed, will cause additional system deterioration and added repair costs. From the Budget Instructions: Priority Three projects could be undertaken in the near to mid-term future to maintain the integrity of a building envelope issues (roof, sides, windows and doors) that, if not maintain the integrity of a building and to address building systems, building components and site work that have eached or exceeded their useful life based on industry standards, but are still functioning in some capacity. These projects may require attention currently to avoid deterioration, potential downtime and consequently higher costs if excellent and pr		
et c). Agencies with significant facilities may include support staff if directly associated with facilities maintenance activities. Do not include other overhead costs such as accounting, central government charges, etc. 2 Show the fund split by percentage of fund source allocated to facility O&M for your agency Total Short and Long Term Maintenance and Deferred Maintenance Plan for Facilities Value Over \$1M 3 All Maintenance excluding routine O&M costs From the Budget Instruction. Priority One projects are conditions that require immediate action in order to address code and accessibility violations that affect life safety. Building envelope issues (rod, sides, windows and doors) 4 that pose immediate safety concerns should be included in this category. From the Budget Instruction: Priority Two projects are to be undertaken in the near future to maintain the integrity of the facility and accommodate current agency program requirements. Included are systems that are functioning improperly or at limited capacity, and if not addressed, will cause additional system deterioration and added repair costs. From the Budget Instructions: Priority Three projects could be undertaken in the near future to maintain the integrity of a building and to address building systems, building components and site work that have eached or exceeded their useful life based on industry standards, but are still functioning in some capacity. These projects may require attention currently to avoid deterioration, potential downtime and consequently higher costs if corrective action is deferred. Priority Four: Seismic and Natural Hazard Remediation 4 From the Budget Instructions: Priority Four projects improve seismic performance of buildings constructed prior to 1995 building components of building some capacity. These projects are alterations or replacement of facilities solely to implement new or higher standards in culcude system and asethetic upgrades which represent sensible improvements to the existing components that typically l		
O&M Estimated Fund Split Percentage % 2 Show the fund split by percentage of fund source allocated to facility O&M for your agency Total Short and Long Term Maintenance and Deferred Maintenance Plan for Facilities Value Over \$1M 3 All Maintenance excluding routine O&M costs From the Budget Instruction: Priority One projects are conditions that require immediate action in order to address code and accessibility violations that affect life safety. Building envelope issues (roof, sides, windows and doors) 4 that pose immediate safety concerns should be included in this category. From the Budget Instruction: Priority Two projects are to be undertaken in the near future to maintain the integrity of the facility and accommodate current agency program requirements. Included are systems that are functioning improperly or at limited capacity, and if not addressed, will cause additional system deterioration and added repair costs. Also included are significant building envelope issues (roof, sides, windows and doors) that, if not 5 addressed, will cause additional system deterioration and added repair costs. From the Budget Instructions: Priority Three projects could be undertaken in the near to mid-term future to maintain the integrity of a building and to address building systems, building components and site work that have eached or exceeded their useful life based on industry standards, but are still functioning in some capacity. These projects may require attention currently to avoid deterioration, potential downtime and consequently higher costs if 6 corrective action is deferred. From the Budget Instructions: Priority Four projects improve seismic performance of buildings constructed prior to 1995 building code changes to protect occupants, minimize building damage and speed recovery after a major earthquake. Projects also include those that mitigate significant flood hazards. From the Budget Instructions: Priority Five projects are alterations or replacement of facilities solely to implement new or highe		
Total Short and Long Term Maintenance and Deferred Maintenance Plan for Facilities Value Over \$1M 3 All Maintenance excluding routine O&M costs From the Budget Instruction: Priority Two projects are conditions that require immediate action in order to address code and accessibility violations that affect life safety. Building envelope issues (roof, sides, windows and doors) 4 that pose immediate safety concerns should be included in this category. From the Budget Instruction: Priority Two projects are to be undertaken in the near future to maintain the integrity of the facility and accommodate current agency program requirements. Included are systems that are functioning improperly or at limited capacity, and if not addressed, will cause additional system deterioration and added repair costs. Also included are significant building envelope issues (roof, sides, windows and doors) that, if not addressed, will cause additional system deterioration and added repair costs. Also included are significant building envelope issues (roof, sides, windows and doors) that, if not addressed, will cause additional system deterioration and added repair costs. Also included are significant building and to address building systems, building components and site work that have eached or exceeded their useful life based in industry standards, but are still functioning in some capacity. These projects may require attention currently to avoid deterioration, potential downtime and consequently higher costs if 6 corrective action is deferred. Priority Four: Seismic and Natural Hazard Remediation 7 earthquake. Projects also include those that mitigate significant flood hazards. From the Budget Instructions: Priority Five projects are alterations or replacement of facilities solely to implement new or higher standards to accommodate new functions, significantly improve existing functionality as well as replacement of building components that typically last more than 50 years (such as the building structure or foundations). These stan	Facilities Operations and Maintenance Budget	1 activities. Do not include other overhead costs such as accounting, central government charges, etc.
All Maintenance Plan for Facilities Value Over \$1M All Maintenance excluding routine O&M costs From the Budget Instruction: Priority One projects are conditions that require immediate action in order to address code and accessibility volations that affect life safety. Building envelope issues (roof, sides, windows and doors) that pose immediate safety concerns should be included in this category. From the Budget Instruction: Priority Two projects are to be undertaken in the near future to maintain the integrity of the facility and accommodate current agency program requirements. Included are systems that are functioning improperly or at limited capacity, and if not addressed, will cause additional system deterioration and added repair costs. Also included are significant building envelope issues (roof, sides, windows and doors) that, if not addressed, will cause additional system deterioration and added repair costs. From the Budget Instructions: Priority Three projects could be undertaken in the near to mid-term future to maintain the integrity of a building and to address building systems, building components and site work that have eached or exceeded their useful life based on industry standards, but are still functioning in some capacity. These projects may require attention currently to avoid deterioration, potential downtime and consequently higher costs if excretive action is deferred. From the Budget Instructions: Priority Four projects improve seismic performance of buildings constructed prior to 1995 building code changes to protect occupants, minimize building damage and speed recovery after a major earth projects are alterations or replacement of facilities solely to implement new or higher standards to accommodate new functions, significantly improve existing functionality as well as replacement of building components that typically last more than 50 years (such as the building structure or foundations). These standards include system and aesthetic upgrades which represent sensible improvements	O&M Estimated Fund Split Percentage %	2 Show the fund split by percentage of fund source allocated to facility O&M for your agency
From the Budget Instruction: Priority One projects are conditions that require immediate action in order to address code and accessibility violations that affect life safety. Building envelope issues (roof, sides, windows and doors) 4 that pose immediate safety concerns should be included in this category. From the Budget Instruction: Priority Two projects are to be undertaken in the near future to maintain the integrity of the facility and accommodate current agency program requirements. Included are systems that are functioning improperly or at limited capacity, and if not addressed, will cause additional system deterioration and added repair costs. Also included are significant building envelope issues (roof, sides, windows and doors) that, if not addressed, will cause additional system deterioration and added repair costs. From the Budget Instructions: Priority Three projects could be undertaken in the near to mid-term future to maintain the integrity of a building and to address building systems, building components and site work that have eached or exceeded their useful life based on industry standards, but are still functioning in some capacity. These projects may require attention currently to avoid deterioration, potential downtime and consequently higher costs if corrective action is deferred. From the Budget Instructions: Priority Four projects improve seismic performance of buildings constructed prior to 1995 building code changes to protect occupants, minimize building damage and speed recovery after a major earthquake. Projects also include those that mitigate significantly improve existing functionality as well as replacement of building components that typically last more than 50 years (such as the building structure or foundations). These standards include system and aesthetic upgrades which represent sensible improvements to the existing condition. These projects improve the overall usability and reduce long-term maintenance requirements. As on the projects is an ordital than the restent f	Total Short and Long Term Maintenance and Deferred	
Priority One: Currently Critical 4 that pose immediate safety concerns should be included in this category. From the Budget Instruction: Priority Two projects are to be undertaken in the near future to maintain the integrity of the facility and accommodate current agency program requirements. Included are systems that are functioning improperly or at limited capacity, and if not addressed, will cause additional system deterioration and added repair costs. Also included are significant building envelope issues (roof, sides, windows and doors) that, if not addressed, will cause additional system deterioration and added repair costs. From the Budget Instructions: Priority Three projects could be undertaken in the near to mid-term future to maintain the integrity of a building and to address building systems, building components and site work that have eached or exceeded their useful life based on industry standards, but are still functioning in some capacity. These projects may require attention currently to avoid deterioration, potential downtime and consequently higher costs if corrective action is deferred. Priority Four: Seismic and Natural Hazard Remediation Priority Four: Seismic and Natural Hazard Remediation 7 earthquake. Projects also include those that mitigate significant flood hazards. From the Budget Instructions: Priority Five projects are alterations or replacement of facilities solely to implement new or higher standards to accommodate new functions, significantly improve existing functionality as well as a replacement of building components that typically last more than 50 years (such as the building structure or foundations). These standards include system and aesthetic upgrades which represent sensible improvements to the existing condition. These projects improve the overall usability and reduce long-term maintenance requirements. Given the significant nature of these projects, the work typically addresses deficiencies that do not conform to current codes, but are 'grandfathered' in thei	Maintenance Plan for Facilities Value Over \$1M	3 All Maintenance excluding routine O&M costs
Priority One: Currently Critical 4 that pose immediate safety concerns should be included in this category. From the Budget Instruction: Priority Two projects are to be undertaken in the near future to maintain the integrity of the facility and accommodate current agency program requirements. Included are systems that are functioning improperly or at limited capacity, and if not addressed, will cause additional system deterioration and added repair costs. Also included are significant building envelope issues (roof, sides, windows and doors) that, if not addressed, will cause additional system deterioration and added repair costs. From the Budget Instructions: Priority Three projects could be undertaken in the near to mid-term future to maintain the integrity of a building and to address building systems, building components and site work that have eached or exceeded their useful life based on industry standards, but are still functioning in some capacity. These projects may require attention currently to avoid deterioration, potential downtime and consequently higher costs if 6 corrective action is deferred. Priority Four: Seismic and Natural Hazard Remediation Priority Four: Seismic and Natural Hazard Remediation 7 earthquake. Projects also include those that mitigate significant flood hazards. From the Budget Instructions: Priority Five projects are alterations or replacement of facilities solely to implement new or higher standards to accommodate new functions, significantly improve existing functionality as well as replacement of building components that typically last more than 50 years (such as the building structure or foundations). These standards include system and aesthetic upgrades which represent sensible improvements to the existing condition. These projects improve the overall usability and reduce long-term maintenance requirements. Given the significant nature of these projects, the work typically addresses deficiencies that do not conform to current codes, but are 'grandfathered' in thei		From the Budget Instruction: Priority One projects are conditions that require immediate action in order to address
From the Budget Instruction: Priority Two projects are to be undertaken in the near future to maintain the integrity of the facility and accommodate current agency program requirements. Included are systems that are functioning improperly or at limited capacity, and if not addressed, will cause additional system deterioration and added repair costs. Also included are significant building envelope issues (roof, sides, windows and doors) that, if not addressed, will cause additional system deterioration and added repair costs. From the Budget Instructions: Priority Three projects could be undertaken in the near to mid-term future to maintain the integrity of a building and to address building systems, building components and site work that have eached or exceeded their useful life based on industry standards, but are still functioning in some capacity. These projects may require attention currently to avoid deterioration, potential downtime and consequently higher costs if corrective action is deferred. From the Budget Instructions: Priority Four projects improve seismic performance of buildings constructed prior to 1995 building code changes to protect occupants, minimize building damage and speed recovery after a major Priority Four: Seismic and Natural Hazard Remediation 7 earthquake. Projects also include those that mitigate significant flood hazards. From the Budget Instructions: Priority Five projects are alterations or replacement of facilities solely to implement new or higher standards to accommodate new functions, significantly improve existing functionality as well as replacement of building components that typically last more than 50 years (such as the building structure or foundations). These standards include system and aesthetic upgrades which represent sensible improvements to the existing condition. These projects improve the overall usability and reduce long-term maintenance requirements. Given the significant nature of these projects, the work typically addresses deficiencies that do not c		code and accessibility violations that affect life safety. Building envelope issues (roof, sides, windows and doors)
of the facility and accommodate current agency program requirements. Included are systems that are functioning improperly or at limited capacity, and if not addressed, will cause additional system deterioration and added repair costs. Also included are significant building envelope issues (roof, sides, windows and doors) that, if not addressed, will cause additional system deterioration and added repair costs. From the Budget Instructions: Priority Three projects could be undertaken in the near to mid-term future to maintain the integrity of a building and to address building systems, building components and site work that have eached or exceeded their useful life based on industry standards, but are still functioning in some capacity. These projects may require attention currently to avoid deterioration, potential downtime and consequently higher costs if corrective action is deferred. From the Budget Instructions: Priority Four projects improve seismic performance of buildings constructed prior to 1995 building code changes to protect occupants, minimize building damage and speed recovery after a major Priority Four: Seismic and Natural Hazard Remediation 7 earthquake. Projects also include those that mitigate significant flood hazards. From the Budget Instructions: Priority Five projects are alterations or replacement of facilities solely to implement new or higher standards to accommodate new functions, significantly improve existing functionality as well as replacement of building components that typically last more than 50 years (such as the building structure or foundations). These standards include system and aesthetic upgrades which represent sensible improvements to the existing condition. These projects improve the overall usability and reduce long-term maintenance requirements. Given the significant nature of these projects, the work typically addresses deficiencies that do not conform to current codes, but are 'grandfathered' in their existing condition to the extent feasible.	Priority One: Currently Critical	that pose immediate safety concerns should be included in this category.
improperly or at limited capacity, and if not addressed, will cause additional system deterioration and added repair costs. Also included are significant building envelope issues (roof, sides, windows and doors) that, if not addressed, will cause additional system deterioration and added repair costs. From the Budget Instructions: Priority Three projects could be undertaken in the near to mid-term future to maintain the integrity of a building and to address building systems, building components and site work that have eached or exceeded their useful life based on industry standards, but are still functioning in some capacity. These projects may require attention currently to avoid deterioration, potential downtime and consequently higher costs if corrective action is deferred. From the Budget Instructions: Priority Four projects improve seismic performance of buildings constructed prior to 1995 building code changes to protect occupants, minimize building damage and speed recovery after a major Priority Four: Seismic and Natural Hazard Remediation 7 earthquake. Projects also include those that mitigate significant flood hazards. From the Budget Instructions: Priority Five projects are alterations or replacement of facilities solely to implement new or higher standards to accommodate new functions, significantly improve existing functionality as well as replacement of building components that typically last more than 50 years (such as the building structure or foundations). These standards include system and aesthetic upgrades which represent sensible improvements to the existing condition. These projects improve the overall usability and reduce long-term maintenance requirements. Given the significant nature of these projects, the work typically addresses deficiencies that do not conform to current codes, but are 'grandfathered' in their existing condition to the extent feasible.		From the Budget Instruction: Priority Two projects are to be undertaken in the near future to maintain the integrity
costs. Also included are significant building envelope issues (roof, sides, windows and doors) that, if not 5 addressed, will cause additional system deterioration and added repair costs. From the Budget Instructions: Priority Three projects could be undertaken in the near to mid-term future to maintain the integrity of a building and to address building systems, building components and site work that have eached or exceeded their useful life based on industry standards, but are still functioning in some capacity. These projects may require attention currently to avoid deterioration, potential downtime and consequently higher costs if 6 corrective action is deferred. From the Budget Instructions: Priority Four projects improve seismic performance of buildings constructed prior to 1995 building code changes to protect occupants, minimize building damage and speed recovery after a major Priority Four: Seismic and Natural Hazard Remediation 7 earthquake. Projects also include those that mitigate significant flood hazards. From the Budget Instructions: Priority Five projects are alterations or replacement of facilities solely to implement new or higher standards to accommodate new functions, significantly improve existing functionality as well as replacement of building components that typically last more than 50 years (such as the building structure or foundations). These standards include system and aesthetic upgrades which represent sensible improvements to the existing condition. These projects improve the overall usability and reduce long-term maintenance requirements. Given the significant nature of these projects, the work typically addresses deficiencies that do not Priority Five: Modernization 8 conform to current codes, but are 'grandfathered' in their existing condition to the extent feasible.		of the facility and accommodate current agency program requirements. Included are systems that are functioning
Addressed, will cause additional system deterioration and added repair costs. From the Budget Instructions: Priority Three projects could be undertaken in the near to mid-term future to maintain the integrity of a building and to address building systems, building components and site work that have eached or exceeded their useful life based on industry standards, but are still functioning in some capacity. These projects may require attention currently to avoid deterioration, potential downtime and consequently higher costs if corrective action is deferred. From the Budget Instructions: Priority Four projects improve seismic performance of buildings constructed prior to 1995 building code changes to protect occupants, minimize building damage and speed recovery after a major Priority Four: Seismic and Natural Hazard Remediation From the Budget Instructions: Priority Five projects are alterations or replacement of facilities solely to implement new or higher standards to accommodate new functions, significantly improve existing functionality as well as replacement of building components that typically last more than 50 years (such as the building structure or foundations). These standards include system and aesthetic upgrades which represent sensible improvements to the existing condition. These projects improve the overall usability and reduce long-term maintenance requirements. Given the significant nature of these projects, the work typically addresses deficiencies that do not conform to current codes, but are 'grandfathered' in their existing condition to the extent feasible.		improperly or at limited capacity, and if not addressed, will cause additional system deterioration and added repair
From the Budget Instructions: Priority Three projects could be undertaken in the near to mid-term future to maintain the integrity of a building and to address building systems, building components and site work that have eached or exceeded their useful life based on industry standards, but are still functioning in some capacity. These projects may require attention currently to avoid deterioration, potential downtime and consequently higher costs if corrective action is deferred. From the Budget Instructions: Priority Four projects improve seismic performance of buildings constructed prior to 1995 building code changes to protect occupants, minimize building damage and speed recovery after a major Priority Four: Seismic and Natural Hazard Remediation 7 earthquake. Projects also include those that mitigate significant flood hazards. From the Budget Instructions: Priority Five projects are alterations or replacement of facilities solely to implement new or higher standards to accommodate new functions, significantly improve existing functionality as well as replacement of building components that typically last more than 50 years (such as the building structure or foundations). These standards include system and aesthetic upgrades which represent sensible improvements to the existing condition. These projects improve the overall usability and reduce long-term maintenance requirements. Given the significant nature of these projects, the work typically addresses deficiencies that do not conform to current codes, but are 'grandfathered' in their existing condition to the extent feasible.		costs. Also included are significant building envelope issues (roof, sides, windows and doors) that, if not
maintain the integrity of a building and to address building systems, building components and site work that have eached or exceeded their useful life based on industry standards, but are still functioning in some capacity. These projects may require attention currently to avoid deterioration, potential downtime and consequently higher costs if corrective action is deferred. From the Budget Instructions: Priority Four projects improve seismic performance of buildings constructed prior to 1995 building code changes to protect occupants, minimize building damage and speed recovery after a major Priority Four: Seismic and Natural Hazard Remediation From the Budget Instructions: Priority Five projects are alterations or replacement of facilities solely to implement new or higher standards to accommodate new functions, significantly improve existing functionality as well as replacement of building components that typically last more than 50 years (such as the building structure or foundations). These standards include system and aesthetic upgrades which represent sensible improvements to the existing condition. These projects improve the overall usability and reduce long-term maintenance requirements. Given the significant nature of these projects, the work typically addresses deficiencies that do not conform to current codes, but are 'grandfathered' in their existing condition to the extent feasible.	Priority Two: Potentially Critical	5 addressed, will cause additional system deterioration and added repair costs.
eached or exceeded their useful life based on industry standards, but are still functioning in some capacity. These projects may require attention currently to avoid deterioration, potential downtime and consequently higher costs if corrective action is deferred. From the Budget Instructions: Priority Four projects improve seismic performance of buildings constructed prior to 1995 building code changes to protect occupants, minimize building damage and speed recovery after a major Priority Four: Seismic and Natural Hazard Remediation 7 earthquake. Projects also include those that mitigate significant flood hazards. From the Budget Instructions: Priority Five projects are alterations or replacement of facilities solely to implement new or higher standards to accommodate new functions, significantly improve existing functionality as well as replacement of building components that typically last more than 50 years (such as the building structure or foundations). These standards include system and aesthetic upgrades which represent sensible improvements to the existing condition. These projects improve the overall usability and reduce long-term maintenance requirements. Given the significant nature of these projects, the work typically addresses deficiencies that do not conform to current codes, but are 'grandfathered' in their existing condition to the extent feasible.		From the Budget Instructions: Priority Three projects could be undertaken in the near to mid-term future to
priority Three: Necessary - Not yet Critical Priority Three: Necessary - Not yet Critical From the Budget Instructions: Priority Four projects improve seismic performance of buildings constructed prior to 1995 building code changes to protect occupants, minimize building damage and speed recovery after a major Priority Four: Seismic and Natural Hazard Remediation From the Budget Instructions: Priority Five projects are alterations or replacement of facilities solely to implement new or higher standards to accommodate new functions, significantly improve existing functionality as well as replacement of building components that typically last more than 50 years (such as the building structure or foundations). These standards include system and aesthetic upgrades which represent sensible improvements to the existing condition. These projects improve the overall usability and reduce long-term maintenance requirements. Given the significant nature of these projects, the work typically addresses deficiencies that do not priority Five: Modernization Priority Five: Moderni		maintain the integrity of a building and to address building systems, building components and site work that have
Priority Three: Necessary - Not yet Critical 6 corrective action is deferred. From the Budget Instructions: Priority Four projects improve seismic performance of buildings constructed prior to 1995 building code changes to protect occupants, minimize building damage and speed recovery after a major Priority Four: Seismic and Natural Hazard Remediation 7 earthquake. Projects also include those that mitigate significant flood hazards. From the Budget Instructions: Priority Five projects are alterations or replacement of facilities solely to implement new or higher standards to accommodate new functions, significantly improve existing functionality as well as replacement of building components that typically last more than 50 years (such as the building structure or foundations). These standards include system and aesthetic upgrades which represent sensible improvements to the existing condition. These projects improve the overall usability and reduce long-term maintenance requirements. Given the significant nature of these projects, the work typically addresses deficiencies that do not conform to current codes, but are 'grandfathered' in their existing condition to the extent feasible.		eached or exceeded their useful life based on industry standards, but are still functioning in some capacity. These
From the Budget Instructions: Priority Four projects improve seismic performance of buildings constructed prior to 1995 building code changes to protect occupants, minimize building damage and speed recovery after a major 7 earthquake. Projects also include those that mitigate significant flood hazards. From the Budget Instructions: Priority Five projects are alterations or replacement of facilities solely to implement new or higher standards to accommodate new functions, significantly improve existing functionality as well as replacement of building components that typically last more than 50 years (such as the building structure or foundations). These standards include system and aesthetic upgrades which represent sensible improvements to the existing condition. These projects improve the overall usability and reduce long-term maintenance requirements. Given the significant nature of these projects, the work typically addresses deficiencies that do not conform to current codes, but are 'grandfathered' in their existing condition to the extent feasible.		projects may require attention currently to avoid deterioration, potential downtime and consequently higher costs if
Priority Four: Seismic and Natural Hazard Remediation 7 earthquake. Projects also include those that mitigate significant flood hazards. From the Budget Instructions: Priority Five projects are alterations or replacement of facilities solely to implement new or higher standards to accommodate new functions, significantly improve existing functionality as well as replacement of building components that typically last more than 50 years (such as the building structure or foundations). These standards include system and aesthetic upgrades which represent sensible improvements to the existing condition. These projects improve the overall usability and reduce long-term maintenance requirements. Given the significant nature of these projects, the work typically addresses deficiencies that do not Priority Five: Modernization 8 conform to current codes, but are 'grandfathered' in their existing condition to the extent feasible.	Priority Three: Necessary - Not yet Critical	6 corrective action is deferred.
Priority Four: Seismic and Natural Hazard Remediation 7 earthquake. Projects also include those that mitigate significant flood hazards. From the Budget Instructions: Priority Five projects are alterations or replacement of facilities solely to implement new or higher standards to accommodate new functions, significantly improve existing functionality as well as replacement of building components that typically last more than 50 years (such as the building structure or foundations). These standards include system and aesthetic upgrades which represent sensible improvements to the existing condition. These projects improve the overall usability and reduce long-term maintenance requirements. Given the significant nature of these projects, the work typically addresses deficiencies that do not conform to current codes, but are 'grandfathered' in their existing condition to the extent feasible.		From the Budget Instructions: Priority Four projects improve seismic performance of buildings constructed prior to
From the Budget Instructions: Priority Five projects are alterations or replacement of facilities solely to implement new or higher standards to accommodate new functions, significantly improve existing functionality as well as replacement of building components that typically last more than 50 years (such as the building structure or foundations). These standards include system and aesthetic upgrades which represent sensible improvements to the existing condition. These projects improve the overall usability and reduce long-term maintenance requirements. Given the significant nature of these projects, the work typically addresses deficiencies that do not conform to current codes, but are 'grandfathered' in their existing condition to the extent feasible.		1995 building code changes to protect occupants, minimize building damage and speed recovery after a major
From the Budget Instructions: Priority Five projects are alterations or replacement of facilities solely to implement new or higher standards to accommodate new functions, significantly improve existing functionality as well as replacement of building components that typically last more than 50 years (such as the building structure or foundations). These standards include system and aesthetic upgrades which represent sensible improvements to the existing condition. These projects improve the overall usability and reduce long-term maintenance requirements. Given the significant nature of these projects, the work typically addresses deficiencies that do not conform to current codes, but are 'grandfathered' in their existing condition to the extent feasible.		
new or higher standards to accommodate new functions, significantly improve existing functionality as well as replacement of building components that typically last more than 50 years (such as the building structure or foundations). These standards include system and aesthetic upgrades which represent sensible improvements to the existing condition. These projects improve the overall usability and reduce long-term maintenance requirements. Given the significant nature of these projects, the work typically addresses deficiencies that do not conform to current codes, but are 'grandfathered' in their existing condition to the extent feasible.	Priority Four: Seismic and Natural Hazard Remediation	7 earthquake. Projects also include those that mitigate significant flood hazards.
replacement of building components that typically last more than 50 years (such as the building structure or foundations). These standards include system and aesthetic upgrades which represent sensible improvements to the existing condition. These projects improve the overall usability and reduce long-term maintenance requirements. Given the significant nature of these projects, the work typically addresses deficiencies that do not conform to current codes, but are 'grandfathered' in their existing condition to the extent feasible.		From the Budget Instructions: Priority Five projects are alterations or replacement of facilities solely to implement
foundations). These standards include system and aesthetic upgrades which represent sensible improvements to the existing condition. These projects improve the overall usability and reduce long-term maintenance requirements. Given the significant nature of these projects, the work typically addresses deficiencies that do not conform to current codes, but are 'grandfathered' in their existing condition to the extent feasible.		
the existing condition. These projects improve the overall usability and reduce long-term maintenance requirements. Given the significant nature of these projects, the work typically addresses deficiencies that do not conform to current codes, but are 'grandfathered' in their existing condition to the extent feasible.		
requirements. Given the significant nature of these projects, the work typically addresses deficiencies that do not conform to current codes, but are 'grandfathered' in their existing condition to the extent feasible.		foundations). These standards include system and aesthetic upgrades which represent sensible improvements to
Priority Five: Modernization 8 conform to current codes, but are 'grandfathered' in their existing condition to the extent feasible.		the existing condition. These projects improve the overall usability and reduce long-term maintenance
		requirements. Given the significant nature of these projects, the work typically addresses deficiencies that do not
Facility Condition Index 9 A calculated measure of facility condition relative to its current replacement value (expressed as a percentage)	Priority Five: Modernization	8 conform to current codes, but are 'grandfathered' in their existing condition to the extent feasible.
	Facility Condition Index	9 A calculated measure of facility condition relative to its current replacement value (expressed as a percentage)

Audit Reports

Statewide Audit of Selected Financial Accounts for the Year Ended June 30, 2015

The audit was conducted to determine that selected accounts were presented fairly in accordance with generally accepted accounting principals in relation to the statewide financial statements. This report was issued January 22, 2016.

Audit Results:

It was determined the department had significant deficiencies in internal control in the following: Transaction Entry and Review Procedures Need Improvement

The Audits Division Recommends:

Management revisit state accounting policies related to recording transactions and ensure the transaction review process includes examination of proper coding and effective dates.

Agency Response:

OPRD agrees with the recommendation and appreciates the audit team bringing to our attention an opportunity to strengthen our internal controls. Management will revisit the state accounting policies related to recording transactions and ensure the transaction review process includes examination of proper coding and effective dates. We will work to document review procedures and then ensure review processes are followed.

Statewide Audit of Selected Financial Accounts for the Year Ended June 30, 2014

The audit was conducted to determine that selected accounts were presented fairly in accordance with generally accepted accounting principals in relation to the statewide financial statements. This report was issued January 22, 2015.

Audit Results:

No deficiencies in internal control were identified that would be considered material weaknesses.

Statewide Audit of Selected Financial Accounts for the Year Ended June 30, 2013

The audit was conducted to determine that selected accounts were presented fairly in accordance with generally accepted accounting principals in relation to the statewide financial statements. This report was issued February 18, 2014.

Audit Results:

Evidence of Internal Controls could be strengthened.

The department uses the Outdoor Recreation Management Suite (ORMS) system to facilitate the reservation of its camping sites at numerous parks throughout the state. ORMS allows reservations to be made up to nine months in advance; full payment being required at the time the reservation is made. The department appropriately defers this revenue until the period in which the camping stay occurs.

A portion of deferred revenue is recognized each month using a customized report generated automatically by ORMS. At the time the report was developed, tests were completed to verify the reliability and integrity of the data. However, over time, system changes (i.e. additional parks) have been made and subsequent testing has not been performed. A number of other controls, cited by management, provide limited assurance that ORMS data is correct. Those controls include daily inventory of occupied campsites, management understanding of ORMS reports, and the knowledge, skills, and ability of department IT staff in relation to ORMS. These controls are not documented in a way that facilitates subsequent review, testing, or analysis for effectiveness; thus, raising the risk that ORMS data, which is relied on for financial reporting, could be inaccurate or unreliable.

The Audits Division Recommends:

Management ensure adequate documentation is retained to enable subsequent review and testing of control effectiveness. For example, the daily inventory of occupied campsites could be retained and used to verify that ORMS accurately reflects the number of nights campsites are occupied and the amount of revenue to recognize.

Agency Response:

OPRD agrees with the recommendation and appreciates the audit team bringing to our attention an opportunity to strengthen our internal controls. We are planning on working with our staff to document data validation processes and reasonableness tests on the Outdoor Recreation Management System (ORMS).

Agreed Upon Procedures for Reviewing Specified Asset Transfers to the State Fair Council

An Independent Auditor's Report on Applying Agreed Upon Procedures for Reviewing Specified Asset Transfers to the State Fair Council.

The auditors performed procedures to assist the agency in connection with the Oregon State Fair transition of financial assets to the State Fair Council. Department management is responsible for ensuring State Fair assets are reasonably conducted in accordance with attestation standards established by the American Institute of Certified Public Accountants and generally accepted government auditing standards.

The auditors reviewed the department's methodology for the following:

Determining the value of State Fair fixed assets at January 1, 2015, and the subsequent transfer to the council.

The auditors found the department's methodology and subsequent transfers of fixed assets to the council appeared reasonable with the exception of the department expensing a full year of depreciation.

Determine the value of State Fair cash balances at March 1, 2015, and the subsequent transfer to the council.

The auditors found the department's methodology and subsequent transfer of the State Fair cash balances appeared reasonable.

Determine the value of accounts receivable assigned to the State Fair Council as of March 1, 2015, and the subsequent transfer to the council.

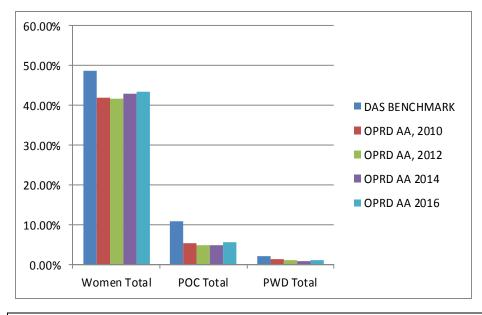
The auditors found the department's methodology and subsequent transfer of the identified accounts receivable appeared reasonable.

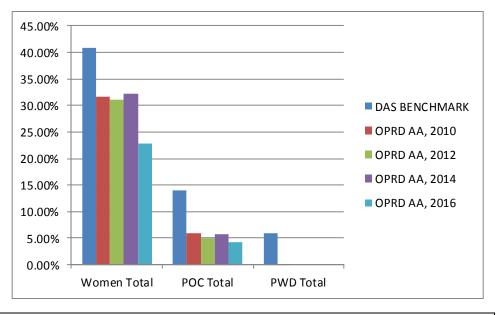
AFFIRMATIVE ACTION REPORT

Below are comparison charts of the OPRD Affirmative Action percentages based upon the 06/30/16 report distributed by DAS. Chart 1 summarizes the hiring percentage based upon OPRD as a whole with the benchmark established by DAS indicated by the line. Chart 2 reflects hiring percentages of OPRD Management only with the benchmark established by DAS indicated by the line.

EEO CATEGORY	WOMEN	POC*	PWD**
TOTAL AGENCY %	TOTAL	TOTAL	TOTAL
DAS BENCHMARK	48.64%	11.00%	2.23%
OPRD AA, 2010	41.95%	5.36%	1.39%
OPRD AA, 2012	41.76%	4.91%	1.22%
OPRD AA 2014	42.96%	4.93%	0.98%
OPRD AA 2016	43.34%	5.74%	1.04%

EEO CATEGORY TOTAL MGMT %	WOMEN MGMT	POC* MGMT	PWD** MGMT
DAS BENCHMARK	40.86%	13.97%	5.86%
OPRD AA, 2010	31.70%	5.98%	0.08%
OPRD AA, 2012	31.00%	5.00%	0%
OPRD AA, 2014	32.18%	5.75%	0%
OPRD AA, 2016	22.85%	4.28%	0%





*POC_Persons of Color **PWD_Persons with Disabilities EEO_Equal Employment Opportunity AA_Affirmative Action

Action plan for 2017 - 2019

- Provide regular on-going training and education opportunities to managers and employees agency-wide.
- Reinforce management responsibility to OPRD's goal of promoting a diverse workforce.
- Market OPRD as an employer of choice one who is committed to a diverse work environment and employee retention.

OPRD's on-going plan

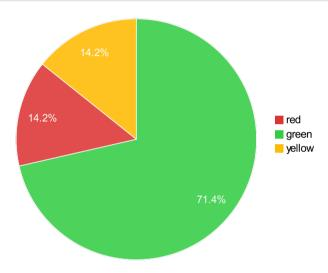
- Foster principles of the employer of choice through diversity education and enhanced equal employment opportunities. Proactively lead on issues of equality and diversity and on the promotion of EEO/AA. This includes:
 - Ensure that all executive and management service employees have appropriate affirmative action and diversity responsibilities included in their position descriptions and annual performance evaluations;
 - Communicate and display the Affirmative Action Policy;
 - Distribute Human Resources updates including diversity topics.
- Create an environment of increased cultural awareness including internal and external training opportunities and outreach. This
 includes:
 - Active participation in the Department of Human Services (DHS) and Oregon Department of Transportation (ODOT) in the Annual Diversity Conference;
 - Make certain that all employees are aware and encouraged to participate in diversity training and activities.
 - Seek out new Diversity opportunities to engage and attract youth, people of color, people with disabilities and women to work for Parks.
 - Continue the Director's Inclusion Initiative work started in 2015 focused on fostering and growing awareness of inclusion and diversity internally and externally.

- Address recruitment and retention issues through outreach to local community groups and resources. This includes:
 - Increase career fair participation, utilization of web sites, community agencies, community leaders and schools to improve minority outreach to youth, people of color, people with disabilities and women;
 - Further develop college and high school internship program to bring young people into the Park system to experience the
 potential career opportunities, improving outreach efforts, and bridge the gap expected due to future retirements.

Parks and Recreation Department

Annual Performance Progress Report
Reporting Year 2017
Published: 9/28/2017 11:04:03 AM

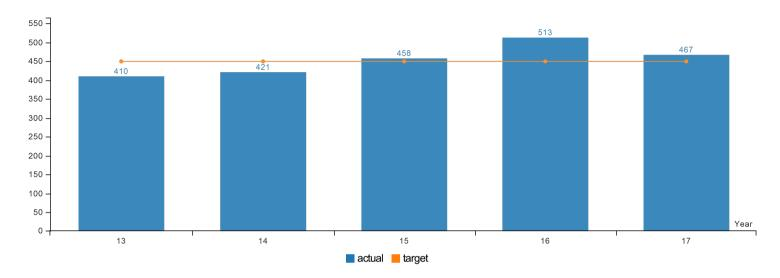
KPM#	Approved Key Performance Measures (KPMs)
1	PARK VISITATION - Visitors per acre of Oregon Parks and Recreation Department property.
2	HERITAGE PROGRAMBENETITS - Number of properties, sites, or districts that benefit from an OPRD-managed heritage program
3	Grant Programs - Percent of Oregon communities that benefit from an OPRD-managed grant program
4	PROPERTY ACQUISITION - Recreation lands index: Park lands and waters acquired by OPRD as a percentage of total goal. (Linked to Oregon Benchmark #91)
5	FACILITIES BACKLOG - Percent reduction in facilities backlog since 1999.
6	CUSTOMER SATISFACTION - Percent of customers rating their satisfaction with the agency's customer service as "good" or "excellent": overall customer service, timeliness, accuracy, helpfulness, expertise and availability of information.
7	COMMISSION BEST PRACTICES - Percent of total best practices met by the State Parks and Recreation Commission.



Performance Summary	Green	Yellow	Red
	= Target to -5%	= Target -5% to -15%	= Target > -15%
Summary Stats:	71.43%	14.29%	14.29%

Data Collection Period: Jul 01 - Jun 30

^{*} Upward Trend = negative result



Report Year	2013	2014	2015	2016	2017
Visitors Per Acre of Oregon Parks and Recreation	Department Property				
Actual	410	421	458	513	467
Target	450	450	450	450	450

How Are We Doing

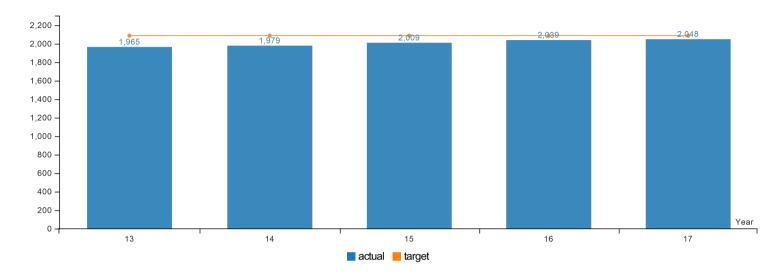
FY 2017 results are 467 visitors per acre which is a 9.0% decrease from 513 visitors per acre in FY 2016, and is above the target of 450 per acre. The main contributing factor to this decrease is increased proprety acquisition (denominator) along with a slight decrease in visitation (numerator). The Department has continued to increase park acreage in order to best serve an increasing population while maintaining a quality visitor experience. The total visitation in FY 2017 was 52.8 million, a 6% decrease from FY 2016.

Factors Affecting Results

Factors affecting the numerator (visitor attendance) include weather, economic conditions, perceived attractiveness of the recreational offering, and park closures (e.g., due to construction, etc.).

Factors affecting the denominator (acreage) include availability of land for acquisition (e.g., willing sellers) and availability of funds for purchase.

^{*} Upward Trend = positive result



Report Year	2013	2014	2015	2016	2017	
Number of Properties, Sites, or Districts That Ben	Number of Properties, Sites, or Districts That Benefit From an OPRD-Managed Heritage Program					
Actual	1,965	1,979	2,009	2,039	2,048	
Target	2,087	2,087	2,087	2,087	2,087	

Oregon continues to perform well when compared against neighboring western states, listing more properties in the National Register than either Idaho or Nevada, and a comparable number of properties to Washington, a more populous state. Priorities for the Division continue to be the identification and designation of historic resources, with a focus on ensuring geographic and cultural diversity.

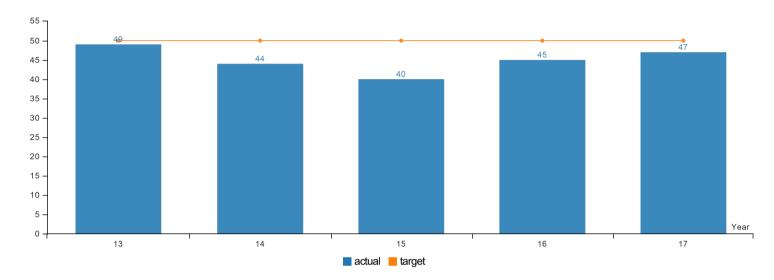
Factors Affecting Results

The overall numbers of new designations is relatively steady in comparative states for the last year, with the notable exception of Idaho, which listed a single property in 2016 and 7 in 2017. In Oregon, fewer nominations have been proposed by federal and local agencies over the last two years, which is typically a major driver for the program. Due to a vacant staff position in the National Register program, it is expected that the total number of nominations will not significantly increase in 2018.

The Heritage Division will fill the currently vacant staff position by the end of 2017, and expects to grow the total number of nominations completed by the office beginning in early 2018. Many of these projects will not be completed until after July 2018. The office will focus efforts on reaching out to local government and federal agency partners to encourage new nomination efforts. In addition, new initiatives are aimed at increasing the relevance of our programs to non-traditional customers and underrepresented populations through targeted outreach.

KPM #3	Grant Programs - Percent of Oregon communities that benefit from an OPRD-managed grant program.
	Data Collection Period: Jul 01 - Jun 30

^{*} Upward Trend = positive result



Report Year	2013	2014	2015	2016	2017
Percent of Oregon communities that benefit from an OPRD-managed grant program					
Actual	49%	44%	40%	45%	47%
Target	50%	50%	50%	50%	50%

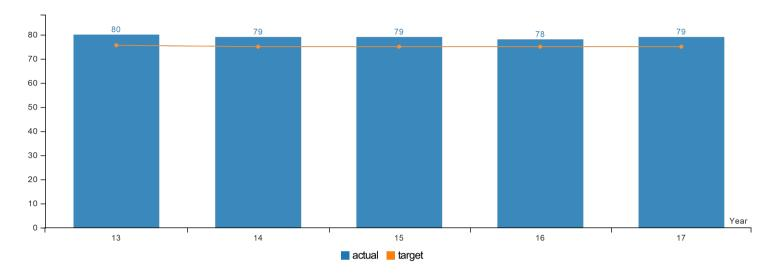
FY 2017 results include an unduplicated count of the number of communities that were awarded Department grants for FY 2016 and FY 2017. Results show that 47% of Oregon communities (130 of 277) have benefited from an OPRD-managed grant program over this time period. This year's percentage is higher than the 45% reported last year.

Grant projects typically take more than one fiscal year to complete, especially under grant programs that have only one round of grant awards per biennium. Therefore the "benefit" to grantee communities is not just a single year. Counting two fiscal years of grants - the most recently completed year and the previous year - provides a more accurate measurement of the extent to which the Department's grant programs reach communities throughout the state. It also provides more consistent data from year to year by moderating the "peaks"; of grant awards in the first year of a biennium and the "valleys" of second-year awards.

Factors Affecting Results

Availability of grant funding, grant program requirements for local match and other local commitments, maximum allowable grant award amounts, number of grant applicants and geographic distribution of grant applicants are the factors that affect results.

^{*} Upward Trend = positive result



Report Year	2013	2014	2015	2016	2017
Park Lands and Waters Acquired by OPRD as a Percentage of Total Goal					
Actual	80%	79%	79%	78%	79%
Target	75.60%	75%	75%	75%	75%

Targets for this measure indicate the desire of moving towards a total goal of approximately 35 acres per 1,000 population. The data are measured and reported by Fiscal Year. The information assists the Department in making decisions about future expansion of the system as park areas reach capacity, and keeping the balance between recreation opportunities and natural resource protection.

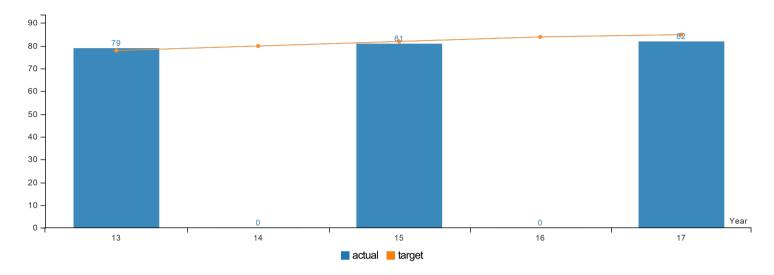
FY 2017 results indicate that the agency was at 79% of the total goal, and above the target of 75%. Results increased slightly from last year since park acreage was acquired faster than the rate that Oregon's population increased.

Factors Affecting Results

Oregon's population has been increasing at a higher rate than many states, thus impacting the denominator in calculating results. Acquisition is affected by the availability of land meeting agency criteria, the availability of adequate funds for purchase, and real estate prices.

KPM #5	FACILITIES BACKLOG - Percent reduction in facilities backlog since 1999.
	Data Collection Period: Jul 01 - Jun 30

^{*} Upward Trend = positive result



Report Year	2013	2014	2015	2016	2017
Percent Reduction in Facilities Backlog					
Actual	79%	No Data	81%	No Data	82%
Target	78%	80%	82%	84%	85%

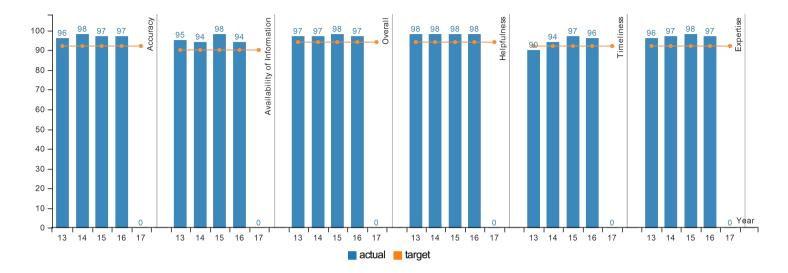
While data is tracked continuously, it is reported biennially, with FY 2017 being the most recent reporting period. FY 2017 data shows that progress continues to be made in reducing the maintenance backlog. Efforts are continuing to re-assess additional maintenance backlog and deferred maintenance that has accrued since 1999.

Factors Affecting Results

The Park Construction Priorities are funded each biennium from the Parks and Natural Resources Fund. Investments are made in two areas: 1) major maintenance to reduce backlogged repairs and deferred maintenance, including improvements in efficiency and sustainability; and 2) enhancements to meet future needs. The backlog reduction could be impacted by decisions to increase or decrease the focus of resources on the enhancement projects. The Department continues an emphasis on buying down of the original backlog. Emergent maintenance issues arise that compete for funding.

KPM #6 CUSTOMER SATISFACTION - Percent of customers rating their satisfaction with the agency's customer service as "good" or "excellent": overall customer service, timeliness, accuracy, helpfulness, expertise and availability of information.

Data Collection Period: Jul 01 - Jun 30



Report Year	2013	2014	2015	2016	2017
Accuracy					
Actual	96%	98%	97%	97%	No Data
Target	92%	92%	92%	92%	92%
Availability of Information					
Actual	95%	94%	98%	94%	No Data
Target	90%	90%	90%	90%	90%
Overall					
Actual	97%	97%	98%	97%	No Data
Target	94%	94%	94%	94%	94%
Helpfulness					
Actual	98%	98%	98%	98%	No Data
Target	94%	94%	94%	94%	94%
Timeliness					
Actual	90%	94%	97%	96%	No Data
Target	92%	92%	92%	92%	92%
Expertise					
Actual	96%	97%	98%	97%	No Data
Target	92%	92%	92%	92%	92%

OPRD is in the process of switching data sources from an automated phone survey to an web-based survey, and were unexpectedly unable to retrieve data from the obsolete system before it was deactivated. There will be a gap in the data until the new system starts producing results in March 2018.

Survey results have not varied by more than 3-4% since OPRD started gathering data. Therefore, FY 2016 data is likely representative of FY 2017 data.

FY 2016 Survey Results

Timeliness 96%

Accuracy 97%

Helpfulness 98%

Knowledge 97%

Availability 94%

Overall 97%

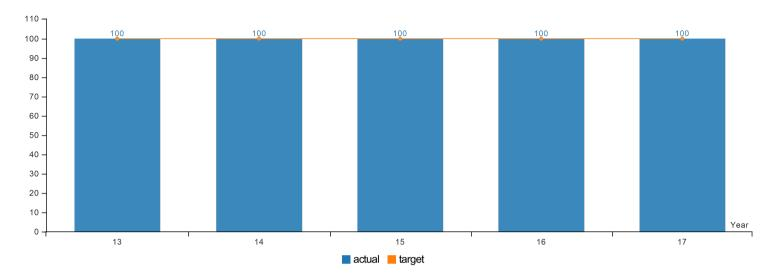
Factors Affecting Results

Satisfaction dips when parks are crowded, even if the quality of service remains high.

KPM #7	COMMISSION BEST PRACTICES - Percent of total best practices met by the State Parks and Recreation Commission.

Data Collection Period: Jul 01 - Jun 30

^{*} Upward Trend = positive result



Report Year	2013	2014	2015	2016	2017
Percent of Commission Best Practices Met					
Actual	100%	100%	100%	100%	100%
Target	100%	100%	100%	100%	100%

How Are We Doing

This measure is required of all agencies by the Department of Administrative Services. A list of 15 mandated best practices include business processes, oversight duties, budgeting and financial planning, and training.

Annual self-evaluation by members of the Oregon State Parks and Recreation Commission where commissioners independently evaluate group performance, then collectively discuss their findings to produce a consensus report. The process for self-evaluation and discussion will be improved over time.

The first data was available in November, 2007. The most recent data applies to FY 2017.

Factors Affecting Results

Many measures are subjective, and require experienced Commissioners to develop reasoned answers. Newly-appointed Commissioners can affect the results.

Agency Management Report

KPMs for Reporting Year 2017

Published: 9/28/2017 8:26:38 AM

Parks and Recreation Department

Performance Summary	Green	Yellow	Red
	= Target to -5%	= Target -5% to -15%	= Target > -15%
Summary Stats:	71.43%	14.29%	14.29%

Detailed Report:

KPM	Metrics	Actual	Target	Status	Management Comments
PARK VISITATION - Visitors per acre of Oregon Parks and Recreation Department property.		467	450	Green	
2. HERITAGE PROGRAM BENEFITS - Number of properties, sites, or districts that benefit from an OPPD-managed heritage program	t	2,048	2,087	Green	
Grant Programs - Percent of Oregon communities that benefit from an OPRD-managed grant program		47%	50%	Yellow	
4. PROPERTY ACQUISITION - Recreation lands index: Park lands and waters acquired by OPRD as a percentage of total goal. (Linked to Oregon Benchmark #91)		79%	75%	Green	
5. FACILITIES BACKLOG - Percent reduction in facilities backlog since 1999.		82%	85%	Green	
6. CUSTOMER SATISFACTION - Percent of customers rating their satisfaction with the agency's customer service as "good" or "excellent": overall customer service, timeliness, accuracy, helpfulness, expertise and availability of information.	Accuracy	No Data	92%	Red	
	Availability of Information	No Data	90%	Red	
	Overall	No Data	94%	Red	
	Helpfulness	No Data	94%	Red	
	Timeliness	No Data	92%	Red	
	Expertise	No Data	92%	Red	
7. COMMSSION BEST PRACTICES - Percent of total best practices met by the State Parks and Recreation Commission.		100%	100%	Green	

This report provides high-level performance information which may not be sufficient to fully explain the complexities associated with some of the reported measurement results. Hease reference the agency's most recent Annual Performance Progress Report to better understand a measure's intent, performance history, factors impacting performance and data gather and calculation methodology.