

2016-17 Cohort Graduation and NCES Dropout Rates

Tuesday, January 23, 2018

Webinar Presenters

Presented By:

• Jon Wiens, Director of Accountability and Reporting Tricia Yates, Director of Communications

The data and information you view today is embargoed. Embargoed data should not be shared publicly prior to 8:00 AM on January 25, but may be shared with school and district staff as needed.



Definitions

- **Adjusted Cohort**: The number of students who started high school in a given school year, plus:
 - Students who transferred in from homeschooling, private schools, or outside of Oregon, but who were determined to have started high school in the same year

and minus:

- Students who have a documented transfer out of Oregon public schools
- Students who emigrated to another country
- Students who are deceased



Definitions

- **Graduates**: Students who earned a regular or modified high school diploma
- **Completers**: Includes graduates plus students who earned a GED, Extended Diploma, or Adult High School diploma



Four-year Cohort Graduation Rate

• The number of students who earned a regular or modified high school diploma within four years of their first enrollment in high school


Students in the adjusted cohort who earned a regular or modified diploma by August 31, 2017

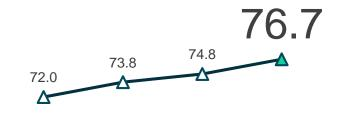
Students in the adjusted cohort who started high school in the 2013 – 14 school year



Four-year Cohort Graduation All Students

100



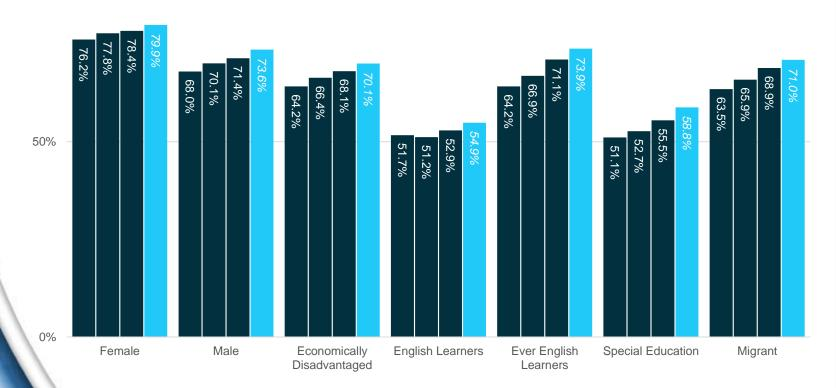


50 2008-09 2009-10 2010-11 2011-12 2012-13 2013-14 2014-15 2015-16 2016-17



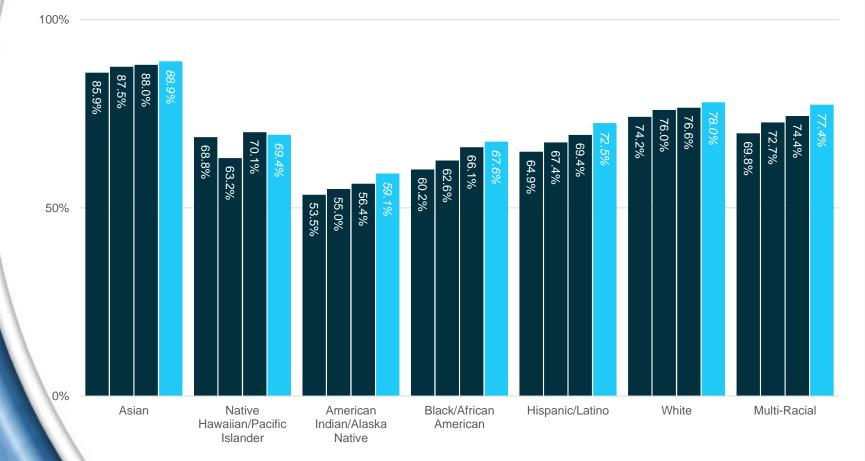
Four-year Cohort Graduation Student Groups

100%





Four-year Cohort Graduation Race/Ethnicity Groups



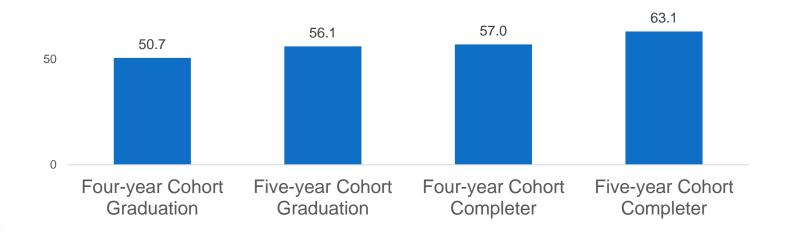


Changes for 2016-17

New Student Group: Homeless Students

(state and county level rates only)

100





Other Rates

Five-year Cohort Completer Rate

Students who earned a:

- GED
- Adult High School Diploma
- Extended Diploma
- Oregon Diploma, or
- Modified Diploma

within 5 years of entering high school.

Note: Most of the students in this year's five-year rates were part of *last year*'s four-year rates.



Five-year Cohort Completer Rates All Students

100



50 —

2009-10

2010-11

2011-12

2012-13

2013-14

2014-15

2015-16

2016-17



Other Rates

NCES Dropout Rate

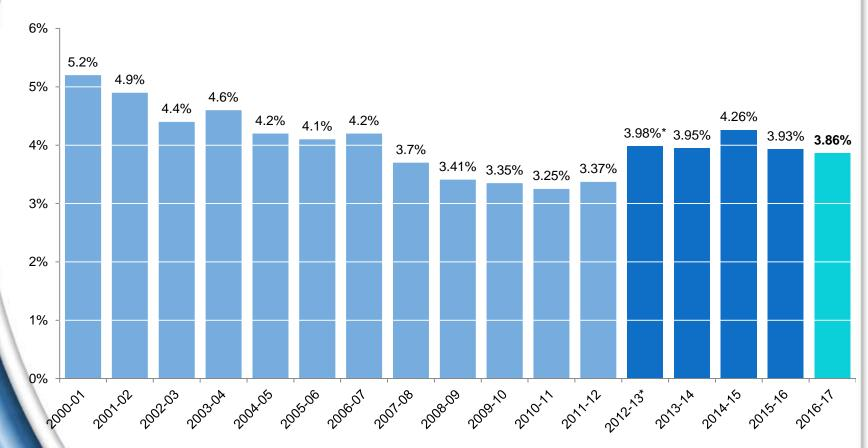
The number of students who:

- Dropped out during the 2016-17 school year, or completed the 2015-16 school year and did not return as expected; and
- Did not re-enroll by the beginning of October, 2017, or earn a credential.

Divided by the total enrollment on October 3, 2016.



NCES Dropout Rate All Students



*Methodology changed



Dropouts vs. Non-completers

The dropout rate includes all dropouts in a given year, irrespective of how long they have been enrolled in high school and whether they have dropped out previously.

The non-completer count includes students in the adjusted cohort who did not earn a credential or continue their enrollment, including students who left for medical reasons or earned vocational certificates.

There is some overlap between the groups, but they are not comparable. Oregon does not have a cohort dropout rate.



Questions?

The data and information you view today is embargoed. Embargoed data should not be shared publicly prior to 8:00 AM on January 25, but may be shared with school and district staff as needed.



ODE Contacts

Graduation Data Questions:

- Jon Wiens
- Jon.Wiens@state.or.us

Communications:

- Tricia Yates
- Tricia.Yates@state.or.us

